A

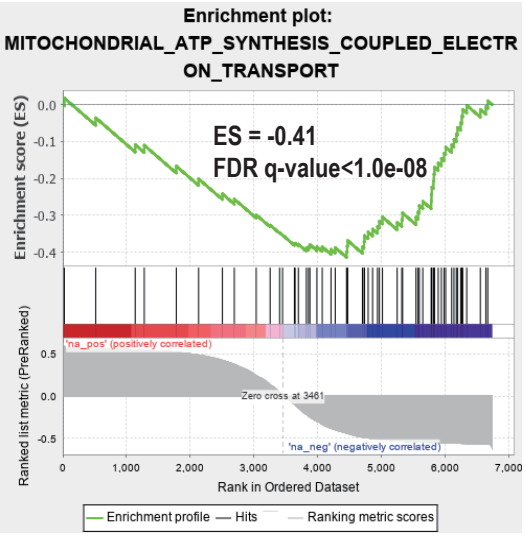
Enrichment plot:
MITOCHONDRIAL_ATP_SYNTHESIS_COUPLED_ELECTRON_TRANSPORT
ES = -0.41
FDR q-value<1.0e-08
Enrichment score (ES)
Ranked list metric (PreRanked)
'na_pos' (positively correlated)
Zero cross at 3461
'na_neg' (negatively correlated)
Rank in Ordered Dataset
Enrichment profile
Hits
Ranking metric scores

B

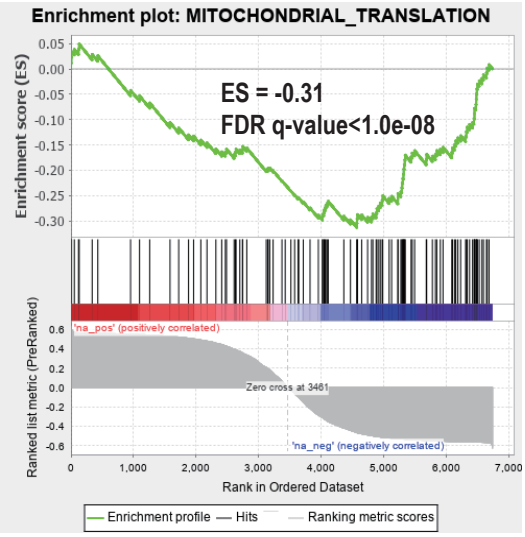
Enrichment plot: MITOCHONDRIAL_TRANSLATION
ES = -0.31
FDR q-value<1.0e-08
Enrichment score (ES)
Ranked list metric (PreRanked)
'na_pos' (positively correlated)
Zero cross at 3461
'na_neg' (negatively correlated)
Rank in Ordered Dataset
Enrichment profile
Hits
Ranking metric scores

C

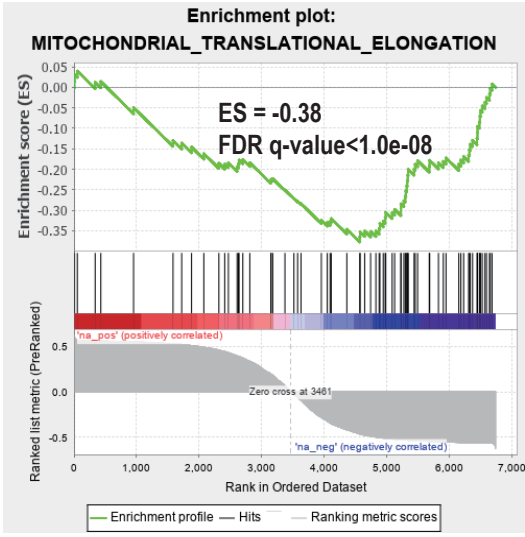
Enrichment plot:
MITOCHONDRIAL_TRANSLATIONAL_ELONGATION
ES = -0.38
FDR q-value<1.0e-08
Enrichment score (ES)
Ranked list metric (PreRanked)
'na_pos' (positively correlated)
Zero cross at 3461
'na_neg' (negatively correlated)
Rank in Ordered Dataset
Enrichment profile
Hits
Ranking metric scores

D

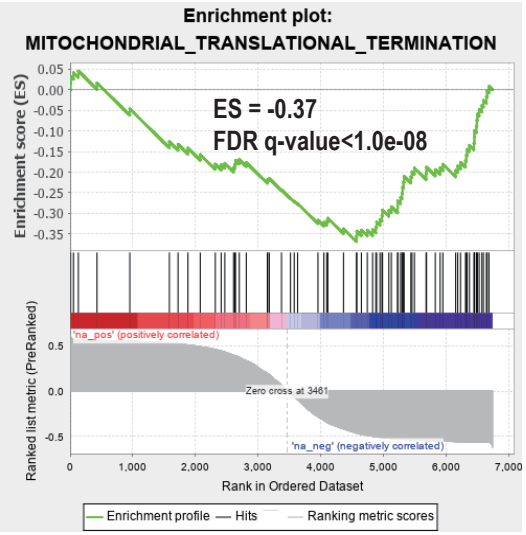
Enrichment plot:
MITOCHONDRIAL_TRANSLATIONAL_TERMINATION
ES = -0.37
FDR q-value<1.0e-08
Enrichment score (ES)
Ranked list metric (PreRanked)
'na_pos' (positively correlated)
Zero cross at 3461
'na_neg' (negatively correlated)
Rank in Ordered Dataset
Enrichment profile
Hits
Ranking metric scores

E

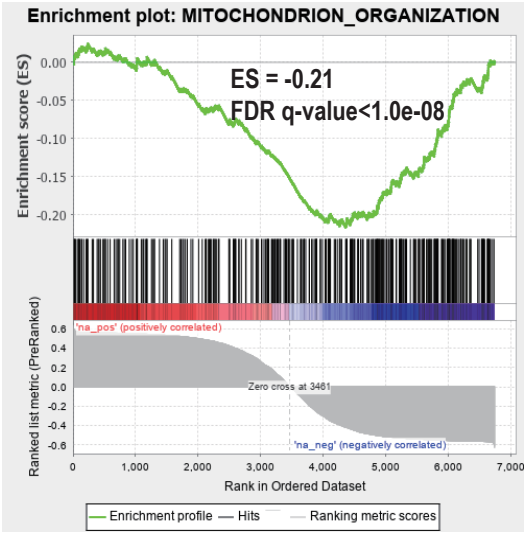
Enrichment plot: MITOCHONDRION_ORGANIZATION
ES = -0.21
FDR q-value<1.0e-08
Enrichment score (ES)
Ranked list metric (PreRanked)
'na_pos' (positively correlated)
Zero cross at 3461
'na_neg' (negatively correlated)
Rank in Ordered Dataset
Enrichment profile
Hits
Ranking metric scores