

Review Article Understanding the Terrestrial Carbon Cycle: An Ecohydrological Perspective

Ajit Govind and Jyothi Kumari

Unité d'Ecologie Fonctionnelle et Physique de la Environnement (EPHYSE, UR 1263), L'Institut National de la Recherche Agronomique (INRA), Centre INRA Bordeaux, Aquitaine, 71 Avenue Edouard Bourlaux, 33140 Villenave d'Ornon, France

Correspondence should be addressed to Ajit Govind; ajit.govind@bordeaux.inra.fr

Received 23 July 2013; Revised 9 November 2013; Accepted 18 December 2013; Published 4 March 2014

Academic Editor: Ram C. Sihag

Copyright © 2014 A. Govind and J. Kumari. This is an open access article distributed under the Creative Commons Attribution License, which permits unrestricted use, distribution, and reproduction in any medium, provided the original work is properly cited.

The terrestrial carbon (C) cycle has a great role in influencing the climate with complex interactions that are spatially and temporally variable and scale-related. Hence, it is essential that we fully understand the scale-specific complexities of the terrestrial C-cycle towards (1) strategic design of monitoring and experimental initiatives and (2) also developing conceptualizations for modeling purposes. These complexities arise due to the nonlinear interactions of various components that govern the fluxes of mass and energy across the soil-plant-atmospheric continuum. Considering the critical role played by hydrological processes in governing the biogeochemical and plant physiological processes, a coupled representation of these three components (collectively referred to as ecohydrological approach) is critical to explain the complexity in the terrestrial C-cycling processes. In this regard, we synthesize the research works conducted in this broad area and bring them to a common platform with an ecohydrological spirit. This could aid in the development of novel concepts of nonlinear ecohydrological interactions and thereby help reduce the current uncertainties in the terrestrial C-cycling process. The usefulness of spatially explicit and processes is also discussed.

1. Introduction

The greenhouse effect of the Earth's atmosphere due to the radiative forcing of gas molecules contained in it was first reported by Joseph Fourier in France as early as in the 18th century [1, 2]. However, it was only in the works of Tyndall [3] followed by Arrhenius [4] that the first quantification on the influence of increasing atmospheric carbon dioxide (CO_2) on increasing the Earth's surface temperature was made. Since the industrial revolution, the mean global CO_2 concentration has risen from about 280 ppm to over 379 ppm [5, 6]. This rapid rise in atmospheric carbon dioxide concentrations occurred due to the imbalances between the rates at which anthropogenic and natural sources emit CO_2 and the rate at which the global C sinks remove CO_2 from the atmosphere [7].

The first-order effect of increased atmospheric CO₂ is the increase in surface temperature of the Earth which subsequently leads to climate change (e.g., [8, 9]). However, climate change will further enhance CO₂ emissions due the presence of several feedback mechanisms operating among various biogeochemical cycles thus leading to further intensification of climate change [10]. Potential consequences of elevated CO₂ concentrations include increasing air and ocean temperatures, melting of polar ice-caps, and rising of sea levels [11] and plant composition and ecophysiological changes [12]. Some other effects include decrease in areas of the surface of the Earth that are covered with snow and decrease in spatial extent of permafrost [13]. The globe overall acts as a net C sink. Of this, the oceanic C sink is larger than the terrestrial C sink because of both the two mechanisms (solubility pump and biological pump) that sequester atmospheric C [14].

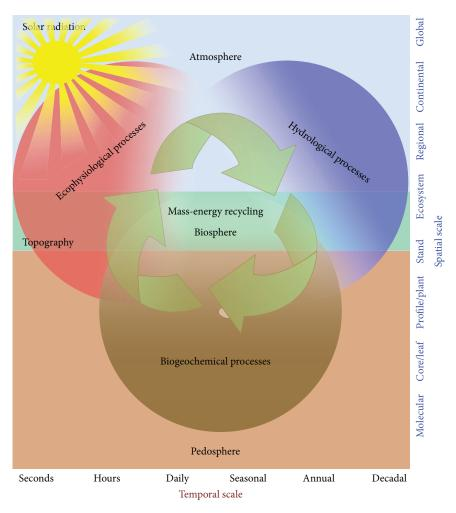


FIGURE 1: A conceptual sketch showing the close interaction between the ecophysiological, hydrological, and biogeochemical processes within the soil-plant-atmospheric continuum of mass and energy.

The terrestrial C sink, on the other hand, in spite of its smaller size and also being the habitat that supports humanity, shows some trends of saturation [15] and hence needs a greater understanding of the underlying dynamics.

Modeling studies have shown that the effects of global warming may change the status of the terrestrial biosphere from a Carbon (C-)sink to a C-source by the middle of this century due to the release of soil C stocks [16, 17]. On a long-term basis, the sizes of C-stocks present in a terrestrial ecosystem in its soil and vegetation depend on the disturbance history [18], atmospheric CO_2 concentration [19], nitrogen (N) deposition rate [20], stand age [21], soil texture [22], local hydrological regime [23], and climate [24, 25]. Terrestrial C-cycle is sensitive to climate change because of its direct and indirect connections to anthropogenic activities (due to factors such as deforestation, desertification, N-deposition, and land-use change) and also it is difficult to estimate the dynamics of the terrestrial C-cycle because of its heterogeneous nature and the complex nature of various

interactions that govern it. Hence, more attention needs to be given to this subject matter.

2. Complexity of the Terrestrial Carbon Cycle

Terrestrial ecosystems modify atmospheric C balance mainly at the biosphere-atmosphere-pedosphere (soil) interface through ecophysiological, hydrological, and biogeochemical processes (collectively referred to as ecohydrological processes). These three classes of processes have strong interactions and mass (C) and energy (e.g., latent heat) continuously gets exchanged among them as shown in Figure 1. The complexity with which these interactions occur vary substantially across the different scales in the spatial and temporal domains. For example, the ecohydrological complexity at a small spatial scale (e.g., forest stand) may not be the case while we deal with the ecohydrological complexity at the continental scale or the global scales. Similarly, the nature of ecohydrological complexity at the subdaily time step could be much different than annual or decadal time scales when processes such as phenology and ecological successions need to be considered. Thus, scale is an important issue to be defined before we try to explore the nature of the complexity.

In pristine ecosystems, in general, the C balance is mainly controlled by the two main C fluxes, namely, photosynthesis and respiration. In recent years, scientists have learnt that terrestrial ecosystems' vegetation, soil [28, 29], and animals [30, 31] play key roles in mediating the C-cycle. Vegetation being the primary producer, it is from the plants whose mass and energy get transformed to other living beings, within an ecosystem [32]. The process of photosynthesis fixes atmospheric C into the biosphere. Atmospheric C enters the biosphere through stomatal openings of the vegetation that are controlled by a variety of environmental factors [25, 33]. These factors include the solar irradiance, humidity of the boundary layer, ambient temperature, atmospheric CO₂ concentration, nutrient availability, soil water availability, and forest age [34, 35]. Changes in the atmospheric C concentration and the corresponding changes in the climate have altered the magnitudes of terrestrial C balance. For example, a climate-induced enhancement of vegetation growth has been explained by the increased atmospheric CO₂ concentration [36] and satellite-based earth observation (e.g., [37]). Studies indicate that increase in atmospheric CO₂ enhances photosynthesis [38] and hence increase assimilation of atmospheric C by the terrestrial vegetation [39–42].

The photosynthetic C gained by the vegetation is used to build up the sizes of biomass C-pool (BCPs) such as wood, foliage, and the root system. A part of C in the BCPs is used for its growth respiration and maintenance respiration, collectively referred to as autotrophic respiration (Ra). A part of C from the BCPs is (1) transferred to the soil (in pristine settings) or (2) exported (in conventional agroecosystems) as litter, based on the mortality of the different BCPs (see [43]). Less frequently, BCPs also get transferred partly between the atmosphere and soil and across the landscape because of different types of ecosystem disturbances such as forest fire, wind-throw, and pest and disease infestations [18]. The C that is transferred to soil as litter gets associated with the different soil C-pools (SCPs) that eventually it gets "sequestered" in the soil due to its long residence time, although a part of it gets released back to the atmosphere based on microbial respiration, that is, often referred to as heterotrophic respiration. There have been a growing number of studies that indicate that the terrestrial biosphere is a net C sink [15].

Ecosystem respiration is one of the main processes by which C is added to the atmosphere from the biosphere. There are studies that indicate that total ecosystem respiration is a major determinant of terrestrial C balances [44]. Total ecosystem respiration (TER) includes respiration by autotrophic (plants) and heterotrophic (animals) components of the ecosystem. However, often, from a measurement point of view, the TER is studied as the contribution from (1) aboveground plant parts (boles, branches, twigs, and leaves) and (2) soil component, which is the sum of the heterotrophic respiration and root respiration including respiration of micro- and macroorganisms. The temporal variability of

respiratory metabolism is influenced mostly by temperature and humidity conditions [45]. Although ecosystem respiration has received considerable attention in recent decades, much less is known about the relative contributions of its subcomponents [46], and our understanding of how they will respond to global warming is poor. Soil respiration (root + heterotrophic respiration) is a dominant component of C exchange in terrestrial ecosystems which accounts for more than half of the total ecosystem respiration [47]. This is because soils of terrestrial ecosystems contain more C than atmosphere and live biomass together [48]. Components of respiration can have different responses to temperature and soil water content [49, 50]; thus, the effects of these environmental controls need to be understood in order to fully comprehend the soil C cycling mechanism. The biosphere consists of substantial amount of animal-based biomass (especially multicellular eukaryotic organisms, including man). However, the respiratory fluxes from these biomasses are not taken into account in the current estimates of terrestrial C budget. Perhaps this limitation is rendered because of the difficulty in modeling the dynamics of the eukaryotic biomass, primarily due to the complexity involved in factors such as the complex trophic interactions, competition, mobility and migratory trends, and more resilience to climate change.

Methane emission is yet another form of C-flux between the biosphere and the atmosphere (e.g., [51]). This mode of Cflux occurs mostly in anoxic conditions such as water-logged areas [52–55], peat lands [56, 57], permafrost emissions (e.g., [58, 59]), rice cultivation [60–62], and large animals both wild and domesticated [63, 64].

Another form of C-flux in almost all terrestrial ecosystems is the import and export of dissolved organic carbon (DOC) [65]. DOC fluxes include C in the form of simple amino acids to large molecules that are transported through water flows. Since these fluxes are very small compared to the C fluxes due to photosynthesis and respiration, DOC fluxes are not generally considered for the global C-cycle [35]. Moreover, since DOC fluxes are small compared to the total C stocks in the ecosystem and DOC fluxes do not affect the fluxing of C between the biosphere and the atmosphere, DOC is often not considered in the annual net ecosystem productivity (NEP) calculations. However, on a long-term basis, DOC can be considered as an essential component of the net biome productivity, NBP [66]. Fluxes of volatile organic compounds have also been reported to be a source of biosphere-atmosphere C flux [67–69].

Different types of ecosystem disturbances remove C from a landscape. Ecosystem disturbances can be broadly classified into natural and human-induced disturbances. Some examples of natural disturbances include forest fires, storm-based vegetation removal, sudden pest infestation [70, 71], and invasive species [72] to name a few. Examples of human-induced disturbances include land cover change [73, 74], reforestation, and agricultural and grazing activities [75]. Emission of large amounts of C to the atmosphere from vegetation can occur during forest fires [76–78] or biomass burning [79, 80]. These C emissions are of very high magnitudes although their duration is short. Forest fires and biomass burning also affect the nutrient status of the soil which could have positive effects on the succeeding vegetation [81]. On the other hand, processes that are human-induced, but are not necessarily a direct disturbance to the ecosystem, include factors such as fossil fuel burning, industrial emissions such as calcination of limestone [82], fermentation processes [83–85], and deforestation. Because pristine vegetated ecosystems are spatially extensive at the global scale as opposed to human-influenced ecosystems (e.g., agroecosystems, urban landscapes), the C fluxes of pristine systems (GPP, Ra, and Rh) are generally considered to be more important (spatially) than other components of C fluxes.

Besides the above mentioned biophysical factors, several biogeochemical processes can also affect the terrestrial Ccycle. For example, nitrogen (N) availability to plants is an important factor that can affect photosynthesis. This is because N is a primary nutrient for plant growth [86, 87]. In the recent years, variations in plant N availability have also altered the trends in the terrestrial C-cycles. Variations in plant N availability occur mainly due to natural and anthropogenic N-deposition. Based on modeling studies, Townsend et al. [88], Asner et al. [89], and Holland et al. [90] have demonstrated that N-deposition is responsible for about 0.1-2.3 GtC yr⁻¹ fixed by terrestrial vegetation which is almost half of the magnitude of C flux due to fossil fuel emission. Similarly, phosphorous also has been identified as an important controller of plant growth in several forest and agricultural crops [91, 92]. Another factor that determines the nature of terrestrial C balance of an ecosystem is the age effects of the vegetation. Schimel [35] has demonstrated that forest regrowth can account for part of terrestrial C uptake as much as 0.5 ± 0.5 GtC yr⁻¹, especially in northern mid and high latitude. This is because younger vegetation actively grows and hence sequesters more atmospheric C as opposed to mature forest stands.

In spite of the various mechanisms of exchange of C between biosphere and the atmosphere, many studies demonstrate that the terrestrial ecosystem is a net C sink due to the presence of soil C-pools having much longer residence times [15, 18, 93, 94]. The strength of the terrestrial C sink was estimated to be $0.5-2.0 \,\text{GtCyr}^{-1}$ [35]. By sequestering atmospheric C, the terrestrial ecosystems help decrease the rate of accumulation of anthropogenic CO₂ in the atmosphere and its associated climate change [95]. Terrestrial C sinks may be responsible for taking up about one-third of all the carbon dioxide that is released into the atmosphere [15]. The terrestrial C sink, as inferred on the basis of our current understanding, may not be permanent [16, 96]. Over the last few years there have been several studies suggesting that the size of this terrestrial C sink is vulnerable to global warming [15].

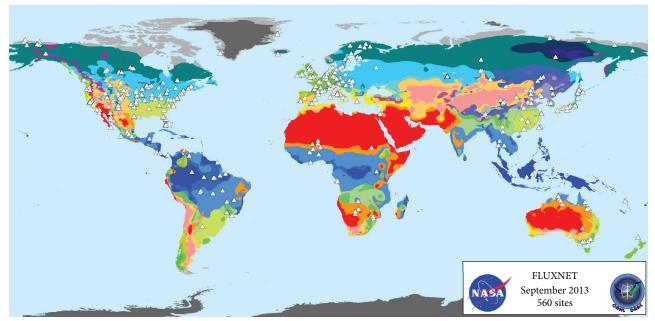
3. Monitoring Carbon Cycling in Terrestrial Ecosystems

Currently, several techniques exist for measuring the exchange of CO_2 from an ecosystem to the atmosphere at various spatial scales. The technique that is commonly used is the eddy covariance technique (EC), which directly

measures the fluxes of CO₂, water vapor, and energy from a land surface. It is based on the principle that the vertical flux of an entity in the turbulent surface layer is proportional to the covariance of the vertical velocity and its concentration [97]. Over the last few years, EC measurements have provided vital information about terrestrial C balances on a variety of ecosystems such as boreal forests [98]; boreal and arctic peatlands [99– 101]; tropical rainforest [102–104]; tropical savannah (e.g., [105]); tropical seasonal forest (e.g., [106, 107]); tundra (e.g., [108, 109]); tropical wetlands, mangrove, and tropical swamps [110]; temperate wetlands and peatlands [111–113]; temperate grasslands [114]; and even vegetated urban landscapes [79, 115, 116].

Since the early 1990s, there has been a large increase in the use of EC technique to monitor CO₂ exchange at the ecosystem level [117]. Ecosystems that have been subjected to natural and human-induced disturbances such as fire [98] and managed and regenerated stands [118] are also being studied using the EC technique. When an EC system is mounted on a tall structure, such as a scaffold tower, it is possible to estimate a spatially averaged flux for a "footprint" that extends 200–1000 m in radius, depending on the height of the tower and wind speed and direction [119, 120]. The EC measurements are done without disturbing the vegetation. The measurements made are continuous, longterm flux records. The EC technique measures the ecosystem response to short-term (subhourly) and long-term (seasonal and annual) variations. These important datasets provide a great deal of information on the processes controlling CO_2 and water vapor exchange, as well as ecosystem sensitivity to climate variability.

EC measurements also provide direct means of testing ecological models [86, 121, 122]. During the Boreal Ecosystem-Atmosphere Study (BOREAS) between 1994 and 1996, EC measurements of CO_2 and water vapor fluxes were made on towers in nine different boreal ecosystems [123], which provided invaluable data concerning the mechanism of C energy and water exchanges on boreal ecosystems. Consequently, scientists advocated that long-term EC flux measurements above terrestrial ecosystems could be undertaken on different ecosystems to better understand regional and global C and water budgets [124]. As a result, several EC flux networks in Europe (HAPEX-MOBILHY, Euroflux, CARBOEUROPE, and ICOS), United States (FIFE, Ameri-Flux, and NEON), Africa (HAPEX-Sahel and Carboafrica), Canada (BOREAS 1 and 2 and Fluxnet-canada/Canadian C Program), South America (LBA and Eucflux), China (ChinaFlux), Korea (Koflux), Japan (Asiaflux), Thailand (Thaiflux), Australia (Ozflux), and India (National C Program of India started in 2011) were initiated. These networks were created under different multi-PI, multisite mega projects funded at the national or regional levels or were initiated (see Figure 2), although many of the projects discontinued (e.g., FIFE, Fluxnet-Canada) and many of them merged with newer consortia (e.g., BOREAS sites merged with Fluxnet Canada, Euroflux sites with CARBOEUROPE). Many of the currently operational ones are associated under the aegis of the global consortia called FLUXNET (~560 sites). However, there are



Koppen-Geiger climate classification (2006)

Af-tropical/rainforest	Dsb-cold/dry summer/warm summer
Am-tropical/monsoon	Dsc-cold/dry summer/cold summer
Aw-tropical/savannah	Dsd-cold/dry summer/very cold_winter
BWh-arid/desert/hot	Dwa-cold/dry winter/hot summer
BWk-arid/desert/cold	Dwb-cold/dry winter/warm summer
BSh-arid/steppe/hot	Dwc-cold/dry winter/cold summer
BSk-arid/steppe/cold	Dwd-cold/dry winter/very cold winter
Temperate/dry summer/hot summer	Dfa-cold/without dry season/hot summer
Temperate/dry summer/warm summer	Dfb-cold/without dry season/warm summer
Temperate/dry summer/cold summer	Dfc-cold/without dry season/cold summer
Cwb-temperate/dry winter/warm summer	2
Cwc-temperate/dry winter/cold summer	Dfd-cold/without dry season/very cold winter
Cfa-temperate/without dry season/hot summer	ET-polar/tundra
	EF-polar/frost
Cfb-temperate/without dry season/warm summer	ET-polar/tundra
Cfc-temperate/without dry season/cold summer	EF-polar/frost
Dsa-cold/dry summer/hot summer	

FIGURE 2: A global distribution of the EC-towers measures the fluxes of carbon, water, and energy fluxes between the biosphere and the atmosphere prepared by the Oak Ridge National Laboratory Distributed Active Archive Center (ORNL DAAC) [26].

many EC sites around the world that operate independently without necessarily participating in the FLUXNET [125].

The network of EC flux towers around the world greatly assists in the better understanding of biosphere-atmosphere exchanges of carbon, water, and energy. However, it does not provide reliable evidence of the regional magnitude and location of C sinks because an EC tower does not operate over a large and sufficiently unbiased sample area to represent a land cover [126]. Furthermore, the method is limited to generally flat terrain with uniform vegetation [127]. In order to generalize the nature of mass and energy fluxes between the biosphere and atmosphere, use of techniques that operate at higher spatial scales are also warranted, in addition to the EC technique. These include the measurement of buildup of CO₂ concentrations above an ecosystem during temperature inversions [128]. At a much larger scale (~10⁶ km²), concentration measurements are made from tall

tower [129, 130] or balloons that reach the top of the boundary layer of the Earth. An example of a technique that infers flux at this intermediate scale is the Convective Boundary Layer (CBL) budgeting approach [131–133]. Aircraft based flux estimations can measure at scales larger than balloons [134, 135]. These measurements are very useful for validating large scale modeling efforts.

4. Need for Modeling of C-Cycle in Terrestrial Ecosystems

Thermodynamically, a terrestrial ecosystem is an open system. Therefore, biogeochemical cycles strongly interact with one another along with positive or negative feedback relationships [10, 136, 137]. Due to the complex nature of the system, simplified empirically based studies cannot provide a complete description of the nonlinearity that exists in various aspects of terrestrial ecosystem responses. Interactions between components at different spatiotemporal scales are quite variable and, therefore, create uncertainties in our understanding of their behaviors as the climate changes with time [138]. The only way to improve our understanding of the nonlinearities and associated feedback mechanisms that exist in biogeochemical processes is to use a systems approach that adequately considers the scales at which these processes operate [139]. The dynamics of Earth as a system is modeled using complex systems models that have enormous number of models and submodels. The issues that we are talking about in this paper are those small models that mathematically conceptualize various natural interactions.

Recently, various modeling studies show that the feedback mechanisms between various processes could accelerate climate change [16, 96, 140]. Although such projections have much uncertainty, through model intercomparison studies (e.g., the PILPS project [141-143]), much of the uncertainty associated with models may be clarified and this may further aid in policy making. Moreover, with a large wealth of data on fluxes of mass and energy between the biosphere and the atmosphere, meteorological data, remote sensing technology, and rapidly increasing computational capabilities, simulation models can be used both to better understand how ecosystems function and to reduce uncertainty. The picture that is evolving from long-term measurement records is that different combinations of environmental factors affect the interannual variability of exchange of C between the biosphere and the atmosphere and generalizations are hard to make in ecosystem processes. Therefore, we need modeling tools to explain variability in a cogent manner.

5. Hydrological Controls on Terrestrial C and N Dynamics

Hydrological and biogeochemical processes are closely linked because of the unique physicochemical properties of water as a chemical compound. The association between hydrological and biogeochemical cycles is multifaceted and is often difficult to comprehend when based only on empirical studies. It is, therefore, necessary to employ simulation models that take a systems approach to better understand the intricacies involved [144, 145]. There are several ecological processes that are highly sensitive to hydrological controls, both directly and indirectly. These include hydrologically controlled primary production [98, 146], ET (e.g., [147, 148]), nitrogen cycling (e.g., [149, 150]), DOC export [151], methane production [51], and carbon sequestration [152]. These processes occur with different levels of complexities at various spatial and temporal scales.

Hydrological controls on biogeochemical cycles and their implications for global climate change have recently gained recognition, especially among regional and global scale modelers [123, 140, 153]. This body of work demonstrates that climate change may be explained by alteration in hydrological controls that govern the exchange of C between the atmosphere and the biosphere, with vegetative controls as intermediate processes. Some studies also highlight that for high latitude ecosystems, it is possible that the melting of permafrost could intensify biogeochemical processes such as the decomposition of soil C [154–157] and the large amounts of methane emission [59]. This warrants serious attention to hydrological controls that affect biogeochemical processes, which could appreciably alter plant growth, nutrient and C dynamics, and physical growth conditions.

There are many studies that suggest that snow and the frozen water in the surface soils have the capacity to insulate the soil surface in high latitude ecosystems and this may significantly affect the C-cycling of these ecosystems by controlling winter soil respiration [45, 158, 159]. In arid and semiarid ecosystems, hydrological controls may be evident through conditions of water insufficiency. Dry conditions may directly or indirectly control biogeochemical cycles. Therefore, adequate representations of hydrological controls must be incorporated in models that predict biogeochemical processes.

6. Hydrological Controls on Photosynthesis and Respiration

Hydrological controls on photosynthesis are manifested through deficits or excesses of soil water [160-163]. Although there are many hypotheses regarding the physiological mechanism of the control of soil water on primary production, the most accepted school of thought is that of Schulze et al. [164] who hypothesized that abscisic acid (ABA), a phytohormone produced by stressed root tips when transported through xylem, triggers leaves to close stomata and reduce transpiration losses. During this process, the entry of CO₂ declines and photosynthesis decreases. Tardieu et al. [165] found that stomatal conductance (q_s) depends both on ABA and leaf water content and hence both factors are required to properly model this physiological control of stomatal conductance. Some models (e.g., [166]) attempted to simultaneously represent ABA and hydraulic signals from the roots to the stomata as proposed by Tardieu et al. [165]. But a quantitative description of the ABA is not yet developed for any of the models. To link soil water and stomatal conductance, various conceptualizations have been adopted by the modeling community.

There are two distinct approaches for modeling stomatal conductance, namely, (i) models based on empirical approaches and (ii) models based on the optimal hypothesis. The most popular empirical ones include the Ball-Berry [167, 168] and the Jarvis [33] approaches. The Ball-Berry types of models take the form

$$g_s = m \left[\frac{A_n \cdot h_s}{c_s} \right] + b, \tag{1}$$

where *m* and *b* are empirical constants, A_n is the photosynthetic rate, h_s is relative humidity at the leaf surface, and c_s is the CO₂ mole fraction at the leaf surface. Ball-Berry models adequately estimate C assimilation by simultaneously accounting for C assimilation and conductance response using a biochemical model of photosynthesis such as

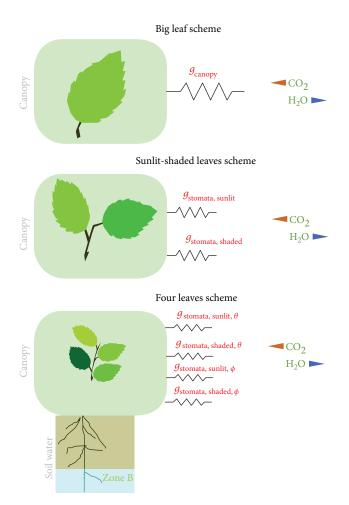


FIGURE 3: Conceptual representation of the various upscaling schemes used to model ecophysiological processes such as photosynthesis and evapotranspiration.

the Farquhar model [98]. These types of stomatal conductance models require iterative calculations to update current stomatal conductance by equilibrating photosynthesis at a previous time step against the ambient stomatal conductance for CO_2 . Ecological models that employ this formulation are SiB2 [169], CTEM [170], CN-CLASS [86], and Ecosys [121, 171] to name a few.

An alternative way to model stomatal conductance is to use the Jarvis [33] multiplicative algorithm. Jarvis-type models have the general form

$$g_s = g_{s,\max} \cdot \prod f_i, \tag{2}$$

where $g_{s,max}$ is a species specific maximum stomatal conductance that may occur under optimal environmental and plant physiological conditions. A series of environmental factors in the form of scalars (f_i) constrain the potential stomatal conductance. The $g_{s,max}$ parameter can vary widely among and within species [172–174] and g_s increases with $g_{s,max}$ [23, 172–175]. Most of the ecological models currently use a process-based instantaneous biogeochemical leaf-level photosynthesis model postulated by Farquhar et al. [176] with various modifications for upscaling the photosynthetic processes in space (leaf to canopy) and time (instantaneous to daily). Some of the spatial upscaling strategies (Figure 3) are "big-leaf" [169, 177] sunlit-shaded or two leaves (e.g., [178]), "multi-layered" [179], "multi-layered with sunlit-shaded," and "four-leaves scheme" [27, 180–182] among others. An example for temporal upscaling (instantaneous to daily) is the analytical solution developed by Chen et al. [183]. All these approaches rely heavily on optimal estimates of g_s .

The model of g_s that employs the optimal hypothesis works on the principle of "economics of gas exchange" such that the stomata regulations are made to maximize their carbon gains while minimizing water losses [184–189]. The advantages of this approach are that it is a generic methodology and therefore could be applied across a wide range of species as opposed to the empirical approaches [185]. Moreover this approach offers closed form analytical expressions between g_s , assimilation rate, and intercellular CO₂ concentration and requires only a single parameter called the marginal water use efficiency [186].

In addition to the hydrologically controlled g_s , another biophysical parameter, the maximum carboxylation rate of the rubisco enzyme $(V_{c \max})$ is used in photosynthesis modeling. $V_{c \max}$ has a strong association with leaf nitrogen (N) content [86, 173]. Leaf N is directly related to the available soil N. Several environmental factors, such as temperature, precipitation, and soil moisture, directly or indirectly affect the availability of soil N. Some studies have reported that in northern ecosystems, particularly in forests, N availability limits plant growth [190]. In these ecosystems, decomposition of soil C-pools and the consequent N mineralization, atmospheric deposition, and biological N fixation are the sources of available soil N. Under conditions of global warming, as the decomposition of soil C-pools intensify due to increased soil temperature and moisture inducing increased heterotrophic respiration, N mineralization can increase [86, 150, 191]. Since water, N, and soil C-cycles are strongly linked, it is often difficult to separate the extent to which net primary production or net ecosystem productivity is controlled by the combined action of water or nutrient availability. N is mineralized in the soil when soil organic matter decomposes under optimal hydrothermal conditions [192]. Recently Govind et al. [182] demonstrated that mineralized N in soil may also be a factor that is responsible for the decomposition of some of the soil organic matter pools, which in turn mineralize N. In an ideal modeling domain, one needs to tightly couple N availability through organic matter decomposition as a function of soil temperature and soil water fluctuations on plant growth and C assimilation [86].

Ecosystem respiration is an important form of C flux. There are many environmental controls that affect respiration, especially soil respiration. They include soil temperature and moisture, substrate availability and quality, soil C decomposition and microbial growth dynamics, soil hydraulic properties, and root maintenance and growth requirements on rates of respired CO₂ from soils [45, 46, 50]. Soil respiration is highly controlled by soil water status. Studies demonstrate that at low soil water content, respiration is reduced [193–195]. This has been mainly attributed to a reduction in

decomposition of the soil organic matter due to microbial activity.

From this discussion it is clear that a proper representation of soil water dynamics, stomatal dynamics, photosynthesis, soil C dynamics, and soil N dynamics is required in a coupled manner to properly model the exchange of C between the soil-plant-atmospheric continuums. A set of other related processes should also be accurately represented, for example, radiation regimes, soil temperature, and the dynamics of snow depth. In the current ecosystem models, all of these processes are not explicitly described. Imbalances exist in the current models in terms of the processes they describe. For example, when one process is described in a sophisticated manner, another process is highly abstracted. This is mainly because of the inherent technical variations associated with models with regard to their ability to handle the variability in the scales and resolutions a model can handle in the spatial and temporal domains. The scientific background of the model developer also plays a vital role. Although significant progress has been made by the ecological modeling community in the area of representing the soil-plant-atmospheric continuum of mass and energy, the dynamics of soil water remain highly abstracted, despite being a crucial parameter of ecological processes.

7. Towards a Better Understanding of Terrestrial C-Cycle

Even though ambient soil water content is the net result of precipitation, soil characteristics (infiltration capacity, porosity, etc.), extraction of water by plants, and the topography of the landscape, an integrated approach representing the complete hydrological cycle is not often adopted in most ecological models [196]. Soil water can be accurately simulated only if the complete hydrological cycle is "well-represented" within a modeling domain. Hydrologists and ecologists differ in their view of soil water dynamics. While hydrologists consider the physical laws that determine water flow between locations in the soil body or landscape, ecologists and agriculturists are more concerned with the volume of water available for plant use during ecophysiological processes such as transpiration. They often ignore the amount of water that drains laterally across the landscape, which could significantly alter local scale hydrological regimes. Likewise, hydrologists also abstract vegetation controls on the hydrological cycle. For both hydrologists and ecologists, vegetation is the common bridge that links the water-potential gradient between soil and air.

Until now, ecological modeling studies focus either on point scale details [122, 197] or large-scale generalizations [198–201]. Most existing ecological models are lumped or point scale formulations that assume that a modeling unit is isolated from its neighboring areas [171, 197, 202–204]. As such, only vertical hydrological processes can be realistically modeled using "soil layers" employing some implicit procedures to account for the lateral water flow although the vertical movement of water in between layers is modeled at various levels of sophistication.

On one hand, the conceptualizations used to describe the vertical movement of water in lumped models include single layered soil, double layered soils that demarcate saturated and unsaturated zones, multilayered soil, or multilayered soil with root water uptake schemes. Almost all of conventional models employ Richard's equation to calculate the unsaturated flow of soil water fluxes. On the other hand, spatially distributed ecological models that are driven on a remote sensing framework, where modeling units (pixels) remain isolated, soil moisture is calculated simply as "available soil moisture" [199] or some form of scalars may be used to represent the soil moisture [198], in order to circumvent computational difficulties. Although most of the ecological models are sophisticated in terms of modeling the biophysical controls on plant growth, they still abstract the hydrological processes (especially the lateral water fluxes). Absence of or simplified representations of lateral hydrological processes make the current ecological models hydrologically incomplete. Hence, models that abstract hydrological controls have great vulnerability to simulate the terrestrial C-cycling processes in a biased manner.

Topographic variations on the Earth's surface play a major role in governing the hydrological, geomorphological, and ecological processes [205]. At small spatial scales, although electrostatic and osmotic forces govern flow of water (e.g., a soil core or a soil profile) at large spatial scales, topography is the dominant factor that governs water flow [206, 207]. Conventional hydrological models use the digital elevation model (DEM) to simulate the landscape scale hydrological processes [208-213]. In earlier land surface models, the baseflow component was formulated as drainage under gravity [214] or a down-slope lateral drainage (e.g., [215]). Topographically driven lateral water flow could have significant influences on the local scale ecological processes such as the C balance [175]. To accurately represent the hydrological controls on biogeochemical processes within land surface (or ecological) models, the currently existing simplified representation of lateral hydrological processes needs to be improved. Lateral hydrological processes need to be explicitly described considering topography (often used as a proxy for water potential differences) and soil properties that govern the nature of lateral water flow over the landscape, that is, surface overland flow or subsurface baseflow. Ideally, hydrological processes should be simulated according to a hydrologist's perception of the water cycle and should then be linked to an ecological model created according to an ecologist's perception of ecological processes in order to accurately describe what happens in natural systems.

The question of linking ecology and hydrology can be conceptualized either as an ecohydrological or as hydroecological issue. It is only in the recent years that scientists have begun taking this approach. Hannah et al. [216] gives a vivid commentary on the dichotomy of this subject matter. In ecohydrology, ecology has prominence and this subject matter focuses mainly on plant-water relations that exist in terrestrial

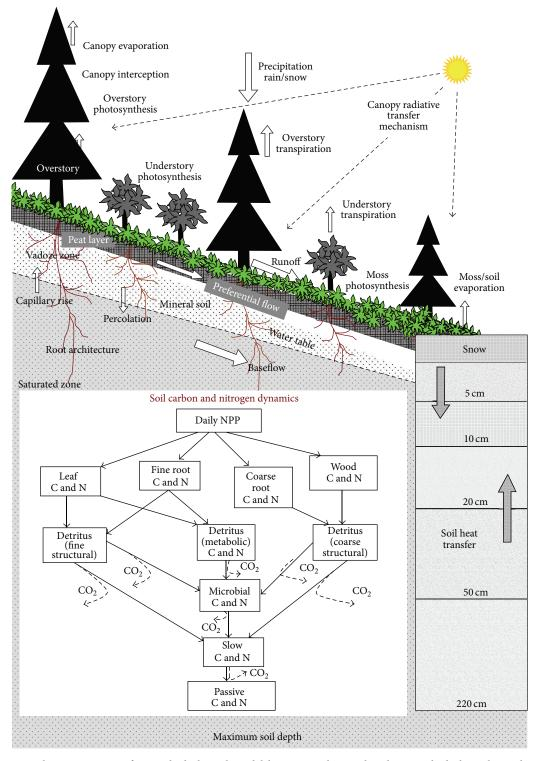


FIGURE 4: Conceptual representation of an ecohydrological model having a tight coupling between hydrological, ecophysiological, and biogeochemical processes, Figure reproduced from Govind et al. [27] with permission from Elsevier publishers.

ecosystems [121, 165, 217, 218]. In hydroecology, hydrological processes dominate and determine the conditions for ecological processes (e.g., [216, 219–221]). The hydroecological philosophy uses knowledge from hydrological, hydraulic, geomorphological, and biological/ecological sciences to predict the response of ecosystems to variation in abiotic factors over a range of spatial and temporal scales [222].

8. Addressing the Feedback Effects in the Soil-Plant-Atmospheric Continuum

Because terrestrial primary productivity is limited by light, water, and nutrients, it is often difficult to separate the extent to which the C-cycle is controlled by the combined action of these governing factors and the feedback relationships that additively, synergistically, or antagonistically affect biogeochemical transformations. For example, hydrological and nutrient limitations govern plant physiological status and hence the plant growth. The availability of nitrogen to vegetation alters photosynthetic rates by affecting the activity of rubisco enzyme in the plant [86]. Soil water conditions control stomatal dynamics and hence the gas exchange between the biosphere and the atmosphere. Therefore, intuitively it can be seen that simplified light use efficiency type of models [223] that cannot address these nonlinear responses of environmental controls on plant growth. Ideally, models having a systems approach should be adopted in a remote sensing driven framework to better understand the integrated effects of various environmental controls on biogeochemical processes at larger spatial and temporal scales.

To date, modeling of ecological processes is being conducted at point scale [122, 197, 224-226], watershed scale [227–229], regional scales [198–200, 230], and global scales [223, 231, 232]. These approaches differ widely in their sophistications, complexities, temporal resolutions (half hourly to annual), and temporal spans (hourly to decadal). Most of the modeling studies focus on ecological indicators such as biomass [43, 233]; gross primary productivity, GPP [234]; net primary productivity, NPP [213, 230]; ecosystem respiration [235, 236]; N-fluxes [86, 237]; Leaf Area Index [86, 238]; DOC fluxes [65]; and water use efficiency [239] to demonstrate the hydrological effects on terrestrial C or biogeochemical cycles. Moreover, researchers have been employing either ecohydrological [217] or hydroecological approaches [228, 229] and hence models greatly differ in the manner in which the hydrological influences on C-cycle are represented. While ambient soil moisture is the net result of the magnitudes of various components of the water balance, hillslope hydrological processes that drive lateral flow are not explicitly conceptualized in most ecological models. In a recent study, it was shown by Morales et al. [240] that most of the ecosystem models inadequately simulated ecosystem processes because of the incompleteness in the representations of hydroecological processes. While stomatal conductance is conceptualized to be the primary link between biosphere and the atmosphere in most of the ecological models, this is not very much constrained by hydrological and biogeochemical interactions [27, 43, 182].

In order to adequately represent the hydroecological regimes, within the models, the local-scale soil moisture regimes should be modeled as a function of the landscape-scale hydrological processes, which consequently modulates the plant physiological status via stomatal dynamics and the consequent C-cycling process (GPP). Because local-scale ecophysiological and biogeochemical processes are governed by hydrological processes that occur at a landscape-scale and

also because interactions between vegetation, soil, hydrothermal factors, climate, and other feedback relationships could strengthen the nonlinearities, a realistic representation of all these processes in a coupled manner is required [241]. For example, studies suggest that, within modeling domains, the N cycle can be comprehensively explained only through proper hydrological and C-cycle representations. Soil moisture has an impact on soil C and nitrogen cycles through the processes of mineralization, leaching, plant uptake, and denitrification. It was in this spirit that BEPS-TerrainLab V2.0 [27, 182] was developed with an added capability to address some of the unique boreal hydrological processes that govern its primary production and the consequent biogeochemical processes. A tight coupling of ecophysiological, hydrological, and biogeochemical processes in a spatially explicit manner is quite necessary to capture the feedback relationships that govern water, nutrient, and light induced stress factors that affect the C-cycling patterns of the terrestrial vegetation as shown in Figure 4. The numerical experiment performed by Govind et al. [182] showed that models of terrestrial C dynamics that ignore hydrological processes are vulnerable to underestimate the sizes of C-sources rather than C sinks.

9. Conclusions

Terrestrial ecosystems determine the atmospheric C balance through many mechanisms. In the recent years, we have learned that terrestrial ecosystems play a significant role in taking up atmospheric C. Accurate assessments of regional and global-scale changes in the terrestrial biosphere are essential to better understand the anthropogenic impacts on the global climate and its direct consequence on social, economic, and geopolitical aspects. In pristine terrestrial ecosystems, at shorter temporal scales, they are controlled mainly by processes such as photosynthesis and respiration in addition to relatively minor processes such as methane fluxes and lateral transport of dissolved organic carbon (DOC). At larger temporal scales, however, spontaneous release of C in the event of forest fires and land-use changes as a function of various anthropogenic activities can also be significant. Until now, significant advances have recently been made in our understanding of the role of terrestrial ecosystems in the global C-cycle by a variety of approaches such as the eddy covariance-based measurements, forest biometric measurements, and simulation models. There are uncertainties regarding the dynamics of the terrestrial Ccycle. Water being the medium of mass and energy in the soil-plant-atmospheric continuum, it has a significant role in governing the terrestrial C-cycle. While we rely on computerbased simulation models to predict the dynamics of terrestrial C-cycle, most of these models ignore or simplify hydrological processes. Thus, incorporating hydrological processes is seminal to our better understanding of the terrestrial C-cycle. The heterogeneous nature of terrestrial ecosystems and the nonlinearities existing within ecophysiological, biogeochemical, and hydrological processes pose a major challenge in our effort to improve regional and global C-cycle estimation.

Inadequate information on the C budget poses a great challenge in improving our understanding of the global climate change because of the uncertainties in the terrestrial C balance. This issue has also become a major knowledge gap in formulating strong international policies related to climate change.

Conflict of Interests

The authors declare that there is no conflict of interests regarding the publication of this paper.

Acknowledgments

The authors acknowledge the two anonymous reviewers whose insightful comments greatly improved the paper. The explanation on animal respiration as a major knowledge gap in the terrestrial C balance was primarily suggested by one of them. The critical comments and suggestions by the subject editor (Prof. Ram Sihag) greatly improved the paper. We appreciate his painstaking efforts.

References

- J. B. J. Fourier, "Mémoire sur les températures du globe terrestre et des espaces planétaire," *Mémoires de l'Académie des sciences de l'Institut de France*, vol. 7, pp. 570–604, 1827.
- [2] J. B. J. Fourier, "Remarques générales sur les tempratures du globe terrestre et des espaces plantaires," Annales de Chimie et de Physique, vol. 27, pp. 136–167, 1824.
- [3] J. Tyndall, "On the absorption and radiation of heat by gases and vapours, and on the physical connexion of radiation, absorption, and conduction," *Philosophical Transactions of the Royal Society of London*, vol. 151, pp. 1–36, 1861.
- [4] S. Arrhenius, "On the influence of carbonic acid in the air upon the temperature of the ground," *Philosophical Magazine and Journal of Science*, vol. 5, pp. 237–275, 1896.
- [5] C. D. Keeling, T. P. Whorf, M. Wahlen, and J. van der Plicht, "Interannual extremes in the rate of rise of atmospheric carbon dioxide since 1980," *Nature*, vol. 375, no. 6533, pp. 666–670, 1995.
- [6] H. Zhang, R. Zhang, and G. Shi, "An updated estimation of radiative forcing due to CO₂ and its effect on global surface temperature change," *Advances in Atmospheric Sciences*, vol. 30, no. 4, pp. 1017–1024, 2013.
- [7] D. Baldocchi, E. Falge, L. Gu et al., "FLUXNET: a new tool to study the temporal and spatial variability of ecosystem-scale carbon dioxide, water vapor, and energy flux densities," *Bulletin* of the American Meteorological Society, vol. 82, no. 11, pp. 2415– 2434, 2001.
- [8] S. Frolking, C. Li, R. Braswell, and J. Fuglestvedt, "Short- and long-term greenhouse gas and radiative forcing impacts of changing water management in Asian rice paddies," *Global Change Biology*, vol. 10, no. 7, pp. 1180–1196, 2004.
- [9] J. Hansen, M. Sato, and R. Ruedy, "Radiative forcing and climate response," *Journal of Geophysical Research D*, vol. 102, no. 6, pp. 6831–6864, 1997.
- [10] F. Joos, I. Colin Prentice, S. Sitch et al., "Global warming feedbacks on terrestrial carbon uptake under the Intergovernmental Panel on Climate Change (IPCC) emission scenarios," *Global Biogeochemical Cycles*, vol. 15, no. 4, pp. 891–907, 2001.

- [11] R. B. Jackson, S. R. Carpenter, C. N. Dahm et al., "Water in a changing world," *Ecological Applications*, vol. 11, no. 4, pp. 1027– 1045, 2001.
- [12] R. J. Norby, E. H. DeLucia, B. Gielen et al., "Forest response to elevated CO₂ is conserved across a broad range of productivity," *Proceedings of the National Academy of Sciences of the United States of America*, vol. 102, no. 50, pp. 18052–18056, 2005.
- [13] IPCC, "Climate change 2007: the physical science basis. Summary for policymakers. Contribution of working group I to the fourth assessment report of the Intergovernmental panel on climate change," 2007, http://www.ipcc.ch/pdf/assessment-report /ar4/wgl/ar4-wgl-spm.pdf.
- [14] J. A. Raven and P. G. Falkowski, "Oceanic sinks for atmospheric CO₂," *Plant, Cell and Environment*, vol. 22, no. 6, pp. 741–755, 1999.
- [15] J. G. Canadell, M. U. F. Kirschbaum, W. A. Kurz, M.-J. Sanz, B. Schlamadinger, and Y. Yamagata, "Factoring out natural and indirect human effects on terrestrial carbon sources and sinks," *Environmental Science and Policy*, vol. 10, no. 4, pp. 370–384, 2007.
- [16] P. M. Cox, R. A. Betts, C. D. Jones, S. A. Spall, and I. J. Tollerdell, "Acceleration of global warming due to carbon-cycle feedbacks in a coupled climate model," *Nature*, vol. 408, pp. 184–187, 2000.
- [17] W. Cramer, A. Bondeau, F. I. Woodward et al., "Global response of terrestrial ecosystem structure and function to CO₂ and climate change: results from six dynamic global vegetation models," *Global Change Biology*, vol. 7, no. 4, pp. 357–373, 2001.
- [18] J. M. Chen, W. Ju, J. Cihlar et al., "Spatial distribution of carbon sources and sinks in Canada's forests," *Tellus B*, vol. 55, no. 2, pp. 622–641, 2003.
- [19] G. A. Alexandrov, T. Oikawa, and Y. Yamagata, "Climate dependence of the CO₂ fertilization effect on terrestrial net primary production," *Tellus B*, vol. 55, no. 2, pp. 669–675, 2003.
- [20] J. Turunen, N. T. Roulet, T. R. Moore, and P. J. H. Richard, "Nitrogen deposition and increased carbon accumulation in ombrotrophic peatlands in eastern Canada," *Global Biogeochemical Cycles*, vol. 18, no. 3, 2004.
- [21] M. Peltoniemi, R. Mäkipää, J. Liski, and P. Tamminen, "Changes in soil carbon with stand age—an evaluation of a modelling method with empirical data," *Global Change Biology*, vol. 10, no. 12, pp. 2078–2091, 2004.
- [22] M. S. Torn, S. E. Trumbore, O. A. Chadwick, P. M. Vitousek, and D. M. Hendricks, "Mineral control of soil organic carbon storage and turnover," *Nature*, vol. 389, no. 6647, pp. 170–173, 1997.
- [23] A. Govind, J. M. Chen, J. Mcdonnell, J. Kumari, and O. Sonnentag, "Effect of lateral hydrological processes on photosynthesis and evapotranspiration," *Ecohydrology*, vol. 4, no. 3, pp. 394– 410, 2011.
- [24] A. G. Barr, T. J. Griffis, T. A. Black et al., "Comparing the carbon budgets of boreal and temperate deciduous forest stands," *Canadian Journal of Forest Research*, vol. 32, no. 5, pp. 813–822, 2002.
- [25] T. J. Griffis, T. A. Black, K. Morgenstern et al., "Ecophysiological controls on the carbon balances of three southern boreal forests," *Agricultural and Forest Meteorology*, vol. 117, no. 1-2, pp. 53–71, 2003.
- [26] Oak Ridge National Laboratory Distributed Active Archive Center (ORNL DAAC), "FLUXNET Maps & Graphics Web Page," ORNL DAAC, Oak Ridge, Tenn, USA, 2013, http://fluxnet.ornl.gov/maps-graphics.

- [27] A. Govind, J. M. Chen, H. Margolis, W. Ju, O. Sonnentag, and M.-A. Giasson, "A spatially explicit hydro-ecological modeling framework (BEPS-TerrainLab V2.0): model description and test in a boreal ecosystem in Eastern North America," *Journal of Hydrology*, vol. 367, no. 3-4, pp. 200–216, 2009.
- [28] A. K. Knapp, J. T. Fahnestock, S. P. Hamburg, L. B. Statland, T. R. Seastedt, and D. S. Schimel, "Landscape patterns in soil-plant water relations and primary production in tallgrass prairie," *Ecology*, vol. 74, no. 2, pp. 549–560, 1993.
- [29] J. M. Melillo, J. D. Aber, A. E. Linkins, A. Ricca, B. Fry, and K. J. Nadelhoffer, "Carbon and nitrogen dynamics along the decay continuum: plant litter to soil organic matter," *Plant and Soil*, vol. 115, no. 2, pp. 189–198, 1989.
- [30] S. Hättenschwiler and D. Bretscher, "Isopod effects on decomposition of litter produced under elevated CO₂, N deposition and different soil types," *Global Change Biology*, vol. 7, no. 5, pp. 565–579, 2001.
- [31] S. Naeem, L. J. Thompson, S. P. Lawler, J. H. Lawton, and R. M. Woodfin, "Empirical evidence that declining species diversity may alter the performance of terrestrial ecosystems," *Philosophical Transactions of the Royal Society B*, vol. 347, no. 1321, pp. 249–262, 1995.
- [32] V. C. Engel and H. T. Odum, "Simulation of community metabolism and atmospheric carbon dioxide and oxygen concentrations in Biosphere 2," *Ecological Engineering*, vol. 13, no. 1–4, pp. 107–134, 1999.
- [33] P. G. Jarvis, "Interpretation of variations in leaf water potential and stomatal conductance found in canopies in field," *Philosophical Transactions of the Royal Society of London B*, vol. 273, pp. 593–610, 1976.
- [34] I. C. Prentice, G. D. Farquhar, M. J. R. Fasham et al., "The carbon cycle nd atmopshere carbon dioixide," in *Climate Change 2001: The Scientific Basis. Contribution of Working Group I to the Third Assessment Report of the Intergovernmental Panel on Climate Change*, J. T. Houghton, Y. Ding, D. J. Griggs et al., Eds., Cambridge University Press, Cambridge, UK, 2001.
- [35] D. S. Schimel, "Terrestrial biogeochemical cycles: global estimates with remote sensing," *Remote Sensing of Environment*, vol. 51, no. 1, pp. 49–56, 1995.
- [36] C. D. Keeling, J. F. S. Chin, and T. P. Whorf, "Increased activity of northern vegetation inferred from atmospheric CO₂ measurements," *Nature*, vol. 382, no. 6587, pp. 146–149, 1996.
- [37] R. B. Myneni, C. D. Keeling, C. J. Tucker, G. Asrar, and R. R. Nemani, "Increased plant growth in the northern high latitudes from 1981 to 1991," *Nature*, vol. 386, no. 6626, pp. 698–701, 1997.
- [38] F. I. Woodward and A. D. Friend, "Controlled environment studies on the temperature responses of leaf extension in species of Poa with diverse altitudinal ranges," *Journal of Experimental Botany*, vol. 39, no. 4, pp. 411–420, 1988.
- [39] A. Gonsamo, J. M. Chen, D. T. Price, W. A. Kurz, and C. Wu, "Land surface phenology from optical satellite measurement and CO₂ eddy covariance technique," *Journal of Geophysical Research-Biogeosciences*, vol. 117, no. 3, 2012.
- [40] Z. Li and X. Guo, "Detecting climate effects on vegetation in northern mixed rairie using NOAA AVHRR 1-km time-series NDVI data," *Remote Sensing*, vol. 4, no. 1, pp. 120–134, 2012.
- [41] J. Mao, X. Shi, P. E. Thornton, S. Piao, and X. Wang, "Causes of spring vegetation growth trends in the northern midhigh latitudes from 1982 to 2004," *Environmental Research Letters*, vol. 7, no. 1, Article ID 014010, 2012.
- [42] C.-E. Park, C.-H. Ho, S.-J. Jeong, J. Kim, and S. Feng, "The potential of vegetation feedback to alleviate climate aridity over

the United States associated with a 2×CO₂ climate condition," *Climate Dynamics*, vol. 38, no. 7-8, pp. 1489–1500, 2012.

- [43] A. Govind, J. M. Chen, P. Bernier, H. Margolis, L. Guindon, and A. Beaudoin, "Spatially distributed modeling of the long-term carbon balance of a boreal landscape," *Ecological Modelling*, vol. 222, no. 15, pp. 2780–2795, 2011.
- [44] R. Valentini, G. Matteucci, A. J. Dolman et al., "Respiration as the main determinant of carbon balance in European forests," *Nature*, vol. 404, no. 6780, pp. 861–865, 2000.
- [45] E. A. Davidson and I. A. Janssens, "Temperature sensitivity of soil carbon decomposition and feedbacks to climate change," *Nature*, vol. 440, no. 7081, pp. 165–173, 2006.
- [46] R. S. Jassal, T. A. Black, T. Cai et al., "Components of ecosystem respiration and an estimate of net primary productivity of an intermediate-aged Douglas-fir stand," *Agricultural and Forest Meteorology*, vol. 144, no. 1-2, pp. 44–57, 2007.
- [47] T. A. Black, D. Gaumont-Guay, R. S. Jassal et al., "Measurement of carbon dioxide exchange between the boreal forest and the atmosphere," in *Carbon Balance of Forest Biomes*, H. Griffiths and P. G. Jarvis, Eds., pp. 151–185, BIOS Scientific Publishers, Oxford, UK, 2005.
- [48] H. Eswaran, E. van den Berg, and P. Reich, "Organic carbon in soils of the world," *Soil Science Society of America Journal*, vol. 57, no. 1, pp. 192–194, 1993.
- [49] R. D. Boone, K. J. Nadelhoffer, J. D. Canary, and J. P. Kaye, "Roots exert a strong influence on the temperature sensitivity of soil respiration," *Nature*, vol. 396, no. 6711, pp. 570–572, 1998.
- [50] M. B. Lavigne, R. J. Foster, and G. Goodine, "Seasonal and annual changes in soil respiration in relation to soil temperature, water potential and trenching," *Tree Physiology*, vol. 24, no. 4, pp. 415–424, 2004.
- [51] C. Blodau, N. T. Roulet, T. Heitmann et al., "Belowground carbon turnover in a temperate ombrotrophic bog," *Global Biogeochemical Cycles*, vol. 21, no. 1, Article ID GB1021, 2007.
- [52] R. Angel, C. Kammann, P. Claus, and R. Conrad, "Effect of longterm free-air CO₂ enrichment on the diversity and activity of soil methanogens in a periodically waterlogged grassland," *Soil Biology & Biochemistry*, vol. 51, pp. 96–103, 2012.
- [53] H. Itoh, S. Ishii, Y. Shiratori et al., "Seasonal transition of active bacterial and archaeal communities in relation to water management in paddy soils," *Microbes and Environments*, vol. 28, no. 3, pp. 370–380, 2013.
- [54] S. Liu, L. Zhang, J. Jiang et al., "Methane and nitrous oxide emissions from rice seedling nurseries under flooding and moist irrigation regimes in Southeast China," *Science of the Total Environment*, vol. 426, pp. 166–171, 2012.
- [55] A. Ridgwell, M. Maslin, and J. O. Kaplan, "Flooding of the continental shelves as a contributor to deglacial CH4 rise," *Journal of Quaternary Science*, vol. 27, no. 8, pp. 800–806, 2012.
- [56] N. Kettridge, E. Kellner, J. S. Price, and J. M. Waddington, "Peat deformation and biogenic gas bubbles control seasonal variations in peat hydraulic conductivity," *Hydrological Processes*, vol. 27, no. 22, pp. 3208–3216, 2013.
- [57] S. E. Ward, N. J. Ostle, S. Oakley et al., "Warming effects on greenhouse gas fluxes in peatlands are modulated by vegetation composition," *Ecology Letters*, vol. 16, no. 10, pp. 1285–1293, 2013.
- [58] G. S. Bhullar, P. J. Edwards, and H. O. Venterink, "Variation in the plant-mediated methane transport and its importance for methane emission from intact wetland peat mesocosms," *Journal of Plant Ecology*, vol. 6, no. 4, pp. 298–304, 2013.

- [59] T. Nakano, S. Kuniyoshi, and M. Fukuda, "Temporal variation in methane emission from tundra wetlands in a permafrost area, northeastern Siberia," *Atmospheric Environment*, vol. 34, no. 8, pp. 1205–1213, 2000.
- [60] S. Berger, I. Jang, J. Seo, H. Kang, and G. Gebauer, "A record of N2O and CH4 emissions and underlying soil processes of Korean rice paddies as affected by different water management practices," *Biogeochemistry*, vol. 115, no. 1–3, pp. 317–332, 2013.
- [61] J. Kao-Kniffin and B. Zhu, "A microbial link between elevated CO₂ and methane emissions that is plant species-specific," *Microbial Ecology*, vol. 66, no. 3, pp. 621–629, 2013.
- [62] A. Z. Oo, N. Lam, K. T. Win, G. Cadisch, and S. D. Bellingrath-Kimura, "Toposequential variation in methane emissions from double-cropping paddy rice in Northwest Vietnam," *Geoderma*, vol. 209, pp. 41–49, 2013.
- [63] M. S. DeLonge, R. Ryals, and W. L. Silver, "A lifecycle model to evaluate carbon sequestration potential and greenhouse gas dynamics of managed grasslands," *Ecosystems*, vol. 16, no. 6, pp. 962–979, 2013.
- [64] M. A. G. von Keyserlingk, N. P. Martin, E. Kebreab et al., "Invited review: sustainability of the US dairy industry," *Journal of Dairy Science*, vol. 96, no. 9, pp. 5405–5425, 2013.
- [65] J. C. Neff and G. P. Asner, "Dissolved organic carbon in terrestrial ecosystems: synthesis and a model," *Ecosystems*, vol. 4, no. 1, pp. 29–48, 2001.
- [66] I. A. Janssens, A. Freibauer, P. Ciais et al., "Europe's terrestrial biosphere absorbs 7 to 12% of European anthropogenic CO₂ emissions," *Science*, vol. 300, no. 5625, pp. 1538–1542, 2003.
- [67] W. J. Broadgate, G. Malin, F. C. Küpper, A. Thompson, and P. S. Liss, "Isoprene and other non-methane hydrocarbons from seaweeds: a source of reactive hydrocarbons to the atmosphere," *Marine Chemistry*, vol. 88, no. 1-2, pp. 61–73, 2004.
- [68] F. Pacifico, S. P. Harrison, C. D. Jones, and S. Sitch, "Isoprene emissions and climate," *Atmospheric Environment*, vol. 43, no. 39, pp. 6121–6135, 2009.
- [69] A. J. Sweetman, M. D. Valle, K. Prevedouros, and K. C. Jones, "The role of soil organic carbon in the global cycling of Persistent Organic Pollutants (POPs): interpreting and modelling field data," *Chemosphere*, vol. 60, no. 7, pp. 959–972, 2005.
- [70] S. K. Chapman, S. C. Hart, N. S. Cobb, T. G. Whitham, and G. W. Koch, "Insect herbivory increases litter quality and decomposition: an extension of the acceleration hypothesis," *Ecology*, vol. 84, no. 11, pp. 2867–2876, 2003.
- [71] H. L. Throop, E. A. Holland, W. J. Parton, D. S. Ojima, and C. A. Keough, "Effects of nitrogen deposition and insect herbivory on patterns of ecosystem-level carbon and nitrogen dynamics: results from the CENTURY model," *Global Change Biology*, vol. 10, no. 7, pp. 1092–1105, 2004.
- [72] K. Szlavecz, S. A. Placella, R. V. Pouyat, P. M. Groffman, C. Csuzdi, and I. Yesilonis, "Invasive earthworm species and nitrogen cycling in remnant forest patches," *Applied Soil Ecology*, vol. 32, no. 1, pp. 54–62, 2006.
- [73] J. P. Caspersen, S. W. Pacala, J. C. Jenkins, G. C. Hurtt, P. R. Moorcroft, and R. A. Birdsey, "Contributions of land-use history to carbon accumulation in U.S. Forests," *Science*, vol. 290, no. 5494, pp. 1148–1151, 2000.
- [74] R. A. Houghton and J. L. Hackler, "Emissions of carbon from land use change in sub-Saharan Africa," *Journal of Geophysical Research G*, vol. 111, no. 2, Article ID G02003, 2006.
- [75] C. C. Cerri, J. M. Melillo, B. J. Feigl et al., "Recent history of the agriculture of the Brazilian Amazon Basin: prospects for

sustainable development and a first look at the biogeochemical consequences of pasture reformation," *Outlook on Agriculture*, vol. 34, no. 4, pp. 215–223, 2005.

- [76] B. D. Amiro, M. D. Flannigan, B. J. Stocks, and B. M. Wotton, "Perspectives on carbon emissions from Canadian forest fires," *Forestry Chronicle*, vol. 78, no. 3, pp. 388–390, 2002.
- [77] B. D. Amiro, K. A. Logan, B. M. Wotton et al., "Fire weather index system components for large fires in the Canadian boreal forest," *International Journal of Wildland Fire*, vol. 13, no. 4, pp. 391–400, 2004.
- [78] A. J. Soja, W. R. Cofer, H. H. Shugart et al., "Estimating fire emissions and disparities in boreal Siberia (1998–2002)," *Journal* of *Geophysical Research D*, vol. 109, no. 14, pp. D14–S06, 2004.
- [79] I. Fernández, A. Cabaneiro, and T. Carballas, "Carbon mineralization dynamics in soils after wildfires in two Galician forests," *Soil Biology and Biochemistry*, vol. 31, no. 13, pp. 1853–1865, 1999.
- [80] S. Tanaka, T. Ando, S. Funakawa, C. Sukhrun, T. Kaewkhongkha, and K. Sakurai, "Effect of burning on soil organic matter content and N mineralization under shifting cultivation system of Karen people in northern Thailand," *Soil Science and Plant Nutrition*, vol. 47, no. 3, pp. 547–558, 2001.
- [81] T. H. DeLuca and A. Sala, "Frequent fire alters nitrogen transformations in ponderosa pine stands of the Inland Northwest," *Ecology*, vol. 87, no. 10, pp. 2511–2522, 2006.
- [82] J. Ke, N. Zheng, D. Fridley, L. Price, and N. Zhou, "Potential energy savings and CO₂ emissions reduction of China's cement industry," *Energy Policy*, vol. 45, pp. 739–751, 2012.
- [83] B. Lengers, I. Schiefler, and W. Buscher, "A comparison of emission calculations using different modeled indicators with 1-year online measurements," *Environmental Monitoring and Assessment*, vol. 185, no. 12, pp. 9751–9762, 2013.
- [84] J. Pucker, G. Jungmeier, S. Siegl, and E. M. Potsch, "Anaerobic digestion of agricultural and other substrates—implications for greenhouse gas emissions," *Animal*, vol. 7, supplement 2, pp. 283–291, 2013.
- [85] C. E. van Middelaar, P. B. M. Berentsen, J. Dijkstra, and I. J. M. De Boer, "Evaluation of a feeding strategy to reduce greenhouse gas emissions from dairy farming: the level of analysis matters," *Agricultural Systems*, vol. 121, pp. 9–22, 2013.
- [86] M. A. Arain, F. Yuan, and T. Andrew Black, "Soil-plant nitrogen cycling modulated carbon exchanges in a western temperate conifer forest in Canada," *Agricultural and Forest Meteorology*, vol. 140, no. 1–4, pp. 171–192, 2006.
- [87] T. L. Evans, R. Mata-Gonzalez, D. W. Martin, T. McLendon, and J. S. Noller, "Growth, water productivity, and biomass allocation of Great Basin plants as affected by summer watering," *Ecohydrology*, vol. 6, no. 5, pp. 713–721, 2013.
- [88] A. R. Townsend, B. H. Braswell, E. A. Holland, and J. E. Penner, "Spatial and temporal patterns in terrestrial carbon storage due to deposition of fossil fuel nitrogen," *Ecological Applications*, vol. 6, no. 3, pp. 806–814, 1996.
- [89] G. P. Asner, T. R. Seastedt, and A. R. Townsend, "The decoupling of terrestrial carbon and nitrogen cycles," *BioScience*, vol. 47, no. 4, pp. 226–234, 1997.
- [90] E. A. Holland, B. H. Braswell, J.-F. Lamarque et al., "Variations in the predicted spatial distribution of atmospheric nitrogen deposition and their impact on carbon uptake by terrestrial ecosystems," *Journal of Geophysical Research D*, vol. 102, no. 13, pp. 15849–15866, 1997.
- [91] X. Li, H. Wang, Z. Wang et al., "Effect of composite embedding agent on soybean growth and soil fertility," *Journal of Shenyang Agricultural University*, vol. 44, no. 2, pp. 160–165, 2013.

- [92] E. A. Makinde, "Growth and yield of okra with rockphosphate—amended organic fertilizer," *Journal of Agricultural Science*, vol. 5, no. 10, pp. 221–226, 2013.
- [93] E.-D. Schulze, "Biological control of the terrestrial carbon sink," *Biogeosciences*, vol. 3, no. 2, pp. 147–166, 2006.
- [94] M. V. Thompson, J. T. Randerson, C. M. Malmström, and C. B. Field, "Change in net primary production and heterotrophic respiration: how much is necessary to sustain the terrestrial carbon sink?" *Global Biogeochemical Cycles*, vol. 10, no. 4, pp. 711–726, 1996.
- [95] J. Cihlar, "Quantification of the regional carbon cycle of the biosphere: policy, science and land-use decisions," *Journal of Environmental Management*, vol. 85, no. 3, pp. 785–790, 2007.
- [96] P. Friedlingstein, J.-L. Dufresne, P. M. Cox, and P. Rayner, "How positive is the feedback between climate change and the carbon cycle?" *Tellus B*, vol. 55, no. 2, pp. 692–700, 2003.
- [97] D. D. Baldocchi, B. B. Hicks, and T. P. Meyers, "Measuring biosphere-atmosphere exchanges of biologically related gases with micrometeorological methods," *Ecology*, vol. 69, no. 5, pp. 1331–1340, 1988.
- [98] B. D. Amiro, A. L. Orchansky, A. G. Barr et al., "The effect of post-fire stand age on the boreal forest energy balance," *Agricultural and Forest Meteorology*, vol. 140, no. 1–4, pp. 41–50, 2006.
- [99] P. M. Lafleur, T. R. Moore, N. T. Roulet, and S. Frolking, "Ecosystem respiration in a cool temperate bog depends on peat temperature but not water table," *Ecosystems*, vol. 8, no. 6, pp. 619–629, 2005.
- [100] T. R. Moore, J. L. Bubier, S. E. Frolking, P. M. Lafleur, and N. T. Roulet, "Plant biomass and production and CO₂ exchange in an ombrotrophic bog," *Journal of Ecology*, vol. 90, no. 1, pp. 25–36, 2002.
- [101] K. H. Syed, L. B. Flanagan, P. J. Carlson, A. J. Glenn, and K. E. Van Gaalen, "Environmental control of net ecosystem CO₂ exchange in a treed, moderately rich fen in northern Alberta," *Agricultural and Forest Meteorology*, vol. 140, no. 1–4, pp. 97–114, 2006.
- [102] H. Iwata, Y. Malhi, and C. Von Randow, "Gap-filling measurements of carbon dioxide storage in tropical rainforest canopy airspace," *Agricultural and Forest Meteorology*, vol. 132, no. 3-4, pp. 305–314, 2005.
- [103] T. Kumagai, G. G. Katul, T. M. Saitoh et al., "Water cycling in a Bornean tropical rain forest under current and projected precipitation scenarios," *Water Resources Research*, vol. 40, no. 1, 2004.
- [104] A. A. Turnipseed, D. E. Anderson, P. D. Blanken, W. M. Baugh, and R. K. Monson, "Airflows and turbulent flux measurements in mountainous terrain Part 1. Canopy and local effects," *Agricultural and Forest Meteorology*, vol. 119, no. 1-2, pp. 1–21, 2003.
- [105] L. B. Hutley, A. P. O'Grady, and D. Eamus, "Monsoonal influences on evapotranspiration of savanna vegetation of northern Australia," *Oecologia*, vol. 126, no. 3, pp. 434–443, 2001.
- [106] J. Dou, Y. Zhang, G. Yu, S. Zhao, X. Wang, and Q. Song, "A preliminary study on the heat storage fluxes of a tropical seasonal rain forest in Xishuangbanna," *Science in China D*, vol. 49, no. 2, pp. 163–173, 2006.
- [107] Y. Zhang, L. Sha, G. Yu et al., "Annual variation of carbon flux and impact factors in the tropical seasonal rain forest of Xishuangbanna, SW China," *Science in China D*, vol. 49, no. 2, pp. 150–162, 2006.

- [108] C. Corradi, O. Kolle, K. Walter, S. A. Zimov, and E.-D. Schulze, "Carbon dioxide and methane exchange of a north-east Siberian tussock tundra," *Global Change Biology*, vol. 11, no. 11, pp. 1910– 1925, 2005.
- [109] W. C. Oechel, G. L. Vourlitis, J. Verfaillie Jr. et al., "A scaling approach for quantifying the net CO₂ flux of the Kuparuk River Basin, Alaska," *Global Change Biology*, vol. 6, no. 1, pp. 160–173, 2000.
- [110] M. B. Jones and S. W. Humphries, "Impacts of the C4 sedge Cyperus papyrus L. on carbon and water fluxes in an African wetland," *Hydrobiologia*, vol. 488, pp. 107–113, 2002.
- [111] M. Gazovic, I. Forbrich, D. F. Jager et al., "Hydrology-driven ecosystem respiration determines the carbon balance of a boreal peatland," *The Science of the Total Environment*, vol. 463-464, pp. 675–682, 2013.
- [112] P. A. Moore, T. G. Pypker, and J. M. Waddington, "Effect of longterm water table manipulation on peatland evapotranspiration," *Agricultural and Forest Meteorology*, vol. 178, pp. 106–119, 2013.
- [113] J. Wu, N. T. Roulet, J. Sagerfors, and M. B. Nilsson, "Simulation of six years of carbon fluxes for a sedge-dominated oligotrophic minerogenic peatland in Northern Sweden using the McGill Wetland Model (MWM)," *Journal of Geophysical Research-Biogeosciences*, vol. 118, no. 2, pp. 795–807, 2013.
- [114] K. A. Novick, P. C. Stoy, G. G. Katul et al., "Carbon dioxide and water vapor exchange in a warm temperate grassland," *Oecologia*, vol. 138, no. 2, pp. 259–274, 2004.
- [115] B. Crawford, C. S. B. Grimmond, and A. Christen, "Five years of carbon dioxide fluxes measurements in a highly vegetated suburban area," *Atmospheric Environment*, vol. 45, no. 4, pp. 896–905, 2011.
- [116] M. Vogt, E. D. Nilsson, L. Ahlm, E. M. Mårtensson, and C. Johansson, "The relationship between 0.25–2.5 μm aerosol and CO₂ emissions over a city," *Atmospheric Chemistry and Physics*, vol. 11, no. 10, pp. 4851–4859, 2011.
- [117] D. D. Baldocchi, "Assessing the eddy covariance technique for evaluating carbon dioxide exchange rates of ecosystems: past, present and future," *Global Change Biology*, vol. 9, no. 4, pp. 479– 492, 2003.
- [118] A. S. Kowalski, D. Loustau, P. Berbigier et al., "Paired comparisons of carbon exchange between undisturbed and regenerating stands in four managed forest in Europe," *Global Change Biology*, vol. 10, no. 10, pp. 1707–1723, 2004.
- [119] B. Chen, M. A. Arain, M. Khomik et al., "Evaluating the impacts of climate variability and disturbance regimes on the historic carbon budget of a forest landscape," *Agricultural and Forest Meteorology*, vol. 180, pp. 265–2280, 2013.
- [120] A. van de Boer, A. F. Moene, D. Schuettemeyer, and A. Graf, "Sensitivity and uncertainty of analytical footprint models according to a combined natural tracer and ensemble approach," *Agricultural and Forest Meteorology*, vol. 169, pp. 1–11, 2013.
- [121] R. F. Grant and L. B. Flanagan, "Modeling stomatal and nonstomatal effects of water deficits on CO₂ fixation in a semiarid grassland," *Journal of Geophysical Research G*, vol. 112, no. 3, Article ID G03011, 2007.
- [122] W. Ju, J. M. Chen, T. A. Black, A. G. Barr, J. Liu, and B. Chen, "Modelling multi-year coupled carbon and water fluxes in a boreal aspen forest," *Agricultural and Forest Meteorology*, vol. 140, no. 1–4, pp. 136–151, 2006.
- [123] P. J. Sellers, F. G. Hall, R. D. Kelly et al., "BOREAS in 1997: experiment overview, scientific results, and future directions,"

Journal of Geophysical Research D, vol. 102, no. 24, pp. 28731-28769, 1997.

- [124] D. D. Baldocchi and C. A. Vogel, "Energy and CO₂ flux densities above and below a temperate broad-leaved forest and a boreal pine forest," *Tree Physiology*, vol. 16, no. 1-2, pp. 5–16, 1996.
- [125] E. B. Peters, R. V. Hiller, and J. P. McFadden, "Seasonal contributions of vegetation types to suburban evapotranspiration," *Journal of Geophysical Research G*, vol. 116, no. 1, Article ID G01003, 2011.
- [126] G. Steinfeld, M. O. Letzel, S. Raasch, M. Kanda, and A. Inagaki, "Spatial representativeness of single tower measurements and the imbalance problem with eddy-covariance fluxes: results of a large-eddy simulation study," *Boundary-Layer Meteorology*, vol. 123, no. 1, pp. 77–98, 2007.
- [127] H.-B. Su, H. P. Schmid, C. S. B. Grimmond, C. S. Vogel, and A. J. Oliphant, "Spectral characteristics and correction of long-term eddy-covariance measurements over two mixed hardwood forests in non-flat terrain," *Boundary-Layer Meteorology*, vol. 110, no. 2, pp. 213–253, 2004.
- [128] C. Yi, K. J. Davis, P. S. Bakwin et al., "Observed covariance between ecosystem carbon exchange and atmospheric boundary layer dynamics at a site in northern Wisconsin," *Journal of Geophysical Research D*, vol. 109, no. 8, pp. D08302–9, 2004.
- [129] A. S. Denning, M. Nicholls, L. Prihodko et al., "Simulated variations in atmospheric CO₂ over a Wisconsin forest using a coupled ecosystem-atmosphere model," *Global Change Biology*, vol. 9, no. 9, pp. 1241–1250, 2003.
- [130] W. Wang, K. J. Davis, B. D. Cook, M. P. Butler, and D. M. Ricciuto, "Decomposing CO₂ fluxes measured over a mixed ecosystem at a tall tower and extending to a region: a case study," *Journal of Geophysical Research G*, vol. 111, no. 2, Article ID G02005, 2006.
- [131] J. Kim, Q. Guo, D. D. Baldocchi, M. Y. Leclerc, L. Xu, and H. P. Schmid, "Upscaling fluxes from tower to landscape: overlaying flux footprints on high-resolution (IKONOS) images of vegetation cover," *Agricultural and Forest Meteorology*, vol. 136, no. 3-4, pp. 132–146, 2006.
- [132] H. Linné, B. Hennemuth, J. Bösenberg, and K. Ertel, "Water vapour flux profiles in the convective boundary layer," *Theoretical and Applied Climatology*, vol. 87, no. 1–4, pp. 201–211, 2007.
- [133] J.-F. Vinuesa and J. Vilà-Guerau De Arellano, "Fluxes and (co-)variances of reacting scalars in the convective boundary layer," *Tellus B*, vol. 55, no. 4, pp. 935–949, 2003.
- [134] F. Miglietta, B. Gioli, R. W. A. Hutjes, and M. Reichstein, "Net regional ecosystem CO₂ exchange from airborne and ground-based eddy covariance, land-use maps and weather observations," *Global Change Biology*, vol. 13, no. 3, pp. 548–560, 2007.
- [135] A. Shashkov, K. Higuchi, and D. Chan, "Aircraft vertical profiling of variation of CO_2 over a Canadian Boreal Forest Site: a role of advection in the changes in the atmospheric boundary layer CO_2 content," *Tellus B*, vol. 59, no. 2, pp. 234–243, 2007.
- [136] S. Manzoni and A. Porporato, "Theoretical analysis of nonlinearities and feedbacks in soil carbon and nitrogen cycles," *Soil Biology and Biochemistry*, vol. 39, no. 7, pp. 1542–1556, 2007.
- [137] S. Sitch, V. Brovkin, W. von Bloh, D. van Vuuren, B. Eickhout, and A. Ganopolski, "Impacts of future land cover changes on atmospheric CO₂ and climate," *Global Biogeochemical Cycles*, vol. 19, no. 2, Article ID GB2013, pp. 1–15, 2005.
- [138] Ü. Rannik, P. Kolari, T. Vesala, and P. Hari, "Uncertainties in measurement and modelling of net ecosystem exchange of a

forest," *Agricultural and Forest Meteorology*, vol. 138, no. 1–4, pp. 244–257, 2006.

- [139] M. E. Shibu, P. A. Leffelaar, H. Van Keulen, and P. K. Aggarwal, "Quantitative description of soil organic matter dynamics a review of approaches with reference to rice-based cropping systems," *Geoderma*, vol. 137, no. 1-2, pp. 1–18, 2006.
- [140] N. Gedney, P. M. Cox, R. A. Betts, O. Boucher, C. Huntingford, and P. A. Stott, "Detection of a direct carbon dioxide effect in continental river runoff records," *Nature*, vol. 439, no. 7078, pp. 835–838, 2006.
- [141] P. Friedlingstein, P. Cox, R. Betts et al., "Climate-carbon cycle feedback analysis: results from the C4MIP model intercomparison," *Journal of Climate*, vol. 19, no. 14, pp. 3337–3353, 2006.
- [142] K. McGuffie and A. Henderson-Sellers, "Forty years of numerical climate modelling," *International Journal of Climatology*, vol. 21, no. 9, pp. 1067–1109, 2001.
- [143] A. J. Pitman, A. Henderson-Sellers, C. E. Desborough et al., "Key results and implications from phase 1(c) of the project for intercomparison of land-surface parametrization schemes," *Climate Dynamics*, vol. 15, no. 9, pp. 673–684, 1999.
- [144] E. Andersson and S. Sobek, "Comparison of a mass balance and an ecosystem model approach when evaluating the carbon cycling in a lake ecosystem," *Ambio*, vol. 35, no. 8, pp. 476–483, 2006.
- [145] C. Waelbroeck, "Climate-soil processes in the presence of permafrost: a systems modelling approach," *Ecological Modelling*, vol. 69, no. 3-4, pp. 185–225, 1993.
- [146] E. R. Humphreys, T. A. Black, K. Morgenstern et al., "Carbon dioxide fluxes in coastal Douglas-fir stands at different stages of development after clearcut harvesting," *Agricultural and Forest Meteorology*, vol. 140, no. 1–4, pp. 6–22, 2006.
- [147] J. Beringer, F. S. Chapin III, C. C. Thompson, and A. D. McGuire, "Surface energy exchanges along a tundra-forest transition and feedbacks to climate," *Agricultural and Forest Meteorology*, vol. 131, no. 3-4, pp. 143–161, 2005.
- [148] Y. Zhang, T. Kadota, T. Ohata, and D. Oyunbaatar, "Environmental controls on evapotranspiration from sparse grassland in Mongolia," *Hydrological Processes*, vol. 21, no. 15, pp. 2016–2027, 2007.
- [149] S. Piirainen, L. Finér, H. Mannerkoski, and M. Starr, "Carbon, nitrogen and phosphorus leaching after site preparation at a boreal forest clear-cut area," *Forest Ecology and Management*, vol. 243, no. 1, pp. 10–18, 2007.
- [150] S. Traoré, L. Thiombiano, J. R. Millogo, and S. Guinko, "Carbon and nitrogen enhancement in Cambisols and Vertisols by Acacia spp. in eastern Burkina Faso: relation to soil respiration and microbial biomass," *Applied Soil Ecology*, vol. 35, no. 3, pp. 660–669, 2007.
- [151] J. A. Aitkenhead-Peterson, R. P. Smart, M. J. Aitkenhead, M. S. Cresser, and W. H. McDowell, "Spatial and temporal variation of dissolved organic carbon export from gauged and ungauged watersheds of Dee Valley, Scotland: effect of land cover and C:N," *Water Resources Research*, vol. 43, no. 5, Article ID W05442, 2007.
- [152] D. Dragoni, H. P. Schmid, C. S. B. Grimmond, and H. W. Loescher, "Uncertainty of annual net ecosystem productivity estimated using eddy covariance flux measurements," *Journal of Geophysical Research D*, vol. 112, no. 17, Article ID D17102, 2007.
- [153] R. A. Betts, O. Boucher, M. Collins et al., "Projected increase in continental runoff due to plant responses to increasing carbon dioxide," *Nature*, vol. 448, no. 7157, pp. 1037–1041, 2007.

- [154] D. Deming, "Climatic warming in North America: analysis of borehole temperatures," *Science*, vol. 268, no. 5217, pp. 1576– 1577, 1995.
- [155] F. E. Nelson, "(Un)frozen in time," Science, vol. 299, no. 5613, pp. 1673–1675, 2003.
- [156] J. Overpeck, K. Hughen, D. Hardy et al., "Arctic environmental change of the last four centuries," *Science*, vol. 278, no. 5341, pp. 1251–1256, 1997.
- [157] S. A. Zimov, E. A. G. Schuur, and F. Stuart Chapin III, "Permafrost and the global carbon budget," *Science*, vol. 312, no. 5780, pp. 1612–1613, 2006.
- [158] K. Kielland, K. Olson, R. W. Ruess, and R. D. Boone, "Contribution of winter processes to soil nitrogen flux in taiga forest ecosystems," *Biogeochemistry*, vol. 81, no. 3, pp. 349–360, 2006.
- [159] R. K. Monson, S. P. Burns, M. W. Williams, A. C. Delany, M. Weintraub, and D. A. Lipson, "The contribution of beneathsnow soil respiration to total ecosystem respiration in a highelevation, subalpine forest," *Global Biogeochemical Cycles*, vol. 20, no. 3, Article ID GB3030, 2006.
- [160] J. Galmés, J. Flexas, R. Savé, and H. Medrano, "Water relations and stomatal characteristics of Mediterranean plants with different growth forms and leaf habits: responses to water stress and recovery," *Plant and Soil*, vol. 290, no. 1-2, pp. 139–155, 2007.
- [161] T. T. Kozlowski, "Responses of woody plants to human-induced environmental stresses: issues, problems, and strategies for alleviating stress," *Critical Reviews in Plant Sciences*, vol. 19, no. 2, pp. 91–170, 2000.
- [162] S. C. Wong, I. R. Cowan, and G. D. Farquhar, "Leaf conductance in relation to rate of CO₂ assimilation. 3. Influences of waterstress and photoinhibition," *Plant Physiology*, vol. 78, pp. 830– 834, 1985.
- [163] H. Zgallaï, K. Steppe, and R. Lemeur, "Effects of severe water stress on partitioning of 14C- assimilates in tomato plants," *Journal of Applied Botany and Food Quality*, vol. 80, no. 1, pp. 88–92, 2006.
- [164] E. D. Schulze, F. M. Kelliher, C. Korner, J. Lloyd, and R. Leuning, "Relationships among maximum stomatal conductance, ecosystem surface conductance, carbon assimilation rate, and plant nitrogen nutrition: a global ecology scaling exercise," *Annual Review of Ecology and Systematics*, vol. 25, pp. 629–660, 1994.
- [165] F. Tardieu, J. Zhang, and W. J. Davies, "What information is conveyed by an aba signal from maize roots in drying field soil," *Plant Cell and Environment*, vol. 15, pp. 185–191, 1992.
- [166] N. T. Nikolov, W. J. Massman, and A. W. Schoettle, "Coupling biochemical and biophysical processes at the leaf level: an equilibrium photosynthesis model for leaves of C3 plants," *Ecological Modelling*, vol. 80, no. 2-3, pp. 205–235, 1995.
- [167] J. T. Ball, I. E. Woodrow, and J. A. Berry, "A model predicting stomatal conductnance amd its contribution to the control of photosynthesis under different environmental conditions," in *Progress in Photosynthesis Research*, pp. 221–224, Martinus Nijhoff Publishers, Dordrecht, The Netherlands, 1987.
- [168] R. Leuning, F. X. Dunin, and Y.-P. Wang, "A two-leaf model for canopy conductance, photosynthesis and partitioning of available energy. II. Comparison with measurements," *Agricultural and Forest Meteorology*, vol. 91, no. 1-2, pp. 113–125, 1998.
- [169] P. J. Sellers, D. A. Randall, G. J. Collatz et al., "A revised land surface parameterization (SiB2) for atmospheric GCMs. Part I: model formulation," *Journal of Climate*, vol. 9, no. 4, pp. 676– 705, 1996.

- [170] V. K. Arora, "Simulating energy and carbon fluxes over winter wheat using coupled land surface and terrestrial ecosystem models," *Agricultural and Forest Meteorology*, vol. 118, no. 1-2, pp. 21–47, 2003.
- [171] Y. Zhang, R. F. Grant, L. B. Flanagan, S. Wang, and D. L. Verseghy, "Modelling CO₂ and energy exchanges in a northern semiarid grassland using the carbon- and nitrogen-coupled Canadian Land Surface Scheme (C-CLASS)," *Ecological Modelling*, vol. 181, no. 4, pp. 591–614, 2005.
- [172] Q.-L. Dang, H. A. Margolis, and G. J. Collatz, "Parameterization and testing of a coupled photosynthesis-stomatal conductance model for boreal trees," *Tree Physiology*, vol. 18, no. 3, pp. 141– 153, 1998.
- [173] Q.-L. Dang, H. A. Margolis, M. R. Coyea, M. Sy, and G. J. Collatz, "Regulation of branch-level gas exchange of boreal trees: roles of shoot water potential and vapor pressure difference," *Tree Physiology*, vol. 17, no. 8-9, pp. 521–535, 1997.
- [174] F. M. Kelliher, R. Leuning, M. R. Raupach, and E. D. Schulze, "Maximum conductances for evaporation from global vegetation types," *Agricultural and Forest Meteorology*, vol. 73, no. 1-2, pp. 1–16, 1995.
- [175] A. Govind, J. M. Chen, H. Margolis, and P. Y. Bernier, "Topographically driven lateral water fluxes and their influence on carbon assimilation of a black spruce ecosystem," *EOS Transactions of AGU*, vol. 87, no. 52, 2006.
- [176] G. D. Farquhar, S. von Caemmerer, and J. A. Berry, "A biochemical model of photosynthetic CO₂ assimilation in leaves of C3 species," *Planta*, vol. 149, no. 1, pp. 78–90, 1980.
- [177] A. D. Friend and P. M. Cox, "Modelling the effects of atmospheric C02 on vegetation-atmosphere interactions," *Agricultural and Forest Meteorology*, vol. 73, no. 3-4, pp. 285–295, 1995.
- [178] Y.-P. Wang and R. Leuning, "A two-leaf model for canopy conductance, photosynthesis and partitioning of available energy I: model description and comparison with a multi-layered model," *Agricultural and Forest Meteorology*, vol. 91, no. 1-2, pp. 89–111, 1998.
- [179] R. F. Grant, B. A. Kimball, T. J. Brooks et al., "Modeling interactions among carbon dioxide, nitrogen, and climate on energy exchange of wheat in a free air carbon dioxide experiment," *Agronomy Journal*, vol. 93, no. 3, pp. 638–649, 2001.
- [180] A. Govind, "On the nature of canopy illumination due to differences in elemental orientation and aggregation for radiative transfer," *International Journal of Biometeorology*, 2013.
- [181] A. Govind, D. Guyon, J.-L. Roujean et al., "Effects of canopy architectural parameterizations on the modeling of radiative transfer mechanism," *Ecological Modeling*, vol. 251, pp. 114–126, 2013.
- [182] A. Govind, J. M. Chen, and W. Ju, "Spatially explicit simulation of hydrologically controlled carbon and nitrogen cycles and associated feedback mechanisms in a boreal ecosystem," *Journal* of Geophysical Research G, vol. 114, no. 2, Article ID G02006, 2009.
- [183] J. M. Chen, J. Liu, J. Cihlar, and M. L. Goulden, "Daily canopy photosynthesis model through temporal and spatial scaling for remote sensing applications," *Ecological Modelling*, vol. 124, no. 2-3, pp. 9–99, 1999.
- [184] T. N. Buckley, A. Cescatti, and G. D. Farquhar, "What does optimization theory actually predict about crown profiles of photosynthetic capacity when models incorporate greater realism?" *Plant Cell and Environment*, vol. 36, no. 8, pp. 1547–1563, 2013.

- [185] G. G. Katul, S. Palmroth, and R. Oren, "Leaf stomatal responses to vapour pressure deficit under current and CO₂-enriched atmosphere explained by the economics of gas exchange," *Plant, Cell and Environment*, vol. 32, no. 8, pp. 968–979, 2009.
- [186] S. Launiainen, G. G. Katul, P. Kolari, T. Vesala, and P. Hari, "Empirical and optimal stomatal controls on leaf and ecosystem level CO_2 and H2O exchange rates," *Agricultural and Forest Meteorology*, vol. 151, no. 12, pp. 1672–1689, 2011.
- [187] S. Manzoni, G. Katul, P. A. Fay, H. W. Polley, and A. Porporato, "Modeling the vegetation-atmosphere carbon dioxide and water vapor interactions along a controlled CO₂ gradient," *Ecological Modelling*, vol. 222, no. 3, pp. 653–665, 2011.
- [188] J. C. Pettijohn, G. D. Salvucci, N. G. Phillips, and M. J. Daley, "Mechanisms of moisture stress in a mid-latitude temperate forest: implications for feedforward and feedback controls from an irrigation experiment," *Ecological Modelling*, vol. 220, no. 7, pp. 968–978, 2009.
- [189] S. J. Schymanski, M. L. Roderick, M. Sivapalan, L. B. Hutley, and J. Beringer, "A canopy-scale test of the optimal water-use hypothesis," *Plant, Cell and Environment*, vol. 31, no. 1, pp. 97– 111, 2008.
- [190] W. H. Schlesinger and J. Lichter, "Limited carbon storage in soil and litter of experimental forest plots under increased atmospheric CO₂," *Nature*, vol. 411, no. 6836, pp. 466–469, 2001.
- [191] X. Tan and S. X. Chang, "Soil compaction and forest litter amendment affect carbon and net nitrogen mineralization in a boreal forest soil," *Soil and Tillage Research*, vol. 93, no. 1, pp. 77–86, 2007.
- [192] D. Schröter, V. Wolters, and P. C. De Ruiter, "C and N mineralisation in the decomposer food webs of a European forest transect," *Oikos*, vol. 102, no. 2, pp. 294–308, 2003.
- [193] C. W. Harper, J. M. Blair, P. A. Fay, A. K. Knapp, and J. D. Carlisle, "Increased rainfall variability and reduced rainfall amount decreases soil CO₂ flux in a grassland ecosystem," *Global Change Biology*, vol. 11, no. 2, pp. 322–334, 2005.
- [194] J. Irvine, B. E. Law, P. M. Anthoni, and F. C. Meinzer, "Water limitations to carbon exchange in old-growth and young ponderosa pine stands," *Tree Physiology*, vol. 22, no. 2-3, pp. 189–196, 2002.
- [195] R. Joffre, J.-M. Ourcival, S. Rambal, and A. Rocheteau, "The keyrole of topsoil moisture on CO₂ efflux from a Mediterranean Quercus ilex forest," *Annals of Forest Science*, vol. 60, no. 6, pp. 519–526, 2003.
- [196] L. S. Kuchment, V. N. Demidov, and Z. P. Startseva, "Coupled modeling of the hydrological and carbon cycles in the soilvegetation-atmosphere system," *Journal of Hydrology*, vol. 323, no. 1–4, pp. 4–21, 2006.
- [197] R. F. Grant, Y. Zhang, F. Yuan et al., "Intercomparison of techniques to model water stress effects on CO₂ and energy exchange in temperate and boreal deciduous forests," *Ecological Modelling*, vol. 196, no. 3-4, pp. 289–312, 2006.
- [198] N. C. Coops, T. A. Black, R. S. Jassal, J. A. Trofymow, and K. Morgenstern, "Comparison of MODIS, eddy covariance determined and physiologically modelled Gross Primary Production (GPP) in a douglas-fir forest stand," *Remote Sensing of Environment*, vol. 107, no. 3, pp. 385–401, 2007.
- [199] J. Liu, J. M. Chen, J. Cihlar, and W. M. Park, "A process-based boreal ecosystem productivity simulator using remote sensing inputs," *Remote Sensing of Environment*, vol. 62, no. 2, pp. 158– 175, 1997.
- [200] C. Potter, S. Klooster, C. R. De Carvalho et al., "Modeling seasonal and interannual variability in ecosystem carbon

cycling for the Brazilian Amazon region," *Journal of Geophysical Research D*, vol. 106, no. 10, pp. 10423–10446, 2001.

- [201] S. W. Running, "Testing forest-BGC ecosystem process simulations across a climatic gradient in Oregon," *Ecological Applications*, vol. 4, no. 2, pp. 238–247, 1994.
- [202] V. K. Arora and G. J. Boer, "The temporal variability of soil moisture and surface hydrological quantities in a climate model," *Journal of Climate*, vol. 19, no. 22, pp. 5875–5888, 2006.
- [203] G. B. Bonan, "A computer model of the solar radiation, soil moisture, and soil thermal regimes in boreal forests," *Ecological Modelling*, vol. 45, no. 4, pp. 275–306, 1989.
- [204] D. L. Verseghy, "CLASS—a Canadian land surface scheme for GCMs. I. Soil model," *International Journal of Climatology*, vol. 11, no. 2, pp. 111–133, 1991.
- [205] W. E. Dietrich and J. T. Perron, "The search for a topographic signature of life," *Nature*, vol. 439, no. 7075, pp. 411–418, 2006.
- [206] T. Dirnböck, R. J. Hobbs, R. J. Lambeck, and P. A. Caccetta, "Vegetation distribution in relation to topographically driven processes in southwestern Australia," *Applied Vegetation Science*, vol. 5, no. 1, pp. 147–158, 2002.
- [207] M. S. Wigmosta and D. P. Lettenmaier, "A comparison of simplified methods for routing topographically driven subsurface flow," *Water Resources Research*, vol. 35, no. 1, pp. 255–264, 1999.
- [208] B. Ambroise, K. Beven, and J. Freer, "Toward a generalization of the TOPMODEL concepts: topographic indices of hydrological similarity," *Water Resources Research*, vol. 32, no. 7, pp. 2135– 2145, 1996.
- [209] R. N. Armstrong and L. W. Martz, "Topographic parameterization in continental hydrology: a study in scale," *Hydrological Processes*, vol. 17, no. 18, pp. 3763–3781, 2003.
- [210] K. J. Beven, M. J. Kirkby, N. Schofield, and A. F. Tagg, "Testing a physically-based flood forecasting model (TOPMODEL) for three U.K. catchments," *Journal of Hydrology*, vol. 69, no. 1–4, pp. 119–143, 1984.
- [211] X. Chen, Y. D. Chen, and C.-Y. Xu, "A distributed monthly hydrological model for integrating spatial variations of basin topography and rainfall," *Hydrological Processes*, vol. 21, no. 2, pp. 242–252, 2007.
- [212] R. F. Vázquez and J. Feyen, "Assessment of the effects of DEM gridding on the predictions of basin runoff using MIKE SHE and a modelling resolution of 600 m," *Journal of Hydrology*, vol. 334, no. 1-2, pp. 73–87, 2007.
- [213] S. Zhou, J. Chen, P. Gong, and G. Xue, "Effects of heterogeneous vegetation on the surface hydrological cycle," *Advances in Atmospheric Sciences*, vol. 23, no. 3, pp. 391–404, 2006.
- [214] R. E. Dickinson, A. H. Sellers, P. J. Kennedy, and M. F. Wilson, "Biosphere-Atmosphere Transfer Scheme (BATS) for the NCAR community climate model," InNCAR Tech. Note TN-275, National Center for Atmosphere Research, Boulder, Colo, USA, 1986.
- [215] P. J. Sellers, Y. Mintz, Y. C. Sud, and A. Dalcher, "A simple biosphere model (SiB) for use within general circulation models," *Journal of the Atmospheric Sciences*, vol. 43, no. 6, pp. 505–531, 1986.
- [216] D. M. Hannah, P. J. Wood, and J. P. Sadler, "Ecohydrology and hydroecology: a 'new paradigm'?" *Hydrological Processes*, vol. 18, no. 17, pp. 3439–3445, 2004.
- [217] E.-D. Schulze, R. Leuning, and F. M. Kelliher, "Environmental regulation of surface conductance for evaporation from vegetation," *Vegetatio*, vol. 121, no. 1-2, pp. 79–87, 1995.

- [218] E. D. Schulze, R. H. Robichaux, J. Grace, P. W. Rundel, and J. R. Ehleringer, "Plant water-balance," *Bioscience*, vol. 37, pp. 30–37, 1987.
- [219] M. T. Kleynhans, C. S. James, and A. L. Birkhead, "Hydrologic and hydraulic modelling of the Nyl River floodplain Part 3: applications to assess ecological impact," *Water SA*, vol. 33, no. 1, pp. 21–25, 2007.
- [220] Z. W. Kundzewicz, "Ecohydrology—seeking consensus on interpretation of the notion," *Hydrological Sciences Journal*, vol. 47, no. 5, pp. 799–804, 2002.
- [221] M. Zalewski, "Ecohydrology—the use of ecological and hydrological processes for sustainable management of water resources," *Hydrological Sciences Journal*, vol. 47, no. 5, pp. 823–832, 2002.
- [222] M. Acreman and M. J. Dunbar, "Defining environmental river flow requirements—a review," *Hydrology and Earth System Sciences*, vol. 8, no. 5, pp. 861–876, 2004.
- [223] M. Zhao, F. A. Heinsch, R. R. Nemani, and S. W. Running, "Improvements of the MODIS terrestrial gross and net primary production global data set," *Remote Sensing of Environment*, vol. 95, no. 2, pp. 164–176, 2005.
- [224] E. Daly, A. Porporato, and I. Rodriguez-Iturbe, "Coupled dynamics of photosynthesis, transpiration, and soil water balance. Part I: upscaling from hourly to daily level," *Journal of Hydrometeorology*, vol. 5, pp. 546–558, 2004.
- [225] A. Porporato, P. D'odorico, F. Laio, and I. Rodriguez-Iturbe, "Hydrologic controls on soil carbon and nitrogen cycles. I. Modeling scheme," *Advances in Water Resources*, vol. 26, no. 1, pp. 45–58, 2003.
- [226] I. Rodriguez-Iturbe, A. Porporato, F. Laio, and L. Ridolfi, "Plants in water-controlled ecosystems: active role in hydrologic processes and responce to water stress I. Scope and general outline," *Advances in Water Resources*, vol. 24, no. 7, pp. 695– 705, 2001.
- [227] L. E. Band, C. L. Tague, P. Groffman, and K. Belt, "Forest ecosystem processes at the watershed scale: hydrological and ecological controls of nitrogen export," *Hydrological Processes*, vol. 15, no. 10, pp. 2013–2028, 2001.
- [228] J. M. Chen, X. Chen, W. Ju, and X. Geng, "Distributed hydrological model for mapping evapotranspiration using remote sensing inputs," *Journal of Hydrology*, vol. 305, no. 1–4, pp. 15–39, 2005.
- [229] C. L. Tague and L. E. Band, "RHESSys: regional hydro-ecologic simulation system—an object-oriented approach to spatially distributed modeling of carbon, water, and nutrient cycling," *Earth Interactions*, vol. 8, no. 19, pp. 1–42, 2004.
- [230] W. Ju and J. M. Chen, "Distribution of soil carbon stocks in Canada's forests and wetlands simulated based on drainage class, topography and remotely sensed vegetation parameters," *Hydrological Processes*, vol. 19, no. 1, pp. 77–94, 2005.
- [231] C. Potter, S. Klooster, M. Steinbach et al., "Global teleconnections of climate to terrestrial carbon flux," *Journal of Geophysical Research D*, vol. 108, no. 17, pp. 1–12, 2003.
- [232] M. A. White, F. Hoffman, W. W. Hargrove, and R. R. Nemani, "A global framework for monitoring phenological responses to climate change," *Geophysical Research Letters*, vol. 32, no. 4, pp. 1–4, 2005.
- [233] W. Ju, J. M. Chen, T. A. Black, A. G. Barr, H. McCaughey, and N. T. Roulet, "Hydrological effects on carbon cycles of Canada's forests and wetlands," *Tellus B*, vol. 58, no. 1, pp. 16–30, 2006.

- [234] S. Wang, R. F. Grant, D. L. Verseghy, and T. A. Black, "Modelling plant carbon and nitrogen dynamics of a boreal aspen forest in CLASS—the Canadian land surface scheme," *Ecological Modelling*, vol. 142, no. 1-2, pp. 135–154, 2001.
- [235] A. Ito, M. Inatomi, W. Mo et al., "Examination of modelestimated ecosystem respiration using flux measurements from a cool-temperate deciduous broad-leaved forest in central Japan," *Tellus B*, vol. 59, no. 3, pp. 616–624, 2007.
- [236] M. Reichstein, A. Rey, A. Freibauer et al., "Modeling temporal and large-scale spatial variability of soil respiration from soil water availability, temperature and vegetation productivity indices," *Global Biogeochemical Cycles*, vol. 17, no. 4, pp. 15–1, 2003.
- [237] I. F. Creed and L. E. Band, "Exploring functional similarity in the export of nitrate-N from forested catchments: a mechanistic modeling approach," *Water Resources Research*, vol. 34, no. 11, pp. 3079–3093, 1998.
- [238] L. Kergoat, "A model for hydrological equilibrium of leaf area index on a global scale," *Journal of Hydrology*, vol. 212-213, no. 1–4, pp. 268–286, 1998.
- [239] A. Utset, I. Farré, A. Martínez-Cob, and J. Cavero, "Comparing penman-monteith and priestley-taylor approaches as referenceevapotranspiration inputs for modeling maize water-use under Mediterranean conditions," *Agricultural Water Management*, vol. 66, no. 3, pp. 205–219, 2004.
- [240] P. Morales, M. T. Sykes, I. C. Prentice et al., "Comparing and evaluating process-based ecosystem model predictions of carbon and water fluxes in major European forest biomes," *Global Change Biology*, vol. 11, no. 12, pp. 2211–2233, 2005.
- [241] P. D'Odorico, A. Porporato, F. Laio, L. Ridolfi, and I. Rodriguez-Iturbe, "Probabilistic modeling of nitrogen and carbon dynamics in water-limited ecosystems," *Ecological Modelling*, vol. 179, no. 2, pp. 205–219, 2004.





Journal of Environmental and Public Health

















Oceanography



