Research Article

New Second-Order Finite Difference Scheme for the Problem of Contaminant in Groundwater Flow

Quanyong Zhu,^{1,2} Quanxiang Wang,¹ Ju Fu,¹ and Zhiyue Zhang¹

 ¹ Jiangsu Provincial Key Laboratory for Numerical Simulation of Large-Scale Complex Systems, School of Mathematical Sciences, Nanjing Normal University, Nanjing 210046, China
 ² School of Science, Lishui University, Lishui 323000, China

Correspondence should be addressed to Zhiyue Zhang, zhangzhiyue@njnu.edu.cn

Received 5 April 2012; Revised 9 May 2012; Accepted 10 May 2012

Academic Editor: Khalida Inayat Noor

Copyright © 2012 Quanyong Zhu et al. This is an open access article distributed under the Creative Commons Attribution License, which permits unrestricted use, distribution, and reproduction in any medium, provided the original work is properly cited.

We develop a new efficient second-order finite difference scheme for two-dimensional problem of contaminant in groundwater flow. Theoretical analysis shows that the scheme is second-order convergence in the L^2 norm and is unconditionally stable. Numerical results demonstrate that the error measures of the second-order scheme are several times smaller than those of the standard implicit finite difference scheme.

1. Introduction

Prediction of the movement of contaminants in groundwater flows by models has been given increased emphasis in recent years. Groundwater is often contaminated by, for example, the sewage out of factories or mines and the chemical fertilizer and pesticide in agriculture. Groundwater protection is an issue with both economic and social significant. Mathematical models and numerical methods have been used extensively to simulate the movement of the contaminated groundwater. Analytical solutions can be derived only for a few classical models that are not suitable for complex situations normally encountered in the field. Consequently, the development of numerical solutions is required. During the last two decades, a variety of numerical approaches were presented; the technique of intimating the movement of groundwater flow is improved greatly, see [1–4] and the references therein. Dillon concludes more completely concludes many mathematical models and numerical methods to simulate the movement of contaminants in groundwater [2]. Li and Jiao give the analytical solutions of tidal groundwater flow in coastal two-aquifer system [3]. Pelovska improved an explicit scheme for age-dependent population model with spatial diffusion [4].

In this paper, we give preliminary results for the numerical approximation of the following equation:

$$\frac{\partial C}{\partial t} + \frac{\partial (v_L C)}{\partial x} + \frac{\partial (v_T C)}{\partial y} - \left[\frac{\partial}{\partial x}\left(D_L\frac{\partial C}{\partial x}\right) + \frac{\partial}{\partial y}\left(D_T\frac{\partial C}{\partial y}\right)\right] = \frac{C_s Q_s}{\theta b},
\forall (x, y, t) \in \Omega \times [0, T],
C(x, y, 0) = C_0(x, y), \quad (x, y) \in \Omega,
C = g_1(x, y, t), \quad (x, y, t) \in \Gamma_1 \times [0, T],
C = g_2(x, y, t), \quad (x, y, t) \in \Gamma_2 \times [0, T],$$
(1.1)

where *C* is concentration of contaminants, v_L and v_T are the longitudinal and transversal velocity components, D_L and D_T are the longitudinal and transversal dispersion coefficients, C_s is the concentration of the solute or sink fluid, Q_s is the volume flow of the source or sink fluid per unite aquifer area, θ is volumetric fraction of the fluid phase, *b* is thickness of the aquifer, and $C_0(x, y)$ is the initial condition. In addition, let region of interest be $\Omega = [0, a] \times [0, b]$ and the boundary of Ω be $\partial \Omega$, where $\partial \Omega = \Gamma_1 \bigcup \Gamma_2$, $\Gamma_1 = \{(x, y) | x = 0, y \in [0, b]$ or $y = 0, x \in [0, a]\}$ and $\Gamma_2 = \{(x, y) | x = 1, y \in [0, b]$ or $y = 1, x \in [0, a]\}$. In this paper, we assume that $g_1(x, y), g_2(x, y)$ are known smooth functions, and θ and *b* are constants.

Equation (1.1) is employed widely in the problem of contaminant in groundwater flow, or the water flow with any chemical solute. In general, the analytical solution for the above problem is not available. Many numerical methods can be used to solve (1.1). Wang and Zhang used finite volume element method to discretize the air pollution model [5, 6]. Borggaard and coauthors examine two-level finite element approximation schemes applied to the Navier-Stokes equations with r-Laplacian subgrid scale viscosity [7]. Minãmbres and De La Sen apply numerical methods of acceleration of the convergence to the case of one parameter in adaptive control algorithms [8].

High performance algorithms are generally associated with large stencils, which increase the band-width of the resulting matrix and lead to a large number of arithmetic operations, especially for higher-dimensional problems. To obtain satisfactory high-performance numerical results with reasonable computational cost, many efforts have been made to develop efficient schemes based on Crank-Nicolson scheme. Deng and Zhang propose a new high-order algorithm for a class of nonlinear evolution equations, and the algorithm is based on Crank-Nicolson finite difference scheme [9]. Dai and Nassar design an unconditionally stable finite difference algorithm which is also based on Crank-Nicolson finite difference scheme [10].

The aim of the present paper is to improve the accuracy in the temporal direction. We propose a second-order scheme which based on centered Crank-Nicolson finite difference scheme [11–16]. For the advection term of (1.1), we employ the average of the time level of n + 1 and n, which guarantee that the discrete scheme for (1.1) is unconditionally stable and second-order accurate in space and time. To the best of the author's knowledge, the method to deal with the advection term in this paper has not been studied. The numerical experiments demonstrate that the method is efficient and robust with respect to mesh refinement and the time step size. In order to illustrate that the scheme in this paper is efficient and exercisable, we carry out the standard implicit center finite difference scheme (ICFDS) for the equation.

The paper is organized as follows. In Section 2, we introduce some notations and describe our finite difference schemes. Stability analysis for initial value is obtained in Section 3. L^2 error estimates are derived in Section 4 and numerical experiments are given in Section 5. Finally, conclusions are drawn in Section 6.

Throughout this paper, *K* and ε denote generic positive constants and may be different at different places.

2. Second-Order Difference Scheme

For the presentation of our finite difference method, we first introduce some notations which will be used later. We denote temporal increment by Δt . For the spatial approximation, we take the step sizes $h_x = a/M$ and $h_y = b/N$, respectively. In this way, the spatial nodes can be denoted by (x_i, y_j) , $x_i = ih_x$, i = 0, 1, ..., M; $y_j = jh_y$, j = 0, 1, ..., N. Next, we denote the following:

$$\delta_{x}u_{i,j}^{n} = \frac{u_{i+1,j}^{n} - u_{i,j}^{n}}{h_{x}}, \qquad \delta_{\overline{x}}u_{i,j}^{n} = \delta_{x}u_{i-1,j}^{n} = \frac{u_{i,j}^{n} - u_{i-1,j}^{n}}{h_{x}},$$

$$\delta_{\overline{x}}(D_{L}\delta_{x})u_{i} = \frac{1}{h_{x}}[(D_{L})_{i+1/2}\delta_{x}u_{i} - (D_{L})_{i-1/2}\delta_{x}u_{i-1}],$$
(2.1)

and similarly for the *y* direction. We set $F(x, y, t) = C_s Q_s / \theta b$.

We give the following assumptions:

- (H1) for all $(x, y, t) \in \Omega \times [0, T]$, $0 < v_L \le K_1$, $0 < v_T \le K_2$, $0 < K_3 \le D_L \le K_4$, $0 < K_5 \le D_T \le K_6$.
- (H2) $||C||_{L^{\infty}(0,T,L^{\infty}(\Omega))} \leq K.$

We denote $\{C_{ii}^n\}$ as the solutions of (1.1), and in terms of Taylor formula, we can obtain

$$\frac{C_{ij}^{n+1} - C_{ij}^{n}}{\Delta t} + \frac{1}{2} \left[\frac{(\delta_{x} + \delta_{\overline{x}})(v_{L}C)_{ij}^{n+1}}{2} + \frac{(\delta_{x} + \delta_{\overline{x}})(v_{L}C)_{ij}^{n}}{2} \right] \\
+ \frac{1}{2} \left[\frac{(\delta_{y} + \delta_{\overline{y}})(v_{T}C)_{ij}^{n+1}}{2} + \frac{(\delta_{y} + \delta_{\overline{y}})(v_{T}C)_{ij}^{n}}{2} \right] - \delta_{\overline{x}}(D_{L})^{n+1/2} \delta_{x} \frac{C_{ij}^{n+1} + C_{ij}^{n}}{2} \\
- \delta_{\overline{y}}(D_{T})^{n+1/2} \delta_{y} \frac{C_{ij}^{n+1} + C_{ij}^{n}}{2} = F_{ij}^{n+1/2} + R_{ij}^{n+1/2}, \quad i = 1, 2, \dots, M-1, \quad j = 1, 2, \dots, N-1, \quad (2.2) \\
C(x, y, 0) = C_{0}(x, y), \quad (x, y) \in \Omega, \\
C = g_{1}(x, y, t), \quad (x, y, t) \in \Gamma_{1} \times [0, T], \\
C = g_{2}(x, y, t), \quad (x, y, t) \in \Gamma_{2} \times [0, T],
\end{cases}$$

where $F^{n+(1/2)} = F(x_i, y_j, t^{n+1/2}), R_{ij}^{n+1/2}$ truncation errors, and $R_{ij}^{n+1/2} = O(\Delta t^2 + h_x^2 + h_y^2)$.

We denote $\{U_{ij}^n\}$ as numerical solutions of (1.1), so the centered second-order finite difference scheme is:

$$\frac{U_{ij}^{n+1} - U_{ij}^{n}}{\Delta t} + \frac{1}{2} \left[\frac{(\delta_{x} + \delta_{\overline{x}})(v_{L}U)_{ij}^{n+1}}{2} + \frac{(\delta_{x} + \delta_{\overline{x}})(v_{L}U)_{ij}^{n}}{2} \right] \\
+ \frac{1}{2} \left[\frac{(\delta_{y} + \delta_{\overline{y}})(v_{T}U)_{ij}^{n+1}}{2} + \frac{(\delta_{y} + \delta_{\overline{y}})(v_{T}U)_{ij}^{n}}{2} \right] - \delta_{\overline{x}}(D_{L})^{n+1/2} \delta_{x} \frac{U_{ij}^{n+1} + U_{ij}^{n}}{2} \\
- \delta_{\overline{y}}(D_{T})^{n+1/2} \delta_{y} \frac{U_{ij}^{n+1} + U_{ij}^{n}}{2} = \frac{1}{2} \left(F_{ij}^{n} + F_{ij}^{n+1} \right), \quad i = 1, 2, \dots, M-1, \quad j = 1, 2, \dots, N-1, \quad U(x, y, 0) = C_{0}(x, y), \quad (x, y) \in \Omega, \\
U = g_{1}(x, y, t), \quad (x, y, t) \in \Gamma_{1} \times [0, T], \\
U = g_{2}(x, y, t), \quad (x, y, t) \in \Gamma_{2} \times [0, T].$$
(2.3)

The existence and uniqueness of the solution of scheme (2.3) are easily known by the positive-definite property.

3. Stability Analysis

In this section, for convenience, we let F = 0. We employ freezing coefficient method to show the stability of scheme (2.3). We let v_L , v_T , D_L , D_T and constants be without loss of generality, we denote them by b_1 , b_2 , d_1 , and d_2 , so scheme (2.3) becomes

$$\frac{U_{ij}^{n+1} - U_{ij}^{n}}{\Delta t} + \frac{b_{1}}{2} \left(\frac{U_{i+1,j}^{n+1} - U_{i-1,j}^{n+1} + U_{i+1,j}^{n} - U_{i-1,j}^{n}}{2h_{x}} \right) + \frac{b_{2}}{2} \left(\frac{U_{i,j+1}^{n+1} - U_{i,j-1}^{n+1} + U_{i,j+1}^{n} - U_{i,j-1}^{n}}{2h_{y}} \right) \\
- \frac{d_{1}}{2h_{x}^{2}} \left(U_{i+1,j}^{n+1} - 2U_{i,j}^{n+1} + U_{i-1,j}^{n+1} + U_{i+1,j}^{n} - 2U_{i,j}^{n} + U_{i-1,j}^{n} \right) \\
- \frac{d_{2}}{2h_{y}^{2}} \left(U_{i,j+1}^{n+1} - 2U_{i,j}^{n+1} + U_{i,j-1}^{n+1} + U_{i,j+1}^{n} - 2U_{i,j}^{n} + U_{i,j-1}^{n} \right) = 0.$$
(3.1)

Let $U_{ij}^n = w^n e^{\sqrt{-1}(i\xi_x h_x + j\xi_y h_y)}$, the amplification factor $G(\xi_x, \xi_y, \Delta t) = w^{n+1}/w^n$, for stability, it has to satisfy the relation $|G(\xi_x, \xi_y, \Delta t)| \leq 1$. By substituting the expressions of U_{ij}^{n+1} and U_{ij}^n into the equation above, we get the amplification factor as follows:

$$G = \frac{1 - 4\lambda_1 d_1 \sin^2(\xi_x h_x/2) - 4\lambda_2 d_2 \sin^2(\xi_y h_y/2) - \sqrt{-1} (\lambda_1 b_1 h_x \sin \xi_x h_x + \lambda_2 b_2 h_y \sin \xi_y h_y)}{1 + 4\lambda_1 d_1 \sin^2(\xi_x h_x/2) + 4\lambda_2 d_2 \sin^2(\xi_y h_y/2) + \sqrt{-1} (\lambda_1 b_1 h_x \sin \xi_x h_x + \lambda_2 b_2 h_y \sin \xi_y h_y)},$$
(3.2)

where $\lambda_1 = \Delta t / h_x^2$, $\lambda_2 = \Delta t / h_y^2$. With a simple calculation we have |G| < 1. Hence, the following result can be obtained.

Theorem 3.1. Let U^0 be the solution of scheme (2.3) at time level 0, U^{n+1} be the solution of scheme (2.3) at time level n + 1, e = C - U, then there exists a positive constant K, such that $||e^{n+1}||^2 \le K||e^0||^2$, for $(n + 1)\Delta t \le T$, and K is independent of Δt and h_x , h_y . It follows that scheme (2.3) is unconditionally stable for initial value.

4. Error Estimate

In this section, we give the L^2 error estimate for scheme (2.3). First, we define inner product in Ω : $(u, v) = \sum_{i,j} u_{ij}v_{ij}h_xh_y$ For all grid functions e_{ij} ,

$$\|e\| = \left\{ \sum_{i=0}^{M} \sum_{j=0}^{N} e_{ij}^{2} h_{x} h_{y} \right\}^{1/2},$$

$$|e|_{1} = \left[(\delta_{\overline{x}} e, \delta_{\overline{x}} e) + (\delta_{\overline{y}} e, \delta_{\overline{y}} e) \right]^{1/2}.$$
(4.1)

Set e = C - U, the difference between (2.2) and (2.3) is

$$\frac{e_{ij}^{n+1} - e_{ij}^{n}}{\Delta t} + \frac{1}{2} \left[\frac{(\delta_{x} + \delta_{\overline{x}})(v_{L}e)_{ij}^{n+1}}{2} + \frac{(\delta_{x} + \delta_{\overline{x}})(v_{L}e)_{ij}^{n}}{2} \right] + \frac{1}{2} \left[\frac{(\delta_{y} + \delta_{\overline{y}})(v_{T}e)_{ij}^{n+1}}{2} + \frac{(\delta_{y} + \delta_{\overline{y}})(v_{T}e)_{ij}^{n}}{2} \right] - \delta_{\overline{x}}(D_{L})^{n+1/2} \delta_{x} \frac{e_{ij}^{n+1} + e_{ij}^{n}}{2} - \delta_{\overline{y}}(D_{T})^{n+1/2} \delta_{y} \frac{e_{ij}^{n+1} + e_{ij}^{n}}{2} = F_{ij}^{n+1/2} - \frac{1}{2} \left(F_{ij}^{n} + F_{ij}^{n+1} \right) + R_{ij}^{n+1/2}.$$

$$i = 1, 2, \dots, M - 1, \ j = 1, 2, \dots, N - 1.$$

$$(4.2)$$

Employing the inner product with $(e^{n+1} + e^n)/2$ in both sides of error equation (4.2), it follows that

$$\left(\frac{e^{n+1}-e^{n}}{\Delta t},\frac{e^{n+1}+e^{n}}{2}\right) + \frac{1}{2}\left(\frac{(\delta_{x}+\delta_{\overline{x}})(v_{L}e)^{n+1}}{2} + \frac{(\delta_{x}+\delta_{\overline{x}})(v_{L}e)^{n}}{2},\frac{e^{n+1}+e^{n}}{2}\right) + \frac{1}{2}\left(\frac{(\delta_{y}+\delta_{\overline{y}})(v_{T}e)^{n+1}}{2} + \frac{(\delta_{y}+\delta_{\overline{y}})(v_{T}e)^{n}}{2},\frac{e^{n+1}+e^{n}}{2}\right)$$

$$-\frac{1}{2}\left(\delta_{\overline{x}}(D_{L})^{n+1/2}\delta_{x}\frac{e^{n+1}+e^{n}}{2},\frac{e^{n+1}+e^{n}}{2}\right)$$
$$-\frac{1}{2}\left(\delta_{\overline{y}}(D_{T})^{n+1/2}\delta_{y}\frac{e^{n+1}+e^{n}}{2},\frac{e^{n+1}+e^{n}}{2}\right)$$
$$=\left(F^{n+1/2}-\frac{1}{2}\left(F^{n}+F^{n+1}\right)\right),\left(\frac{e^{n+1}+e^{n}}{2}\right)+\left(R^{n+1/2},\frac{e^{n+1}+e^{n}}{2}\right).$$
(4.3)

In the following, we will carry on the estimation to each item in (4.3); before estimating (4.3), we give a lemma.

Lemma 4.1. Consider $(\delta_x u^n, v^n) = -(\delta_{\overline{x}} v^n, u^n) + h_x h_y \sum_{j=0}^N ((u^n_{M,j} v^n_{M,j} - u^n_{0,j} v^n_{0,j})/h_x)$, and similarly for the y direction.

Proof. From summation by parts formula, we can get the results easily. \Box

Now, we talk about each item of (4.3),

$$\left(\frac{e^{n+1}-e^n}{\Delta t},\frac{e^{n+1}+e^n}{2}\right) = \frac{1}{2\Delta t} \left(\left\|e^{n+1}\right\|^2 - \|e^n\|^2\right).$$
(4.4)

By lemma 4.1 and (H1), with employing ε inequality, we can obtain

$$\left| \left(\frac{(\delta_{x} + \delta_{\overline{x}})(v_{L}e)^{n+1}}{2} + \frac{(\delta_{x} + \delta_{\overline{x}})(v_{L}e)^{n}}{2}, \frac{e^{n+1} + e^{n}}{2} \right) \right| + \left| \left(\frac{(\delta_{y} + \delta_{\overline{y}})(v_{T}e)^{n+1}}{2} + \frac{(\delta_{y} + \delta_{\overline{y}})(v_{T}e)^{n}}{2}, \frac{e^{n+1} + e^{n}}{2} \right) \right|$$

$$\leq K \left[\left| \left(e^{n+1} + e^{n}, \delta_{\overline{x}} \left(e^{n+1} + e^{n} \right) \right) \right| + \left| \left(e^{n+1} + e^{n}, \delta_{x} \left(e^{n+1} + e^{n} \right) \right) \right|$$

$$+ \left| \left(e^{n+1} + e^{n}, \delta_{\overline{y}} \left(e^{n+1} + e^{n} \right) \right) \right| + \left| \left(e^{n+1} + e^{n}, \delta_{y} \left(e^{n+1} + e^{n} \right) \right) \right|$$

$$\leq K \left(\left\| e^{n+1} \right\|^{2} + \left\| e^{n} \right\|^{2} \right) + \varepsilon \left| \frac{e^{n+1} + e^{n}}{2} \right|_{1}^{2}.$$

$$(4.5)$$

Employing summation by parts formula, and noting that D_L is bounded, we can get

$$-\frac{1}{2}\left(\delta_{\overline{x}}(D_L)^{n+1/2}\delta_x\frac{e^{n+1}+e^n}{2},\frac{e^{n+1}+e^n}{2}\right) \ge K_3\left(\delta_{\overline{x}}\frac{e^{n+1}+e^n}{2},\delta_{\overline{x}}\frac{e^{n+1}+e^n}{2}\right),\tag{4.6}$$

and similarly for the *y* direction.

Denoting $L = D_{\min} = \min\{K_3, K_5\}$, then

$$-\frac{1}{2}\left(\delta_{\overline{x}}(D_{L})^{n+1/2}\delta_{x}\frac{e^{n+1}+e^{n}}{2},\frac{e^{n+1}+e^{n}}{2}\right)-\frac{1}{2}\left(\delta_{\overline{y}}(D_{T})^{n+1/2}\delta_{y}\frac{e^{n+1}+e^{n}}{2},\frac{e^{n+1}+e^{n}}{2}\right)$$

$$\geq L\left|\frac{e^{n+1}+e^{n}}{2}\right|_{1}^{2}.$$
(4.7)

In terms of Taylor formula and ε inequality, we can obtain

$$\left| \left(F^{n+1/2} - \frac{1}{2} \left(F^n + F^{n+1} \right), \frac{e^{n+1} + e^n}{2} \right) \right| \le K \left(\left\| e^{n+1} \right\|^2 + \left\| e^n \right\|^2 + \Delta t^4 \right).$$

$$\left(R^{n+1/2}, \frac{e^{n+1} + e^n}{2} \right) \le K \left(\Delta t^2 + h_x^2 + h_y^2 \right)^2 + \varepsilon \left(\left\| e^{n+1} \right\|^2 + \left\| e^n \right\|^2 \right).$$
(4.8)

Substituting (4.4)–(4.8) into (4.3) we get

$$\frac{1}{2\Delta t} \left(\left\| e^{n+1} \right\|^2 - \left\| e^n \right\|^2 \right) + L \left| \frac{e^{n+1} + e^n}{2} \right|_1^2$$

$$\leq K \left(\left\| e^{n+1} \right\|^2 + \left\| e^n \right\|^2 \right) + \varepsilon \left| \frac{e^{n+1} + e^n}{2} \right|_1^2 + K \left(\Delta t^2 + h_x^2 + h_y^2 \right)^2.$$
(4.9)

We let $\varepsilon < L$ in (4.9), multiplying both sides by $2\Delta t$, and sum over *n*; using discrete Gronwall lemma, we can obtain

$$\max_{0 \le n \le [T/\Delta t]} \|C^n - U^n\| = \max_{0 \le n \le [T/\Delta t]} \|e^n\| \le K \Big(\Delta t^2 + h_x^2 + h_y^2\Big).$$
(4.10)

Hence, L^2 error estimate is derived as follows:

Theorem 4.2. Let C and U be the accurate solution of (1.1) and the solution of second-order finite difference scheme, respectively. If (H1)-(H2) hold, then $||C^n - U^n|| = O(\Delta t^2 + h_x^2 + h_y^2)$, for all $n (0 \le n \le [T/\Delta t])$.

5. Numerical Experiments

In this part, we will give two experiments to test our second-order finite difference scheme. The numerical results will be presented to illustrate the efficiency and order of accuracy of the algorithm. In the following numerical experiments, we use the same number of uniform subintervals in both *x* and *y* directions. $EC_{ij} = |C_{ij} - U_{ij}|$, $RC_{ij} = |C_{ij} - U_{ij}/C_{ij}|$, $||C - U|| = [\sum_{ij}^{N} (C_{ij} - U_{ij})^2 h^2]^{1/2}$ denote absolute error, relative error, and L^2 error, respectively.

The step size in space	h = 1/4	h = 1/8	h = 1/16	h = 1/32
max EC	3.9203 <i>e</i> – 3	1.0783 <i>e</i> – 3	2.7107e - 4	6.8318 <i>e</i> – 5
max RC	2.0388e - 2	5.1581 <i>e</i> – 3	9.8663 <i>e</i> – 3	2.5216 <i>e</i> – 3
C - U	2.1257 <i>e</i> – 3	5.4288e - 4	1.3603e - 4	3.4020e - 5
$\max EC/h^2$	0.06273	0.06902	0.06939	0.06996
$ C - U /h^2$	0.03401	0.03474	0.03483	0.03484

Example 5.1. The equations to be solved are

$$\begin{aligned} \frac{\partial C}{\partial t} + \frac{\partial C}{\partial x} + \frac{\partial C}{\partial y} - \frac{1}{2} \frac{\partial^2 C}{\partial x^2} - \frac{1}{2} \frac{\partial^2 C}{\partial y^2} &= 2e^t \cos(x+y) - 2e^t \sin(x+y), \\ (x,y) \in [0,1] \times [0,1], t \in [0,T], \end{aligned}$$

$$C(x,y,0) &= \cos(x+y), \quad (x,y) \in [0,1] \times [0,1], \qquad (5.1)$$

$$C(0,y,t) &= e^t \cos y, \quad C(x,0,t) = e^t \cos x, \end{aligned}$$

$$C(x,1,t) &= e^t \cos(x+1), \quad C(1,y,t) = e^t \cos(1+y), \quad t \in [0,T]. \end{aligned}$$

The exact solutions of this test problem are $C(x,t) = e^t \cos(x + y)$ and we take T = 1 in the experiment. We take different spatial steps h = 1/4, 1/8, 1/16, and 1/32, respectively, in the numerical experiment. Table 1 demonstrates the maximum absolute error, maximum relative error, and L^2 error between approximation solution and exact solution. For all of the above cases, we take $\Delta t = h$ in the numerical experiment. Figures 1 and 2 are pictures of absolute errors by employing second-order finite difference scheme at T = 1, in Figure 1, h = 0.1, $\Delta t = 0.1$, and in Figure 2, h = 0.05, $\Delta t = 0.05$. Figure 3 presents the approximation order of *C* in L^2 norm. It is shown that approximation orders of *C* in different norms are almost 2 orders, respectively. This is the same as the theoretical results. Transverse axis denotes lgh, and longitudinal axis denotes lg||C - U|| in Figure 3.

From Table 1, we can see that maximum absolute error, maximum relative error, and L^2 error of *C* for each case in h = 1/4, 1/8, 1/16, and 1/32 are second-order accuracy in space and time, respectively. With *h* decreasing, the accuracies of maximum absolute error, maximum relative error, and L^2 error of *C* are increasing. Roughly speaking, we can adopt larger time step to solve this class of equation if we need the error accuracy 10^{-2} . This would save computational loads and satisfy our requirement. We can also see from Table 1 that the error denoted by max *EC* shows a second-order accuracy. This is illustrated by the fact that the ratios of max *EC*/ h^2 and $||C - U||/h^2$ keep roughly a constant as the computational grid is being refined. From Figures 1 and 2, we can intuitively see that the degree of numerical solutions is approximating the exact solutions in different grid points. The slope of the line in Figure 3 is nearly 2, which shows second-order accuracy.

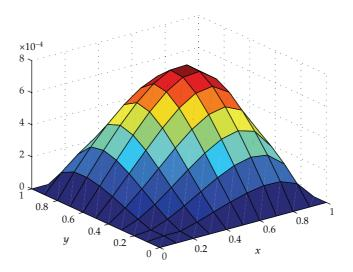


Figure 1: Absolute error at T = 1, h = 0.1, and $\Delta t = 0.1$.

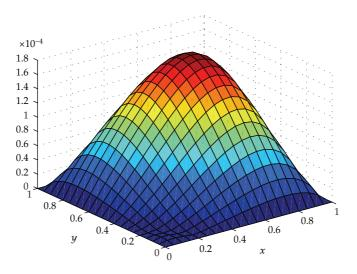


Figure 2: Absolute error at T = 1, h = 0.05, and $\Delta t = 0.05$.

Example 5.2. We consider the following problem:

$$\begin{aligned} \frac{\partial C}{\partial t} &+ \frac{\partial}{\partial x} (C \sin x \sin y) + \frac{\partial}{\partial y} (C \sin x \sin y) - 2 \frac{\partial^2 C}{\partial x^2} - 2 \frac{\partial^2 C}{\partial y^2} \\ &= 2e^{-2t} \sin x \sin y (1 + \cos x \sin y + \sin x \cos y), \quad (x, y, t) \in [0, \pi] \times [0, \pi] \times [0, T], \quad (5.2) \\ C(x, y, 0) &= \sin x \sin y, \quad (x, y) \in [0, \pi] \times [0, \pi], \\ C(x, 0, t) &= C(0, y, t) = 0, \quad (x, \pi, t) = C(\pi, y, t) = 0, \quad t \in [0, T]. \end{aligned}$$

The exact solutions of this test problem are $C(x, y, t) = e^{-2t} \sin x \sin y$; we take T = 2. In this example, we use implicit center finite difference scheme (ICFDS) to compare

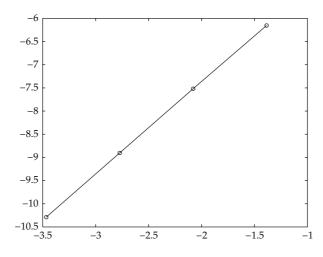


Figure 3: Approximation order of *C* in L^2 norm, Example 5.1.

Table 2: The comparison of SOFDS and ICFDS in different partitions.

The step size in space	max EC (SOFDS)	max EC (ICFDS)	C - U (SOFDS)	C - U (ICFDS)
$h = \pi/10$	1.2324e - 3	5.2935 <i>e</i> – 3	1.8081 <i>e</i> – 3	8.3026 <i>e</i> – 3
$h = \pi/20$	2.8791e - 4	1.2583 <i>e</i> – 3	4.2181e - 4	1.9726 <i>e</i> – 3
$h = \pi/40$	7.1142 <i>e</i> – 5	3.1205e - 4	1.0366e - 4	4.8671e - 4
Rate <i>r</i>	2.04	2.03	2.04	2.03
Bound M_0	0.0119	0.0517	0.0174	0.0810

with second-order finite difference scheme(SOFDS), and the implicit center finite difference scheme in this example is

$$\frac{U_{ij}^{n+1} - U_{ij}^{n}}{\Delta t} + \frac{\sin x_{i+1} \sin y_{j} U_{i+1,j}^{n+1} - \sin x_{i-1} \sin y_{j} U_{i-1,j}^{n+1}}{2h} + \frac{\sin x_{i} \sin y_{j+1} U_{i,j+1}^{n+1} - \sin x_{i} \sin y_{j-1} U_{i,j-1}^{n+1}}{2h} - 2 \frac{U_{i+1,j}^{n+1} - 2U_{ij}^{n+1} + U_{i-1,j}^{n+1}}{h^{2}} - 2 \frac{U_{i,j+1}^{n+1} - 2U_{ij}^{n+1} + U_{i,j-1}^{n+1}}{h^{2}} = 2e^{-2n\Delta t} \sin x_{i} \sin y_{j} (1 + \cos x_{i} \sin y_{j} + \sin x_{i} \cos y_{j}).$$
(5.3)

In Table 2, we compare second-order finite difference scheme and implicit center finite difference Scheme (5.3) in maximum absolute error of solutions and L^2 error at T = 2. We let $\Delta t = h$ in second-order finite difference scheme, and $\Delta t = h^2$ in the implicit center finite difference scheme. In Table 3, we give maximum absolute error, maximum relative error of solutions, and L^2 error at T = 2. Figures 4 and 5 are the pictures of absolute error by employing second-order finite difference scheme, in Figure 4, $h = \pi/20$, $\Delta t = 0.1$, and in Figure 5, $h = \pi/40$, $\Delta t = 0.1$. Figure 6 presents the approximation order of *C* in L^2 norm.

The step sizes in space and time	max EC	max RC	C - U	$ C - U /h^2$
$h = \pi / 10, \Delta t = 0.4$	1.8944 <i>e</i> – 3	1.2227 <i>e</i> – 1	2.9256 <i>e</i> – 3	0.02964
$h = \pi/20, \Delta t = 0.2$	4.8450e - 4	3.4301e - 2	7.4876e - 4	0.03035
$h = \pi/40, \Delta t = 0.1$	1.2189 <i>e</i> – 4	8.5131 <i>e</i> – 3	1.8837e - 4	0.03053

Table 3: The comparison of the maximum absolute error, the maximum relative error, and L^2 error at T = 2.

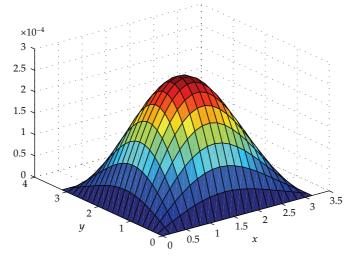


Figure 4: Absolute error when T = 2, $h = \pi/20$, and $\Delta t = 0.1$.

We use two constants: convergence rate r and bound constant M_0 , that is,

$$\|C - U\| = M_0 * h^r, \tag{5.4}$$

which will be obtained by the least square method with error in norm $\|\cdot\|$ [17]. The bound constants in error estimates for our SOFDS scheme are 0.0119 and 0.0174 in the maximum norm and in the L^2 norm, respectively. Meanwhile, the bound constants for the ICFDS scheme are 0.0517 and 0.0810 in the maximum norm and in the L^2 norm, respectively. This shows that the bound constants in error estimates for our SOFDS scheme are much smaller than the ones for the ICFDS scheme even when they have the same order.

In this example, we obtain numerical results of maximum absolute error, maximum relative error, and L^2 error of *C* in Table 3. When grid size is decreasing, maximum absolute error, maximum relative error, and L^2 error of *C* are also decreasing. Those numerical results confirm the theoretical analysis presented in the previous section. This is the example with exact solutions against which we can compare the numerical solution to prove the efficiency and order of accuracy of our algorithm in both the spatial and temporal directions. From Table 3, it is clear that grid size *h* reduces a half, and the computational accuracy increases one magnitude. In order to illustrate that the scheme in this paper is efficient and exercisable, we carry out the implicit center finite difference Scheme (5.3) for the equation. Numerical results are shown in Table 2. From Table 2, we can see that errors of our scheme in different norms for the same spacial step are smaller than the ones of implicit center finite difference Scheme (5.3) in different norms. It is shown from Table 3 that maximum absolute error, maximum relative error, and L^2 error of *C* for each case are second-order accurate in spacial and temporal

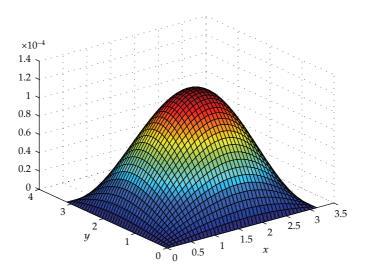


Figure 5: Absolute error when T = 2, $h = \pi/40$, and $\Delta t = 0.1$.

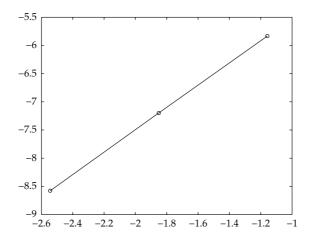


Figure 6: Approximation order of *C* in L^2 norm, Example 5.2.

directions, respectively. This is illustrated by the fact that the ratios of $||C - U||/h^2$ keep roughly a constant as the computational grid is being refined. From Figures 4 and 5, we can intuitively see that the degree of numerical solutions is approximating the exact solutions in different grid points. The slope of the line in Figure 6 is nearly 2, which shows second-order accuracy. This is consistent with the theoretical results.

6. Conclusions

In this paper, we design an efficient second-order finite difference scheme for solving a class of groundwater problem. Theoretically analysis shows that the proposed scheme is unconditionally stable and second-order accurat in time and space. Numerical results given in Section 5 confirm the theoretical results. Compared with standard implicit center finite difference scheme, the second-order finite difference scheme is more accurate.

Acknowledgments

This project is supported by the National Natural Science Foundation of China (no.11071123), the Project of Graduate Education Innovation of Jiangsu Province (no. CXLX12_0388, CXZZ12_0382) and Scientific Research Fund of Zhejiang Provincial Education Department (no. Y201223607).

References

- P. J. Dillon, "An analytical model of contaminant transport from diffuse sources in saturated porous media," Water Resources Research, vol. 25, no. 6, pp. 1208–1218, 1989.
- [2] N.-Z. Sun, "Applications of numerical methods to simulate the movement of contaminants in groundwater," *Environmental Health Perspectives*, vol. 83, pp. 97–115, 1989.
- [3] H. L. Li and J. J. Jiao, "Analytical solutions of tidal groundwater flow in coastal two-aquifer system," Advances in Water Resources, vol. 25, no. 4, pp. 417–426, 2002.
- [4] G. Pelovska, "An improved explicit scheme for age-dependent population models with spatial diffusion," International Journal of Numerical Analysis and Modeling, vol. 5, no. 3, pp. 466–490, 2008.
- [5] P. Wang and Z. Zhang, "Quadratic finite volume element method for the air pollution model," International Journal of Computer Mathematics, vol. 87, no. 13, pp. 2925–2944, 2010.
- [6] Z. Zhang, "Error estimates for finite volume element method for the pollution in groundwater flow," Numerical Methods for Partial Differential Equations, vol. 25, no. 2, pp. 259–274, 2009.
- [7] J. Borggaard, T. Iliescu, and J. P. Roop, "Two-level discretization of the Navier-Stokes equations with r-Laplacian subgridscale viscosity," *Numerical Methods for Partial Differential Equations*, vol. 28, no. 3, pp. 1056–1078, 2012.
- [8] J. J. Miñambres and M. de la Sen, "Application of numerical methods to the acceleration of the convergence of the adaptive control algorithms. The one-dimensional case," *Computers and Mathematics with Applications Part A*, vol. 12, no. 10, pp. 1049–1056, 1986.
- [9] D. Deng and Z. Zhang, "A new high-order algorithm for a class of nonlinear evolution equation," *Journal of Physics A*, vol. 41, pp. 1–17, 2008.
- [10] W. Z. Dai and R. Nassar, "An unconditionally stable finite difference scheme for solving a 3D heat transport equation in a sub-microscale thin film," *Journal of Computational and Applied Mathematics*, vol. 145, no. 1, pp. 247–260, 2002.
- [11] W. Q. Wang, "The alternating segment Crank-Nicolson method for solving convection-diffusion equation with variable coefficient," *Applied Mathematics and Mechanics*, vol. 24, no. 1, pp. 29–38, 2003.
- [12] M. Ganesh and K. Mustapha, "A Crank-Nicolson and ADI Galerkin method with quadrature for hyperbolic problems," *Numerical Methods for Partial Differential Equations. An International Journal*, vol. 21, no. 1, pp. 57–79, 2005.
- [13] Z. Zhang, "An economical difference scheme for heat transport equation at the microscale," Numerical Methods for Partial Differential Equations, vol. 20, no. 6, pp. 855–863, 2004.
- [14] Z. Z. Sun, Numerical Methods for Partial Differential Equations, Science Press, 2005.
- [15] J. F. Lu and Z. Guan, Numerical Methods for Partial Differential Equations, Qinghua University Press, 2003.
- [16] W. Hundsdorfer and J. G. Verwer, Numerical Solution of Time-Dependent Advection-Diffusion-Reaction Equations, vol. 33 of Springer Series in Computational Mathematics, Springer, Berlin, Germany, 2003.
- [17] D. Liang and W. D. Zhao, "An optimal weighted upwinding covolume method on non-standard grids for convection-diffusion problems in 2D," *International Journal for Numerical Methods in Engineering*, vol. 67, no. 4, pp. 553–577, 2006.



Advances in **Operations Research**



The Scientific World Journal







Hindawi

Submit your manuscripts at http://www.hindawi.com



Algebra



Journal of Probability and Statistics



International Journal of Differential Equations





Complex Analysis

International Journal of

Mathematics and Mathematical Sciences





Mathematical Problems in Engineering



Abstract and Applied Analysis

Discrete Dynamics in Nature and Society





Function Spaces



International Journal of Stochastic Analysis

