

### Research Article

## Removal of Cd(II) and Cu(II) from Aqueous Solution by Na<sup>+</sup>-Modified Pisha Sandstone

# Xia Wang<sup>1,2</sup> Yongxing Cui,<sup>1,2</sup> Qi Peng,<sup>1,2</sup> Chenbin Fan,<sup>3</sup> Zhiqin Zhang,<sup>4</sup> and Xingchang Zhang<sup>1</sup>

<sup>1</sup>State Key Laboratory of Soil Erosion and Dryland Farming on the Loess Plateau, Institute of Soil and Water Conservation, Chinese Academy of Sciences and Ministry of Water Resources, Yangling, Shaanxi 712100, China
<sup>2</sup>University of Chinese Academy of Sciences, Beijing 100000, China

<sup>3</sup>Institute of Soil and Water Conservation, Northwest A&F University, Yangling, Shaanxi 712100, China

<sup>4</sup>College of Natural Resource and Environment, Northwest A&F University, Yangling, Shaanxi 712100, China

Correspondence should be addressed to Xingchang Zhang; zhangxc@ms.iswc.ac.cn

Received 4 July 2019; Accepted 10 September 2019; Published 9 March 2020

Academic Editor: Ana Moldes

Copyright © 2020 Xia Wang et al. This is an open access article distributed under the Creative Commons Attribution License, which permits unrestricted use, distribution, and reproduction in any medium, provided the original work is properly cited.

Heavy metals have caused serious environmental issues, which are enriched during open-cast coal mining. It is urgent to develop sustainable remediation materials to protect and restore the contaminated soil and aquifers in mining areas. The feasibility of applying Pisha sandstone (PS) and Na<sup>+</sup>-modified Pisha sandstone (Na-PS) for adsorption of heavy metals was evaluated. Na-PS exhibited maximum Cd(II) and Cu(II) removal rates of 65.9% and 99.8%, respectively, exceeding the corresponding values for PS (8.2% and 1.3%, respectively) in  $1 \times 10^{-3}$  M solution. Efficient heavy metals adsorption occurred in the pH range 5.0–6.0. The adsorption of Cu(II) and Cd(II) on PS and Na-PS was characterized by kinetic models and adsorption isotherms and was well represented by pseudo-second-order kinetics ( $R^2 > 0.99$ ) and the Langmuir and Freundlich isotherm models. The values of the thermodynamic parameters indicated that the interactions were spontaneous endothermic reactions. Binary solutions adsorption isotherms indicated that the linearity of the adsorption amount and initial concentration of Cu(II) and Cd(II) was better in certain ranges and the adsorbents were selective towards Cu(II) rather than Cd(II). Therefore, PSs can be used as excellent adsorbents for Cu(II) and Cd(II) remediation from contaminated surface water.

#### 1. Introduction

Heavy metal contamination in open-cast coal mining areas has attracted great attention due to the serious effect of heavy metal toxicity and water acidification on plants and soil. A number of studies have identified that heavy metals (e.g., Cu and Cd) can be enriched during the process of open-cast coal mining, resulting in serious consequences for the surrounding ecosystems, groundwater, agricultural productivity, and human health [1–3]. The protection and restoration of soils and aquifers contaminated by heavy metals to protect agricultural products and human safety warrant the development of environmentally sustainable technologies.

Heavy metals could be removed in several ways including biosorption, chemical precipitation, electrolysis, adsorption, ultrafiltration, reverse osmosis, and ion exchange from aqueous solutions [4-7]. Among these methods, adsorption has been considered a promising method because this technique is generally easy to operate and cost-effective for the immobilization of heavy metals even at low concentrations [8]. In recent years, many synthetic materials have been developed as adsorbents that provide satisfactory performance for heavy metal removal [9, 10]. However, the overuse of synthetic adsorbents has inevitably brought a series of potential environmental problems [11]. For example, Pádrová et al. [12] found that the industrial synthetic adsorbents (e.g., Nanofer 25 and Nanofer 25S) are toxic to the soil microorganisms. Therefore, natural adsorbents, naturally formed or derived from natural materials with insignificant risks to the environment, have attracted the attention of researchers again due to their

noninvasive properties and low cost [13, 14]. The mineral materials (montmorillonite, kaolinite, goethite, etc.) play an important role in environment as natural scavengers of pollutants from water through both ion exchange and adsorption mechanisms. These mineral materials are great adsorbent materials due to their chemical and mechanical stability, high specific surface area, high cation exchange capacity, layered structure, etc. [15]. In addition, these natural materials can be modified to further promote their metals adsorption capacity by changing their quality and characteristics via different techniques [16-18]. Based on this, there is a distinct tendency to replace the costly activated carbons and ion exchangers with those kinds of mineral materials as adsorption materials to remediate heavy metal pollution. However, mineral resources are limited, and it is particularly important to find more minerals with low cost and environmental-friendly, which have metal binding capacities.

Pisha sandstone (PS) is a type of loose rock composed of thick layers of sandstone, sandy shale, and shale [19]. On the one hand, it has a high cation exchange capacity (45.8 cmol·kg<sup>-1</sup>) and variable charge due to its high iron oxides (18.6%) and aluminum oxides (14.5%) [20, 21]. PS also contains carbonate minerals and aluminosilicate minerals, both of which are considered beneficial for heavy metals removal [22]. On the other hand, a large amount of PS is exposed in mining areas for decades without any further use after coal mining in Northwestern China, which has led to a series of environmental problems such as soil erosion and vegetation degradation [23]. Thus, finding the means to effectively dispose of PSs has also become urgent. Previous studies have found that PS can be mainly used as large-scale soil amendment for agricultural applications in improving soil quality by increasing moisture and nutrientholding capacity, especially for sandy soil [20]. Besides, the special geographical location of PS and its physical and chemical properties make it possible to be a promising natural material in soil remediation of heavy metals. Furthermore, modification of natural materials is often necessary because the adsorption capacity of natural mineral materials to heavy metals (e.g., kaolinite and bentonite) is generally low [24, 25]. Mineral material modification by introducing sodium salt has been reported to be an efficient method to improve the adsorption amount [26]. However, there is little information about using Na<sup>+</sup>-modified Pisha sandstone (Na-PS) to adsorb heavy metals and how environmental factors influence the adsorption process. In addition, it is necessary to study the adsorption properties of PSs about specific heavy metal ions and their adsorption properties in competing ions present in polymetallic systems. Therefore, to verify the rationality usage and effectiveness of PS and Na-PS as adsorbents of heavy metals, it is highly meaningful and feasible to utilize PS and Na-PS to remove Cd(II) and Cu(II) released by open mining and to explore the adsorption mechanisms in both single and binary aqueous solutions. This study may provide a feasible treatment scheme for heavy metal pollution in mining areas.

The objective of this study was to investigate the applicability of PS and Na-PS for the removal of Cd(II) and

Cu(II) ions from aqueous solutions by addressing the following specific objectives: (i) characterize PS and Na-PS; (ii) evaluate PS adsorption capacity and adsorption kinetics for Cd(II) and Cu(II) in monometal or multimetal systems and investigate the effects of environmental factors in the process of adsorption; and (iii) elucidate the mechanisms that are involved in Cd(II) and Cu(II) removal by PSs. The outcomes of the study could lead to environmentally sustainable technologies and provide a reference for the application of PSs as low-cost and noninvasive natural adsorbents for heavy metal removal.

#### 2. Materials and Methods

2.1. Materials. PS powder with a particle size of 16-mesh was acquired from the Jungar Banner of the northern Loess Plateau (latitude 40°10′ to 39°35′ N and longitude 110°35′ to 111°23' E), China. The cation exchange capacity, specific surface area, pH, and clay composition (<0.002 mm) of the PS were 45.8 cmol.kg<sup>-1</sup>, 1.96 m<sup>2</sup>·g<sup>-1</sup>, 9.25, and 15.2%, respectively. To obtain a homotopic sodium form, the PS sample was pretreated with a 3% NaCl solution and left overnight under gentle shaking. After multiple decantation and resuspension steps in fresh electrolyte solution, the sediment was thoroughly washed with deionized water until chloride ions were no longer detected by AgNO<sub>3</sub> addition. Then, the suspended PS was centrifuged, air-dried, and screened through a 16-mesh sieve. All chemicals used in this work were of analytical reagent grade and were utilized without further purification. The chemical composition and morphology of PS and Na-PS were characterized by X-ray diffraction (XRD) using Cu K $\alpha$  radiation (D8 Advance A25, Bruker, Germany) and field emission scanning electron microscopy (FESEM) (S-4800, Hitachi, Japan).

2.2. Adsorption Kinetics. The 1.0 M metal ion solution was prepared and diluted according to the different initial concentrations required. Adsorption experiments were carried out at  $303 \pm 1$  K using the batch technique in the single-component and two-component ion systems. The 25 ml metal ion solutions with initial concentrations ranging from  $1 \times 10^{-3}$  M to  $10 \times 10^{-3}$  M were placed in 50 ml centrifuge tubes with the required dose of PS samples (0.5 g) and shaken at a constant speed (250 rpm) for a specific contact time. The initial pH of the solutions was adjusted to  $5.0 \pm 0.05$  or the required pH value by adding either HNO<sub>3</sub> or NaOH solution to avoid precipitation of metal ions. After shaking, the PS samples were separated through 5 min centrifugation at 4000 rpm and the solutions were filtered by a  $0.45 \,\mu\text{m}$  Millipore filter. In the thermodynamic studies, the adsorption experiment of the PS was carried out in the single systems of Cu(II) or Cd(II) in  $1 \times 10^{-3}$  M under 293, 303, and 313 K, respectively. The Cd(II) and Cu(II) concentrations were analyzed through atomic absorption spectrometry (AAS) (Z2000, Hitachi, Japan) at 324.7 nm and 228.8 nm, respectively, in the residual solutions. The amount  $(q_t)$  and percentage (S%) of adsorption were calculated according to the following equations, respectively:

$$q_t = \frac{(c_o - c_t)V}{m},\tag{1}$$

$$S\% = \frac{c_0 - c_t}{c_t} \times 100,$$
 (2)

where  $q_t$  is the adsorption amount of metal ions at time t (mg·g<sup>-1</sup>),  $c_0$  and  $c_t$  are the initial and time-dependent concentrations of M(II) ions in solution, respectively (mg·L<sup>-1</sup>), *V* is the volume of solution (L), *m* is the weight of the PS sample (g), and S% is the adsorption percentage (%). When *t* is equal to the equilibrium contact time,  $q_e = q_i$ ;  $q_e$  represents the adsorption amount of M(II) at equilibrium, which could be calculated by equation (1).

According to Lagergren [27] and Yuh-Shan [28], the adsorption kinetics and dynamics of Cd(II) and Cu(II) on the PS samples were investigated by using the following pseudo-first-order kinetic equation:

$$\log(q_f - q_t) = \log(q_f) - \frac{k_f t}{2.303}.$$
(3)

The pseudo-second-order kinetic model is expressed as the following equation [29]:

$$\frac{t}{q_t} = \frac{1}{k_s q_s^2} - \frac{t}{q_s}.$$
 (4)

The Elovich model is as follows [30, 31]:

$$q_t = \frac{1}{b} \ln\left(1 + abt\right),\tag{5}$$

where  $k_f$  and  $k_s$  are rate constants  $(g \cdot mg^{-1} \cdot min^{-1})$  for the pseudo-first-order and the pseudo-second-order adsorption, respectively, and *a* and *b* are the constants. The kinetic parameters  $(q_f, k_f, q_s, k_s, a, and b)$  were calculated through the plots of log  $(q_e - q_t)$  vs. *t*,  $t/q_t$  vs. *t*, and  $q_t$  vs. ln *t*.

2.3. Adsorption Equilibrium. The PSs samples adsorption data for the metal ions were analyzed by applying two isotherm models. The Langmuir model is expressed as follows [32]:

$$q_e = \frac{q_0 K_L c_e}{1 + K_L c_e},\tag{6}$$

where  $q_e$  is the equilibrium adsorption capacity (mg·g<sup>-1</sup>) and  $c_e$  is the concentration of metal ions at equilibrium (mg·L<sup>-1</sup>). The constants  $q_0$  (mg·g<sup>-1</sup>) and  $K_L$  (mg·L<sup>-1</sup>) are the characteristics which can be determined from the plot of  $c_e/q_e$  vs.  $c_e$ .

The Freundlich model is as follows [33]:

$$q_e = K_f c_e^{1/n},\tag{7}$$

where  $q_e$  is the equilibrium adsorption capacity (mg·g<sup>-1</sup>) and 1/n is an important Freundlich constant about the surface heterogeneity. The parameters  $K_f$  and n can be calculated from the plot of log  $q_e$  vs. log  $c_e$ .

The Temkin model is as follows [34]:

$$q_e = \frac{RT}{B} \ln (A \times c_e),$$

$$b = \frac{RT}{B},$$
(8)

where *A* and *B* are the Temkin isotherm constant  $(dm^3 \cdot g^{-1})$ and heat of sorption  $(J \cdot mol^{-1})$ , respectively. *R* is the gas constant  $(J \cdot mol^{-1} \cdot k^{-1})$ , *b* is the Temkin isotherm constant linked to the energy parameter, and *T* is the absolute temperature in Kelvin. The parameters *A* and *B* can be calculated through the plot of  $q_e$  vs. ln  $c_e$ .

2.4. Thermodynamic Adsorption. The thermodynamic adsorption parameters were determined from the variations in the thermodynamic equilibrium constant  $K_e$  by using the following equation:

$$\Delta G = -RT \ln K_e,$$

$$\ln K_e = \frac{\Delta S}{R} + \frac{\Delta H}{RT},$$
(9)

where  $K_e$  is determined by plotting  $\ln (q_e/c_e)$  vs.  $q_e$  and extrapolating to zero  $q_e$ . *T* is the absolute temperature (K), *R* is the universal gas constant (8.314 J·mol<sup>-1</sup>·K),  $\Delta G$  is the standard free energy change of ion exchange (J·mol<sup>-1</sup>),  $\Delta H$  is the enthalpy (kJ·mol<sup>-1</sup>), and  $\Delta S$  is the entropy (J·mol<sup>-1</sup>·K). The values of  $\Delta H$  and  $\Delta S$  can be calculated from the slope and intercept by the linear plot of  $\Delta G$  vs. *T*.

2.5. Competitive Adsorption. The adsorption data for Cd(II) and Cu(II) in binary solutions were analyzed using the following ternary equation at adsorption equilibrium:

$$y = a + bx + cz, \tag{10}$$

where *y* is the adsorption capacity  $(\text{mg} \cdot \text{g}^{-1})$ , *x* and *z* are the initial solution concentrations  $(\text{mmol} \cdot \text{L}^{-1})$ , and *a*, *b*, and *c* are constants that were calculated through the experimental data in OriginPro 9.0. We conjecture that *a* is connected with noncompetitive adsorption, and *b* and *c* are competitive parameters associated with the metals' properties.

#### 3. Results and Discussion

3.1. Characterization of PS and Na-PS. The surface morphology and elemental content of PS and Na-PS were determined as shown in Figure 1. The SEM images of the PSs clearly showed that some sheet-like substances existed on the surface of both clays.; Previous studies indicated that these substances are montmorillonite [26]. The XRD patterns indicated the mineral phases, which mainly include quartz, calcite, feldspar, and montmorillonite, as shown in Figure 1(c). The high crystallinity of quartz means that the PSs have high chemical stability. Besides, Figure 1(c) shows the XRD patterns of PSs before and after sodium ion modification. With Na<sup>+</sup>-modified PS, the intensity of most diffraction peaks decreased and the width of the diffraction peaks increased slightly, suggesting that the introduction of

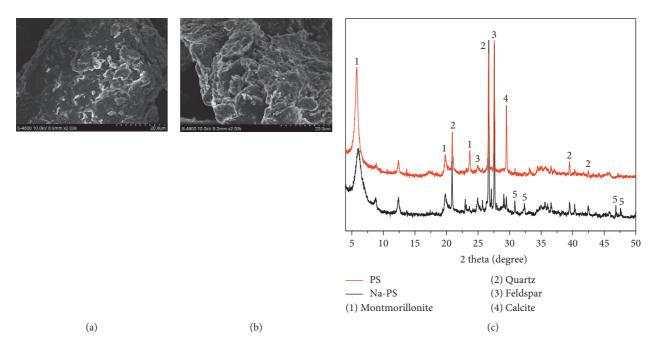


FIGURE 1: Scanning electron microscope images of PS (a) and Na-PS (b) and XRD patterns (c). Note: PS means Pisha sandstone; Na-PS means Pisha sandstone modified with Na<sup>+</sup>.

 $Na^+$  made the crystallization of PS poorer [35, 36]. Furthermore, sodium oxide peaks were clearly detected after modification with  $Na^+$ , indicating that  $Na^+$  was successfully grafted onto the PS adsorbent (Figure 1(c)) [37].

3.2. Effect of pH. pH plays an important role in the surface charge of adsorbents and speciation of heavy metal ions [38, 39]. The effect of the initial pH of the Cd(II) and Cu(II) ion solutions on the PS adsorption capacity was studied by adjusting the initial pH, while keeping other process parameters constant. According to the speciation distribution of the metal ions determined by Medusa software (Hydrochemical Equilibrium-Constant Database, Royal Institute of Technology, Sweden), almost all the copper exists in the Cu(II) form with pH from 1.0 to 5.0 at an initial concentration of  $1 \times 10^{-3}$  M, and for Cd(II) the relevant range is 1.0-8.0. Therefore, the pH dependence of Cd(II) and Cu(II) adsorption was studied at pH values lower than 8 to avoid the uncertainty arising caused by heavy metal precipitation. As shown in Figure 2(a), the adsorption capacity  $(q_e)$  rapidly increased and gradually reached a plateau as the pH further increased. The effect of pH on adsorption was attributed to facilitation or hinderance of electrostatic interactions on the ability of the electric charge density of the surface in aqueous solution. Furthermore, negatively charged active sites can promote Cd(II) and Cu(II) adsorption through the electrostatic attraction between PSs and heavy metal ions [14, 40]. The current results revealed efficient adsorption of heavy metals at pH 5.0-6.0. Regarding the difference in adsorption amounts between PS and Na-PS, the Cd(II) adsorption amount was significantly higher from pH 3.0 to 8.0 in Na-PS than in PS, while the Cu(II) adsorption amount was similar in both materials. There are two

reasons for this phenomenon: (1) Cu(II) has higher affinity than Cd(II), which leads to that Cu(II) is more easily absorbed by PSs than Cd(II) in adsorption systems. (2) PS showed much higher removal rates to Cu(II) (>90%) than to Cd(II) (>60%) in the systems of  $1 \times 10^{-3}$  M Cu(II) and Cd(II). The high removal rates of Cu(II) thus could mask the differences of the adsorption amount of PS and Na-PS to Cu(II). However, the low removal rates of Cd(II) led to large amount of ions in the solution, which can be further absorbed by the new sites from Na<sup>+</sup>-modified PS. This led to the result that the adsorption capacity of Na-PS to Cd (II) was significantly higher than that of PS.

Additionally, the  $\Delta pH$  value ( $\Delta pH = pH_e - pH_{ini}$ ) increased initially and then decreased, indicating that the ion exchange is involved in the adsorptions (Figure 2(b)) [39]. The different initial pH values in M(II) solution significantly (P < 0.001) affected the adsorption characteristics of PS and Na-PS, which indicated that the removal of Cd(II) and Cu(II) was enhanced by a solution pH close to neutral. In fact, PS is widely distributed in the mining area, and the harm of coal mining includes soil and water acidification except for heavy metal pollution. Therefore, the PS is also of a great significance for the regulation of the water acidification.

3.3. Effect of Agitation Time and Kinetics of Adsorption. The adsorption kinetics curve is shown in Figure 3. The increase in the metal adsorption amount was initially rapid reaching above 80% of the equilibrium amount within 5 min but slowed down as the sorption approached equilibrium. The equilibrium times for Cd(II) and Cu(II) were between 60 and 120 min and between 30 and 60 min, respectively, and the reaction time increased with increasing initial

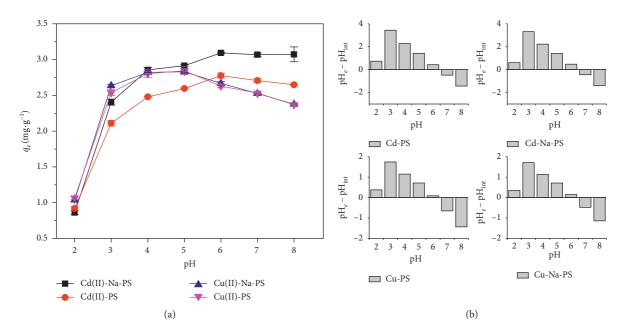


FIGURE 2: Effect of pH on Cd(II) and Cu(II) adsorption on PS and Na-PS. Note: PS means Pisha sandstone; Na-PS means modified Pisha sandstone by Na<sup>+</sup>.

concentration (P < 0.05). Similar observations for Cd(II) adsorption on kaolinite and montmorillonite [33] and Cu(II) adsorption on biochar [41] have been reported. Furthermore, the trend of the kinetic curve was also different between Cd(II) and Cu(II) (Figure 3). The adsorption amount of Cd(II) had a supersaturation point in the first ten minutes for both PS and Na-PS, which could, because of Cd(II), have large hydrated ion radius and weak affinity. During the process, Cd(II) may lose some adsorption sites due to competition with cationic ions  $(Mg^{2+}, Ca^{2+}, H^+, etc.)$ , leading to a decreased adsorption amount until stabilized equilibrium. A similar phenomenon was observed for cadmium removal using brown soil [42]. Therefore, the equilibrium time and the trend of the kinetic curve were influenced by different metals and initial concentration, while Na<sup>+</sup>-modified PS did not influence these properties.

The pseudo-first-order model [27], the pseudo-secondorder model [29], and the Elovich model [30, 31] were used to establish the adsorption kinetic parameters and reflect the kinetic characteristics. The mentioned parameters ( $q_{fb} k_{fb} q_{s}$ ,  $k_s$ , a, and b) were obtained by the linear fitting procedure (Table S1). The Elovich model had no adequate description of the adsorption results about Cd(II) and Cu(II) onto PS and Na-PS due to the low correlation coefficients  $(R^2)$ , especially for Cd(II). The pseudo-first-order and pseudosecond-order kinetics models both had good  $R^2$  value. Taking into account the  $R^2$  values, q, and  $q_{e,exp}$ , the pseudosecond-order model achieved a better fit  $(R^2 > 0.999)$ . The appropriate plots of the pseudo-second-order kinetic model showed that the  $q_e$  values increase with increasing initial concentration (Figure 4) because of the stronger driving force (caused by the higher concentration gradient), which means that the process was controlled by diffusion. The results were consistent with previously reported results

for Cd(II) and Cu(II) adsorption by kaolinite and montmorillonite [36, 43].

3.4. Effect of Initial Cd(II) and Cu(II) Concentration. The effect of the initial concentration of Cd(II) and Cu(II) on the removal of PS (the adsorption rate (S%) and the amount adsorbed  $(q_t)$  at different time intervals) was studied. At initial concentrations of M(II) ions ranging from  $1 \times 10^{-3}$  to  $3 \times 10^{-3}$  M, the S% of Cu(II) was 98.5%, 89.1%, and 78.4%, and that of Cd(II) was 57.7%, 49.2%, and 43.8%, respectively. Moreover, Na-PS had higher adsorption rates of Cu(II) (99.8%, 91.6%, and 81.8%, respectively) and Cd(II) (65.9%, 55.4%, and 48.3%, respectively). PSs had excellent adsorption ability and almost completely removed Cu(II) from aqueous solutions at lower initial concentrations. In addition, the adsorption amount of Cu(II) was similar between PS and Na-PS (Figure 2(a) and Figures 3(c) and 3(d)) for  $c_e$ below 120 mg·L<sup>-1</sup> (P > 0.05) because Cu(II) does not need to acquire extra adsorption sites from Na<sup>+</sup> at low concentrations [44]. As the ion concentration increased, the adsorption amount of Na-PS was obviously enhanced over that of PS. Therefore, in the adsorption process of Na-PS, Cu(II) may be firstly occupied by original binding sites on PS and then used the additional binding sites supplied by Na<sup>+</sup>modified PS.

3.5. Adsorption Isotherm. The equation parameters of the Langmuir, Freundlich, and Temkin models can provide vital information, such as insight into the sorption mechanism and the surface properties and affinity of the sorbent, to optimize the use of adsorbents [45]. These models were applied to the experimental sorption data for PS and Na-PS, and the obtained parameters are exhibited in Table S2 and

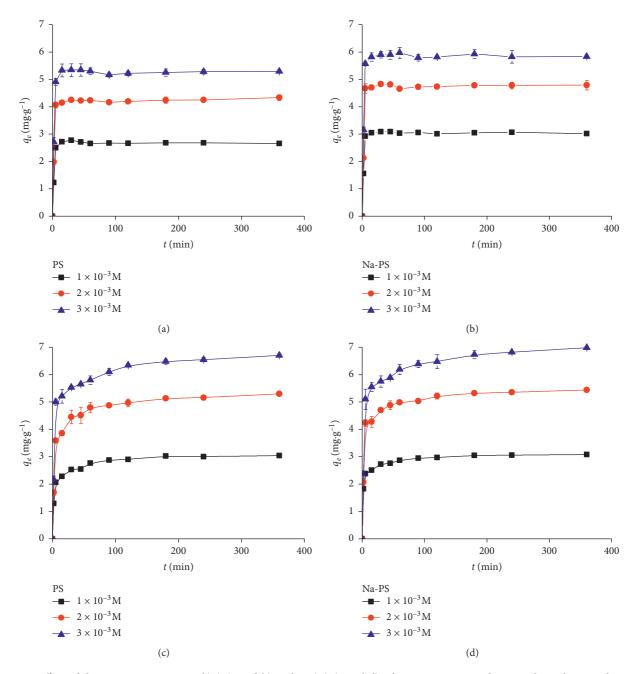


FIGURE 3: Effect of the agitation time on Cd(II) (a and b) and Cu(II) (c and d) adsorption on PS and Na-PS depending on the initial concentration. Note: PS means Pisha sandstone; Na-PS means Pisha sandstone modified with Na<sup>+</sup>.

Figure 5. Fitting the isotherm with the Langmuir model, the maximum adsorption capacities  $(q_m)$  of Cd(II) and Cu(II) were 12.79 and 19.49 mg·g<sup>-1</sup> for PS, respectively. Na<sup>+</sup>-modified PS effectively increased the Cd(II) and Cu(II) sorption amounts (12.81 and 21.37 mg·g<sup>-1</sup>, respectively). The selective adsorption of the PS adsorbents to Cd(II) or Cu(II) was dependent on the electronegativity and the hydrated ionic radius [46]; higher electronegativity and hydrated ionic radius exhibited better metal uptake [47, 48]. In addition, compared with other adsorbents such as kaolinite and bentonite (6.8 and 10.8 mg·g<sup>-1</sup> for Cu(II) and 4.4 and 11 mg·g<sup>-1</sup> for Cd(II), respectively) [24, 25, 41, 49], the PSs

showed superior adsorption capacity to Cd(II) and Cu(II), which further confirmed their attractive potential for applications in adsorption of heavy metals.

In this study, the Langmuir and Freundlich models reproduced the sorption data closely for both PS and Na-PS, with correlation coefficients above 0.95. The exponent 1/n of the Freundlich model fell into the range of 0–1 (0.40–0.50 for Cd(II) and 0.37 for Cu(II)), confirming that the adsorption of Cd(II) and Cu(II) was favored on the PSs [50]. In addition, the Freundlich isotherm model hypothesizes that multilayer adsorption occurs on heterogeneous surfaces and the adsorption amount increases infinitely with increasing

Journal of Chemistry

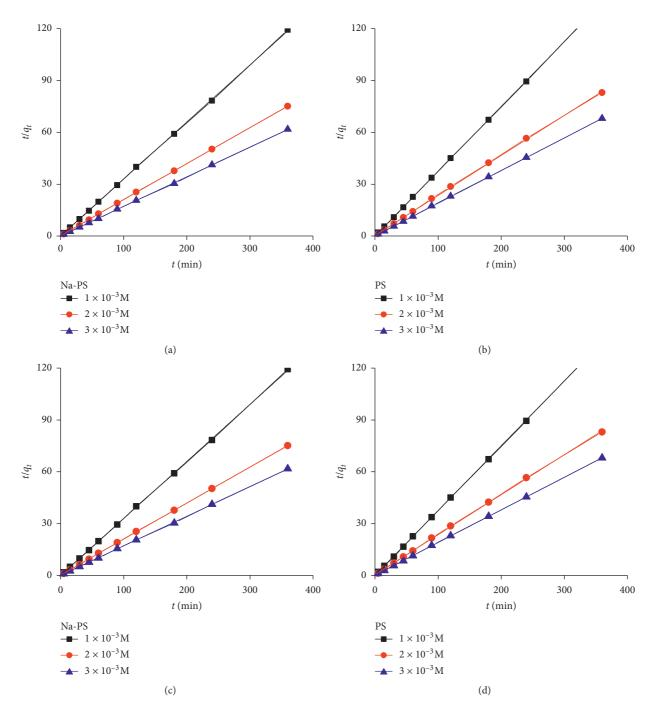


FIGURE 4: Pseudo-second-order plot for the adsorption of Cd(II) (a and b) and Cu(II) (c and d) on PS and Na-PS depending on the initial concentration. Note: PS means Pisha sandstone; Na-PS means Pisha sandstone modified with Na<sup>+</sup>.

concentration [33], whereas the Langmuir model hypothesizes that monolayer adsorption occurs on the homogeneous surface of all identical sites that are energy-spatially independent of the adsorbed quantity [31], which indicates that PS and Na-PS uptake mainly occurred via complex process. The dependence of sorption on the nonlinearity of the sorption isotherms and solution pH was ascribed to a surface complex mechanism, which involved two types of surface hydroxyl groups ( $\equiv$ SsOH and  $\equiv$ SWOH sites) on the clay mineral platelet edges [51]. Furthermore, the Fe<sup>3+</sup> ion in aqueous solution is subsequently hydrolyzed to form FeOOH [52]. The presence of hydroxyl groups on the surface of FeOOH was also an important chemical property during the adsorption process, which influences the complexation between Cu(II) and surface hydroxyl groups [15]. In addition, Figures 1(c) and 2(b) suggest that ion exchange was one of the main mechanisms during the removal of Cd(II) by PS [37, 39]. The high clay mineral component (15.2%) and cation exchange capacity of PS (45.8 cmol·kg<sup>-1</sup>) suggest a high potential of ion exchange [53]. Therefore, the

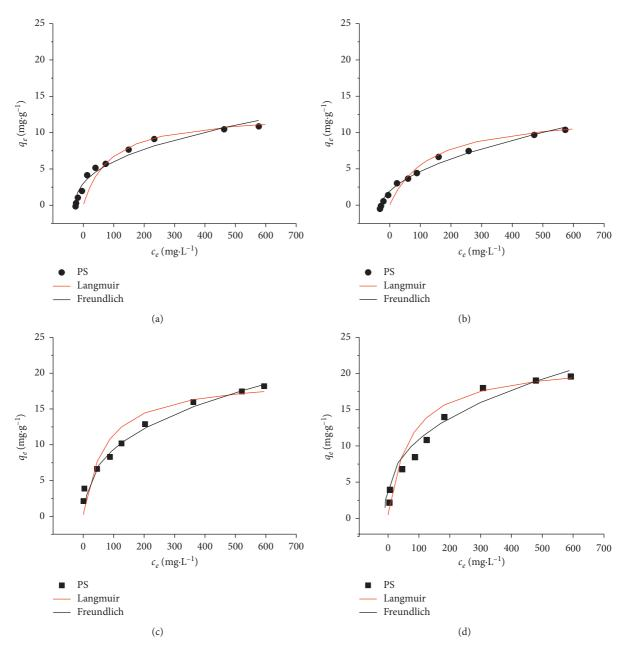


FIGURE 5: Effect of concentration on the adsorption capacity of PS and Na-PS towards Cd(II) (a and b) and Cu(II) (c and d) ions. Note: PS means Pisha sandstone; Na-PS means Pisha sandstone modified with Na<sup>+</sup>.

adsorption mechanism of PSs for adsorption of Cd(II) and Cu(II) generally involved ion exchange and complexes of hydroxyl groups on the surface of PS. Besides, the clay mineral component provided complex surface structure with high specific surface area, which also favored heavy metals adsorption.

3.6. Effect of Temperature. The adsorption of Cd(II) and Cu(II) on PS was also investigated as a function of temperature. The previous results suggested that Na-PS generally exhibits similar behaviors with those of PS because of their similar chemistry, so in this part we only studied the PS.

The adsorption amounts of Cd(II) and Cu(II) at 298 K, 303 K, and 313 K were calculated to obtain the thermodynamic parameters ( $\Delta H$ ,  $\Delta S$ , and  $\Delta G$ ) and predict the nature of adsorption, which were evaluated using the Van't Hoff equation. The free energy change ( $\Delta G$ ) and enthalpy ( $\Delta H$ ) were both negative, indicating a spontaneous exothermic process. The positive  $\Delta S$  value suggested an increase in molecular disorder at higher temperatures (Table 1) [54]. These results were consistent with the adsorption of Cu(II) on goethite and montmorillonite reported by Fang et al. [55]. Additionally, the low positive values of  $\Delta S$ (1.36 J·mol<sup>-1</sup>·K for Cd(II) and 1.00 J·mol<sup>-1</sup>·K for Cu(II)) indicated that Cu(II) has lower randomness at the solid/

#### Journal of Chemistry

TABLE 1: Thermodynamic parameters of Cd(II) and Cu(II) adsorption on PS.

Metal	$\Delta G \; (\text{kJ} \cdot \text{mol}^{-1})$			$\Delta II ( \mathbf{r}  = \alpha^{1-1})$	$A \in (I = a^{1-1} V^{-1})$
	293 K	303 K	313 K	$\Delta H \ (kJ \ mol^{-1})$	$\Delta S (J \cdot mol^{-1} \cdot K^{-1})$
Cd	-429	-526	-548	-0.14	1.36
Cu	-391	-492	-617	-0.32	1.00

Note: PS means Pisha sandstone.

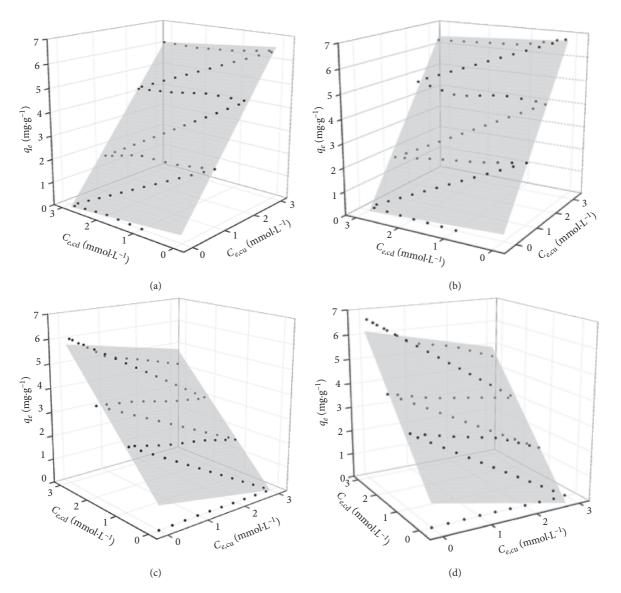


FIGURE 6: Experimentally interpolated (symbols) and calculated (surface) isotherms for sorption in Cd-Cu systems. The adsorption amounts of (a) Cd(II) by PS, (b) Cd(II) by Na-PS, (c) Cu(II) by PS, and (d) Cu(II) by Na-PS, respectively. The *Y*-axis is the individual metal adsorption amount, the *X*-axis is the concentration of Cd(II), and the *Z*-axis is the concentration of Cu(II). PS means Pisha sandstone; Na-PS means Pisha sandstone modified with Na<sup>+</sup>.

solution interface than Cd(II) during the uptake process, which suggested the high affinity of the adsorbent for the two adsorbed species [56].

3.7. Competitive Adsorption. The simultaneous adsorption of Cd(II) and Cu(II) on PS or Na-PS was conducted to determine the interactive effect of varying concentrations

 $(q_e)$  of the given metal ions on each other. Representative adsorption data obtained for the Cu-Cd system are presented in Figures 6(a)–6(d), 7(a)–7(d), and Table 2 in two different forms: 3D and 2D. On the three-dimensional adsorption isotherm surfaces, the adsorption capacity at equilibrium of Cd(II) or Cu(II) (mg·g<sup>-1</sup>) (*z*-axis) was plotted as a function of the initial solution concentrations of Cd(II) and Cu(II) (mmol·L<sup>-1</sup>) in the liquid phase (*x*- and *y*-axis). As

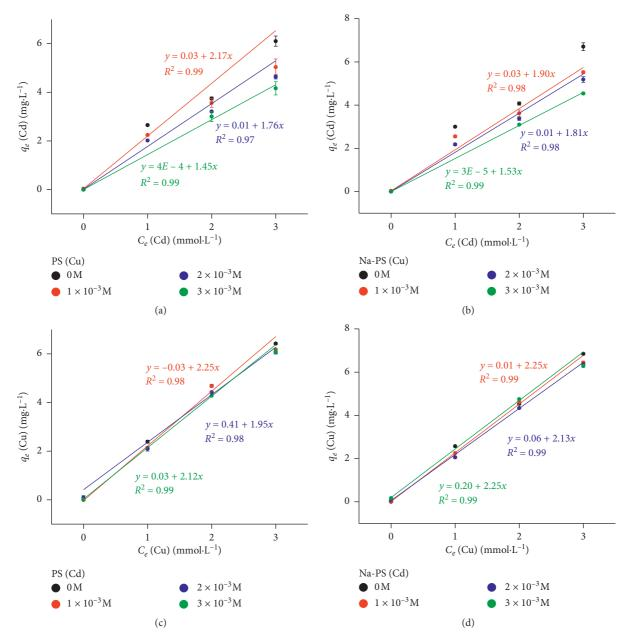


FIGURE 7: Influence of different concentrations of Cu(II) on the adsorption amount of Cd (II) on PS and Na-PS. Note: PS means Pisha sandstone; Na-PS means Pisha sandstone modified with Na<sup>+</sup>.

TABLE 2: Parameters for the competitive solution of Cd(II) and Cu(II) on PS and Na-PS.

Metal	Material	а	b	С	$R^{2}$
Cd	PS	0.80	1.61	-0.30	0.97
Cu	Na-PS	0.94	1.75	-0.41	0.98
Cu	PS	0.35	-0.16	2.07	0.99
Cu	Na-PS	0.30	-0.11	2.16	0.99

Note: PS means Pisha sandstone; Na-PS means Pisha sandstone modified with  $Na^+$ .

shown in the 3D graphs (Figures 6(a)-6(d)), a bivariate quadratic equation well described the relationship between the heavy metal adsorption amount of the PSs and the initial concentration of Cd(II) and Cu(II) in binary solution

(the correlation coefficients were all above 0.97) (Table 2), indicating that the two ions are under a linear competitive relationship. To provide a meaningful comparison between experimental sets, the obtained competitive isotherms for the relationship between  $q_e$  and  $c_e$  were presented in 2D graphs showing the distribution of both competitive ions at equilibrium. In the 2D graphs (Figures 7(a) and 7(b)), an increase in Cu(II) concentration (fitted straight line) caused a decrease in the uptake of Cd(II) (downward slope). With increased Cu(II) concentration (from  $1 \times 10^{-3}$  M to  $3 \times 10^{-3}$  M), the adsorption capacity of the PS towards Cd(II) decreased by 17%, 24%, and 32% in  $3 \times 10^{-3}$  M Cd(II) solution. The concentration of Cd(II) had no obvious influence (P > 0.05) on the adsorption of Cu(II) by PS and Na-PS (Figures 7(c) and 7(d)). Therefore, the adsorption isotherms for binary solutions indicated that Cu(II) and Cd(II) have significant linear competition within a certain concentration range, and Cu(II) has a greater influence on the adsorption amount of Cd(II), while Cd(II) has very little influence on Cu(II).

#### 4. Conclusions

PS and Na-PS demonstrated the efficient adsorption of Cd(II) and Cu(II) in their respective monometal systems and high selectivity for Cu(II) in the multimetal system. The results suggested that Na-PS generally exhibits similar behaviors with those of PS because of their similar chemistry, except for the higher adsorption amounts. The adsorption of Cd(II) and Cu(II) on the adsorbents takes place through sufficiently strong exothermic interactions accompanied by entropy and Gibbs energy changes and is dominated by a cation exchange and complexes of hydroxyl groups mechanism. In general, the PSs exhibited potential applications as great adsorbents for Cu(II) and Cd(II) removal from aqueous medium, especially in low concentration. The study proved the application potential of PS, a naturally abundant material, as a cost-effective and ecofriendly heavy metals adsorbent in remediation of heavy metal and water acidification.

#### **Data Availability**

The data used to support the findings of this study are available from the corresponding author upon request.

#### **Conflicts of Interest**

The authors declare no conflicts of interest.

#### **Authors' Contributions**

Xia Wang and Yongxing Cui contributed equally to this work.

#### Acknowledgments

This research was funded by the State Key Research and Development Plan Project (2017YFC0504504) and Science and Technology Service Network Initiative (KFJ-STS-ZDTP-012).

#### **Supplementary Materials**

The supplemental information includes additional tables showing the kinetic parameters of Cd(II) and Cu(II) adsorption on PS and Na-PS. (*Supplementary Materials*)

#### References

- Y. Hu, D. Wang, L. Wei, and B. Song, "Heavy metal contamination of urban topsoils in a typical region of Loess Plateau, China," *Journal of Soils and Sediments*, vol. 14, no. 5, pp. 928–935, 2014.
- [2] Y. Huang, X. Kuang, Y. Cao, and Z. Bai, "The soil chemical properties of reclaimed land in an arid grassland dump in an

opencast mining area in China," *RSC Advances*, vol. 8, no. 72, pp. 41499–41508, 2018.

- [3] J.-T. Li, Z.-W. Liang, P. Jia et al., "Effects of a bacterial consortium from acid mine drainage on cadmium phytoextraction and indigenous soil microbial community," *Plant and Soil*, vol. 415, no. 1-2, pp. 347–358, 2017.
- [4] T. Mohammadi, A. Moheb, M. Sadrzadeh, and A. Razmi, "Modeling of metal ion removal from wastewater by electrodialysis," *Separation and Purification Technology*, vol. 41, no. 1, pp. 73–82, 2005.
- [5] A. Dabrowski, Z. Hubicki, P. Podkościelny, and E. Robens, "Selective removal of the heavy metal ions from waters and industrial wastewaters by ion-exchange method," *Chemo-sphere*, vol. 56, no. 2, pp. 91–106, 2004.
- [6] H. Chen, J. Xu, W. Tan, and L. Fang, "Lead binding to wild metal-resistant bacteria analyzed by ITC and XAFS spectroscopy," *Environmental Pollution*, vol. 250, pp. 118–126, 2019.
- [7] C. Duan, L. Fang, C. Yang, W. Chen, Y. Cui, and S. Li, "Reveal the response of enzyme activities to heavy metals through in situ zymography," *Ecotoxicology and Environmental Safety*, vol. 156, pp. 106–115, 2018.
- [8] F. Fu and Q. Wang, "Removal of heavy metal ions from wastewaters: a review," *Journal of Environmental Management*, vol. 92, no. 3, pp. 407–418, 2011.
- [9] S. C. N. Tang, I. M. C. Lo, and M. S. H. Mak, "Comparative study of the adsorption selectivity of Cr(VI) onto cationic hydrogels with different functional groups," *Water, Air, & Soil Pollution*, vol. 223, no. 4, pp. 1713–1722, 2012.
- [10] H. Wang, Q.-W. Chen, J. Chen, B.-X. Yu, and X.-Y. Hu, "Carboxyl and negative charge-functionalized superparamagnetic nanochains with amorphous carbon shell and magnetic core: synthesis and their application in removal of heavy metal ions," *Nanoscale*, vol. 3, no. 11, pp. 4600–4603, 2011.
- [11] P. Biswas and C.-Y. Wu, "Nanoparticles and the environment," *Journal of the Air & Waste Management Association*, vol. 55, no. 6, pp. 708–746, 2005.
- [12] K. Pádrová, O. Maťátková, M. Šiková et al., "Mitigation of Fe<sup>0</sup> nanoparticles toxicity to *Trichosporon cutaneum* by humic substances," *New Biotechnology*, vol. 33, no. 1, pp. 144–152, 2016.
- [13] A. Bourliva, K. Michailidis, C. Sikalidis, A. Filippidis, and M. Betsiou, "Adsorption of Cd(II), Cu(II), Ni(II) and Pb(II) onto natural bentonite: study in mono- and multi-metal systems," *Environmental Earth Sciences*, vol. 73, pp. 5435– 5445, 2015.
- [14] S. He, Y. Li, L. Weng et al., "Competitive adsorption of Cd<sup>2+</sup>, Pb<sup>2+</sup> and Ni<sup>2+</sup> onto Fe<sup>3+</sup>-modified argillaceous limestone: influence of pH, ionic strength and natural organic matters," *Science of The Total Environment*, vol. 637-638, pp. 69–78, 2018.
- [15] R. E. Grim, *Clay Mineralogy*, McGraw-Hill, New York, NY, USA, 2nd edition, 1968.
- [16] K. Ohtsuka, Y. Hayashi, and M. Suda, "Microporous zirconiapillared clays derived from three kinds of zirconium polynuclear ionic species," *Chemistry of Materials*, vol. 5, no. 12, pp. 1823–1829, 1993.
- [17] E. Álvarez-Ayuso and A. Garćia-Sánchez, "Removal of heavy metals from waste waters by natural and Na-exchanged bentonites," *Clays and Clay Minerals*, vol. 51, no. 5, pp. 475–480, 2003.
- [18] G. E. Christidis, P. W. Scott, and A. C. Dunham, "Acid activation and bleaching capacity of bentonites from the islands

of Milos and Chios, Aegean, Greece," Applied Clay Science, vol. 12, no. 4, pp. 329–347, 1997.

- [19] Y. Wang, Y. Wu, and Q. Kou, "Definition of arsenic rock zone borderline and its classification," *Science of Soil and Water Conservation*, vol. 5, pp. 14–18, 2007.
- [20] Q. Zhen, J. Zheng, H. He, F. Han, and X. Zhang, "Effects of Pisha sandstone content on solute transport in a sandy soil," *Chemosphere*, vol. 144, pp. 2214–2220, 2016.
- [21] D. A. Stanton and R. D. T. Burger, "Availability to plants of zinc sorbed by soil and hydrous iron oxides," *Geoderma*, vol. 1, no. 1, pp. 13–17, 1967.
- [22] P. Sipos, T. Németh, V. K. Kis, and I. Mohai, "Sorption of copper, zinc and lead on soil mineral phases," *Chemosphere*, vol. 73, no. 4, pp. 461–469, 2008.
- [23] Z. Huo, M.-A. Shao, and R. Horton, "Impact of gully on soil moisture of shrubland in wind-water erosion crisscross region of the Loess Plateau," *Pedosphere*, vol. 18, no. 5, pp. 674–680, 2008.
- [24] G. S. Sen and K. G. Bhattacharyya, "Immobilization of Pb(II), Cd(II) and Ni(II) ions on kaolinite and montmorillonite surfaces from aqueous medium," *Journal of Environmental Management*, vol. 87, no. 1, pp. 46–58, 2008.
- [25] K. G. Bhattacharyya and S. S. Gupta, "Kaolinite, montmorillonite, and their modified derivatives as adsorbents for removal of Cu(II) from aqueous solution," *Separation and Purification Technology*, vol. 50, no. 3, pp. 388–397, 2006.
- [26] C. Chen, H. Liu, T. Chen, D. Chen, and R. L. Frost, "An insight into the removal of Pb(II), Cu(II), Co(II), Cd(II), Zn(II), Ag(I), Hg(I), Cr(VI) by Na(I)-montmorillonite and Ca(II)montmorillonite," *Applied Clay Science*, vol. 118, pp. 239–247, 2015.
- [27] S. Lagergren, "Zur theorie der sogenannten adsorption gelöster stoffe," Kungliga Svenska Vetenskapsakademiens. Handlingar, vol. 24, pp. 1-39, 1898.
- [28] H. Yuh-Shan, "Citation review of lagergren kinetic rate equation on adsorption reactions," *Scientometrics*, vol. 59, no. 1, pp. 171–177, 2004.
- [29] Y. Ho and G. Mckay, "The kinetics of sorption of divalent metal ions onto sphagnum moss peat," *Water Research*, vol. 34, no. 3, pp. 735–742, 2000.
- [30] S. Roginsky, "An equation for the kinetics of activated adsorption," *Nature*, vol. 134, no. 3398, p. 935, 1934.
- [31] W. Plazinski, W. Rudzinski, and A. Plazinska, "Theoretical models of sorption kinetics including a surface reaction mechanism: a review," *Advances in Colloid and Interface Science*, vol. 152, no. 1-2, pp. 2–13, 2009.
- [32] I. Langmuir, "The adsorption of gases on plane surfaces of glass, mica and platinum," *Journal of the American Chemical Society*, vol. 40, no. 9, pp. 1361–1403, 1918.
- [33] H. M. F. Freundlich, "Über die adsorption in lösungen," Zeitschrift für Physikalische Chemie, vol. 57, no. 1, pp. 385– 470, 1907.
- [34] C. Aharoni and D. L. Sparks, "Kinetics of soil chemical reactions-a theoretical treatment," in *Rates of Soil Chemical Processes*, Vol. 27, Soil Science Society of America, Madison, WI, USA, 1991.
- [35] M. K. Doula, "Synthesis of a clinoptilolite-Fe system with high Cu sorption capacity," *Chemosphere*, vol. 67, no. 4, pp. 731–740, 2007.
- [36] S. Gupta and K. Bhattacharyya, "Removal of Cd(II) from aqueous solution by kaolinite, montmorillonite and their poly(oxo zirconium) and tetrabutylammonium derivatives," *Journal of Hazardous Materials*, vol. 128, no. 2-3, pp. 247–257, 2006.

- [37] G. K. Williamson and R. E. Smallman, "III. Dislocation densities in some annealed and cold-worked metals from measurements on the X-ray debye-scherrer spectrum," *Philosophical Magazine*, vol. 1, no. 1, pp. 34–46, 1956.
- [38] J.-H. Park, Y. S. Ok, S.-H. Kim et al., "Competitive adsorption of heavy metals onto sesame straw biochar in aqueous solutions," *Chemosphere*, vol. 142, pp. 77–83, 2016.
- [39] D. Kołodyńska, R. Wnętrzak, J. J. Leahy, M. H. B. Hayes, W. Kwapiński, and Z. Hubicki, "Kinetic and adsorptive characterization of biochar in metal ions removal," *Chemical Engineering Journal*, vol. 197, pp. 295–305, 2012.
- [40] G. Sheng, J. Li, D. Shao et al., "Adsorption of copper(II) on multiwalled carbon nanotubes in the absence and presence of humic or fulvic acids," *Journal of Hazardous Materials*, vol. 178, no. 1–3, pp. 333–340, 2010.
- [41] B. Chen, Z. Chen, and S. Lv, "A novel magnetic biochar efficiently sorbs organic pollutants and phosphate," *Bioresource Technology*, vol. 102, no. 2, pp. 716–723, 2011.
- [42] J. F. Liu, C. H. Cao, Y. C. Jiang, and Y. Z. Li, "Preliminary study on the dynamics of competitive adsorption of heavy metal ions in soils I. The rules and competitive coefficients in competitive adsorption dynamics," *Soil and Fertilizer in China*, vol. 2, pp. 30–101, 2000, in Chinese.
- [43] K. G. Bhattacharyya and S. S. Gupta, "Influence of acid activation on adsorption of Ni(II) and Cu(II) on kaolinite and montmorillonite: kinetic and thermodynamic study," *Chemical Engineering Journal*, vol. 136, no. 1, pp. 1–13, 2008.
- [44] M. Jalali and N. A. Mohammad Zinli, "Effects of common ions on Zn sorption in some calcareous soils of western Iran," *Pedosphere*, vol. 22, no. 2, pp. 190–200, 2012.
- [45] Y. S. Ho, J. F. Porter, and G. Mckay, "Equilibrium isotherm studies for the sorption of divalent metal ions onto peat: copper, nickel and lead single component systems," *Water, Air, and Soil Pollution*, vol. 141, no. 1–4, pp. 1–33, 2002.
- [46] C. Zhu, X. Dong, Z. Chen, and R. Naidu, "Adsorption of aqueous Pb(II), Cu(II), Zn(II) ions by amorphous tin(VI) hydrogen phosphate: an excellent inorganic adsorbent," *International Journal of Environmental Science and Technology*, vol. 13, no. 5, pp. 1257–1268, 2016.
- [47] S. Malamis and E. Katsou, "A review on zinc and nickel adsorption on natural and modified zeolite, bentonite and vermiculite: examination of process parameters, kinetics and isotherms," *Journal of Hazardous Materials*, vol. 252-253, pp. 428-461, 2013.
- [48] H. S. Ibrahim, T. S. Jamil, and E. Z. Hegazy, "Application of zeolite prepared from Egyptian kaolin for the removal of heavy metals: II. Isotherm models," *Journal of Hazardous Materials*, vol. 182, no. 1–3, pp. 842–847, 2010.
- [49] Ö. Yavuz, Y. Altunkaynak, and F. Güzel, "Removal of copper, nickel, cobalt and manganese from aqueous solution by kaolinite," *Water Research*, vol. 37, no. 4, pp. 948–952, 2003.
- [50] S. Veli and B. Alyüz, "Adsorption of copper and zinc from aqueous solutions by using natural clay," *Journal of Hazardous Materials*, vol. 149, no. 1, pp. 226–233, 2007.
- [51] M. Inyang, B. Gao, Y. Yao et al., "Removal of heavy metals from aqueous solution by biochars derived from anaerobically digested biomass," *Bioresource Technology*, vol. 110, pp. 50– 56, 2012.
- [52] L. Song and S. Zhang, "Formation of α-Fe<sub>2</sub>O<sub>3</sub>/FeOOH nanostructures with various morphologies by a hydrothermal route and their photocatalytic properties," *Colloids and Surfaces A: Physicochemical and Engineering Aspects*, vol. 348, no. 1–3, pp. 217–220, 2009.

- [53] B. Baeyens and M. H. Bradbury, "A mechanistic description of Ni and Zn sorption on Na-montmorillonite part I: titration and sorption measurements," *Journal of Contaminant Hydrology*, vol. 27, no. 3-4, pp. 199–222, 1997.
- [54] P. T. Landsberg, "Is equilibrium always an entropy maximum?" *Journal of Statistical Physics*, vol. 35, no. 1-2, pp. 159–169, 1984.
- [55] L. Fang, Q. Huang, X. Wei et al., "Microcalorimetric and potentiometric titration studies on the adsorption of copper by extracellular polymeric substances (EPS), minerals and their composites," *Bioresource Technology*, vol. 101, no. 15, pp. 5774–5779, 2010.
- [56] C. O. Ijagbemi, M.-H. Baek, and D.-S. Kim, "Montmorillonite surface properties and sorption characteristics for heavy metal removal from aqueous solutions," *Journal of Hazardous Materials*, vol. 166, no. 1, pp. 538–546, 2009.