

Research Article

Investigation on Mechanical Durability Properties of High-Performance Concrete with Nanosilica and Copper Slag

Raj Kumar,¹ Suganya Natarajan,² Rahul Singh,³ Vinod Singh Rajput,³ Ganesh Babu Loganathan,⁴ Sanjeev Kumar,⁵ T. Sakthi,⁶ and Akter Meem Mahseena⁰

¹Department of Mechanical Engineering, Swami Keshvanand Institute of Technology, Management and Gramothan, Jaipur, Rajasthan 302017, India

²Department of Civil Engineering, Sri Sairam Engineering College, -600 044, Chennai, Tamil Nadu, India

³Department of Mechanical Engineering, Engineering College, Nowgong, Madhya Pradesh 471201, India

⁴Department of Mechatronics, Faculty of Engineering, Tishk International University-Erbil, Kurdistan Region 44001, Iraq

⁵Department of Civil Engineering, Graphic Era Deemed to Be University, Bell Road, Clement Town, 248002 Dehradun,

⁶Department of Mechanical Engineering, National Engineering college, KR, Kovilpatti, Nagar, Tamil Nadu, India

⁷Department of Electrical and Electronic Engineering, Daffodil International University, Ashulia, Savar, Dhaka-1207, Bangladesh

Correspondence should be addressed to Akter Meem Mahseena; mahseena33-919@diu.edu.bd

Received 26 March 2022; Revised 28 June 2022; Accepted 18 July 2022; Published 24 August 2022

Academic Editor: Runwei Mo

Copyright © 2022 Raj Kumar et al. This is an open access article distributed under the Creative Commons Attribution License, which permits unrestricted use, distribution, and reproduction in any medium, provided the original work is properly cited.

Mineral admixtures are frequently utilized as cement substitution materials in high-performance concrete (HPC), and so many studies have explored the influence of mineral admixtures on the rheological behavior of HPC. Investigations were done to examine the impact of nanosilica less than 100 nm on HPC by substituting copper slag at a fixed substitution of forty percent for fine aggregate. Concrete samples were cast by substituting cement with nanosilica at (0.5, 1, 1.5, 2, 2.5, and 3) percentages. Examinations on mechanical properties and durability were done on specimens. The above tests demonstrated an increase in water demand because of the increase in the nanosilica substitution percentage. Mechanical and durability properties were improved at a larger rate with the incorporation of nanosilica. The outcomes indicated that colloidal nanosilica is an effective material that enhances the microstructure and acts as a catalyst for pozzolanic activity. The incorporation of nanosilica improves the strength up to two percentage substitution level.

1. Introduction

HPC on the other hand is a concrete that is proved to give good strength as well as good durability. HPC has been generally utilized across the globe for the past thirty years. Compressive strength might differ from 50 to 200 MPa. Notwithstanding strength requisites, durability properties are essential in producing high-performance concrete. Consequently, it is important to utilize large amounts and worth resources to convene up above prerequisites. Aggregates comprise around 70 to 80 per cent of the volume of the concrete, and thus, there is fast growth in the utilization of normal aggregate worldwide. The industrialization has prompted the creation of tremendous waste materials and side effects that leads to ecological issues. Hence, there is a vital requirement to discover and use substitute materials for aggregates by using waste materials and results utilizing no characteristics change that prompts a maintainable and better environment alongside specialized benefits. There is an enhancement in strength property of HPC while mineral admixtures are utilized since fractional replacement to concrete because of fortifying of the interfacial transition zone. These days, the utilization of nanomaterials in concrete is acquiring significance attributable to their improved property in the hardened and non-hardened conditions of concrete because of its particular superficial region. The

Uttarakhand, India

materials utilized in nanosize are nanosilica, nano-TiO₂, nano-Fe₂O₃, nano-Al₂O₃, and carbon nanotubes/strands. Among all the nanomaterials, nanosilica is the most generally used material in concrete due to pore filling impact [1]. A limited quantity of nanosilica, typically at 0 to 5 percentage substitution, is sufficient for enhancement in HPC. The addition of nanosilica speeds up the hydration cycle and responds with (CaOH2), creates more amounts of (C-S-H), and improves the mechanical properties. Cement combined with nanosilica brings a compact microstructure with a smaller quantity of calcium hydroxide crystals. Pozzolanic reactivity is faster in concrete when nanosilica is added up to three percentages. Substitution of nanosilica in concrete resulted in increased mechanical properties [2-5] and development in tensile strength [6] and improvement in abrasion resistance compared to conventional concrete to a significant stage. Research on permeability properties of nanosilica concrete proved that there is a decrease in absorption properties compared to conventional concrete [2, 6]. Substitution of nanosilica with GGBS resulted in prolonged hydration speed [7]. The increase of nanosilica content in concrete revealed decreased chloride particle entrance. Nanosilica addition worked on the compressive strength because of the speed increase of hydration [8–10]. The high amount of waste glass powder with nanosilica is made conceivable in concrete [11]. The adverse consequences of sludge inclusion in setting time and mortar strength provisions could be repaid by utilizing nanoparticles [12, 13]. The inclusion of nanoparticles could increase the strength of concrete by 15 to 20 percentages [14]. Additionally, nanosilica particles work on exhibition sludge combinations in tile creation with a decrease in water assimilation and expansion to wear [15]. The $(CaOH_2)$ formed at some point in hydration to form added (C-S-H) gel. In this manner, nanosilica goes about as the focus of nucleation because of its high surface region, hence speeding up the hydration [16]. Likewise, expanding how much nanosilica brings about agglomeration forestalling the uniform appropriation of nanosilica particles inside the mortar because of its high explicit surface energies. In this manner, the enhancement of mechanical properties is diminished by increasing the nanosilica content. Nanosilica could absorb other Ca⁺² particles and reduce the convergence of calcium particles, speeding up the disintegration of C₃S, which expands the pace of hydration successfully [17]. Adding colloidal nanosilica is more straightforward and effective than incorporating powdered content [18, 19]. The vast majority of examinations reduced the investigation of the properties of substitution of nanosilica in concrete. A couple of exploration was completed to decide concrete's mechanical properties and porousness with nanosilica. Numerous analysts announced extraordinary and incongruous ideal amounts of nanosilica alongside a few strange impacts, which need a lot of fixations in additional exploration [1, 11–17]. The ideal amount of nanosilica should show up for every material separately. The usage of waste produced from industry is the major challenge confronted today because of the removal cost and potential contamination issue. The above issue can be resolved or even disposed of alongside the accomplishment

of asset protection, assuming that it is proficiently utilized. Fayalite slag is a derivative acquired during the refining process of copper. Fayalite slag tracks down its utilization in sandblasting, cutting devices, rail line counterweight, blacktop asphalt, and concrete [20]. Many kinds of exploration were done to concentrate on the conceivable outcomes of utilizing waste materials as fractional/complete substitution of concrete [21]. The utilization of copper slag as a replacement for fine aggregates further develops strength and durability parameters at similar usefulness. At the same time, superplasticizer is a vital fixing in HPC prepared by copper slag to give great functionality and better consistency. The utilization of Fayalite slag in concrete clinker formation and the impacts of copper slag on the properties of concrete have been examined by numerous analysts [22-24]. A few works detailed the mechanical properties of concrete prepared using fayalite slags substitution for sand, and crushed stones show more development than ordinary cement [25-27]. For each huge load of copper delivered, roughly 2.2 to 3 tons of slags were created according to a logical estimate. According to the review in 2010, copper slag creation was assessed by around 30 tons everywhere. Copper slag is a throwaway material that gives probable, natural, specialized, and financial advantages in concrete and cement.

Improvement of nanosilica based on HPC is relied upon to decrease cement utilization meant for environment conservation and economic benefits [1]. Even though there is not much information on adding nanoparticles in concrete, less consideration has been made on the importance of nanosilica in concrete. Additionally, it creates an interest in concrete innovation and is relied upon to work on the mechanical properties. The impact of copper slag as a partial substitution for sand on high-performance concrete was examined by different researchers [25-27]. As a primer work, an ideal amount of copper slag to be utilized in the research was examined and found as forty percentage substitutions is the perfect material for fine aggregate substitution. Here, the examination is reached out to explore the impact of the addition of nanosilica on HPC at consistent slump where copper slag is consolidated as a fractional substitution.

2. Materials

OPC 53 grade was utilized, and the specific gravity of the same is 3.15. River sand with a specific gravity of 2.67 and fineness modulus of 2.92 was utilized, and copper slag was used as a substitution material. The chemical properties of copper slag are displayed in Table 1. Polycarboxylic etherbased superplasticizer with a specific gravity of 1.09 and pH more noteworthy than 6. Chloride concentration under 0.25 percentage was utilized in this research. Colloidal nanosilica have a specific gravity 1.32, and pH 9.5 was used. Standard consistency and setting time tests were performed in concrete with nanomaterials at different substitution levels. XRD investigation of nanosilica has shown that a wide summit shifted between 15° and 30° was acquired by mixtures in nanostructure and amorphous nature shown in Figure 1.

TABLE 1: Chemical properties of copper slag, cement, and nanosilica.

Materials	Weight (percentage)
Silicon dioxide	26.72
Aluminum oxide	0.25
Ferric oxide	69.33
Calcium oxide	0.16
Sodium carbonate	0.6
Manganese oxide	0.25
Copper oxide	1.3
Titanium dioxide	0.5
Specific gravity (cement)	3.11
Initial setting (cement)	30 minutes
Final setting time (cement)	450 minutes
Specific surface area (m ² /gm) (nanosilica)	206
pH value (nanosilica)	4.3
Silica content (nanosilica)	99.9
Carbon content (nanosilica)	0.08




FIGURE 1: SEM of nanosilica.

2.1. Experimental Study. The experimental study is divided into two stages; initially, the percentage of copper slag is optimized with water-reducing admixtures. These cement matrix cubes of $70 \times 70 \times 70$ mm were cast with copper slag substitution of 0, 10, 20, 30, 40, and 50 percentages by weight of fine aggregate. Due to the lower water binder ratio, cement mortar cubes with superplasticizer results were improved than cubes without superplasticizer. Based on compressive strength, the ideal substitution of copper slag used for fine aggregate is 40%. The second stage of the study involves the study of the impact of nanosilica substitution for cement in mortar cubes. For this study, mortar cube of $70 \times 70 \times 70$ mm was cast by stable 40% of copper slag as substitution and nanosilica of 0.5, 1, 1.5, 2, and 2.5 and percentage by weight of cement with w/b 0.32 and constant rate of superplasticizer of 0.5 percentage. The cast cubes were tested for compressive strength at 3, 7, 28, 56, and 90 days.

Further, ACI [27] technique for mix proportioning was taken to show up at the orientation mix extent for M60 grade of concrete. Seven mixes of concrete at various doses of colloidal nanosilica N0, N0.5, N1, N1.5, N2, N2.5, and N3 correspondingly (0, 0.5, 1, 1.5, 2, 2.5, and 3) weight fraction of cement were ready for workability between twentyfive to fifty mm with forty percentage substitution. The w/ b proportion for all mix replacements was reserved at 0.32. The water-reducing admixture content was changed in each mix with the goal that the drop is kept up with at the required range, and details are shown in Table 2.

2.2. Casting and Testing of Specimens. The ingredients are mixed in a dry state. Later, nanosilica with water is added to get the uniform scattering of nanoparticles. The mixed matrix was filled in three layers, and compaction was done with the vibrating table. Slump properties of the concrete matrix were studied to understand the influence of nanosilica inclusion in the slag concrete. The samples were covered and were kept at room temperature until the demolding period. The samples were then demolded after twenty-four hours. The curing process is done till the required period and tested at the expected age. Cube of size $100 \times 100 \times$ 100 mm were casted to determine the compressive strength of the samples at three, seven, twenty-eight, fifty-six, and ninety days. Cylinder specimens of size 150×300 mm were cast to find the split tensile strength of concrete. Rapid chloride penetration test was conducted on cylinders of size 100×50 mm, where the samples were placed in the cell, with liquid storage on every face. To perform the test, one cylinder was placed in the solution of sodium chloride with 3% concentration and the other with the solution of sodium hydroxide. The quality of electric current travelled through the concrete are measured by keeping potential variation of 60 V DC for 6 hours. Overall charges transferred (Coulomb) are closely connected to the specimen's chloride ion penetration. To perform the sorptivity test, $100 \times 100 \text{ mm}$ cubic samples set over the steel network in tub of water and bottom portion are submerged to five-millimeter depth. The other faces of the specimen are fixed such that it is saturated for 40 mm from the lower part such that progression of water is made from base surface.

3. Results and Discussions

3.1. Impact of Nanosilica on Strength Properties of Cement *Mortars.* From Figure 2, it is clear that the strength of the cement matrix with 2% nanosilica has higher strength than the control specimen. The improvement in three-day compressive strength was 26.88, 53.82, 81.54, 99.62, 96, and 85.52 percentage for N0.5, N1, N1.5, N2, N2.5, and N3 correspondingly than the control sample N0. Many outcomes have centered on the outstanding exposition in the premature strength. Moreover, the prime objective of pozzolanic material is strength advancement and decrease of pore size appropriation; based on this. The strength development is obtained up to 2% addition of nanosilica, which decreases the compressive strength [28]. The strength increase for the N2 mix is 22.9 and 14 percentages at the twenty-eight and ninety days correspondingly. In comparison, strength increases for the N3 mix diminished to 13.5 and 6.9 percentages at twenty-eight and ninety days. Samples with high nanosilica content experience excessive self-drying and

Duran anti-				Mix designation	1		
Properties	N0	N0.5	N1	N1.5	N2	N2.5	N3
Cement (kg/m ³)	518	514	510	508	505	503	500
Colloidal nanosilica	0	4	8	10	13	15	18
Fine aggregate (kg/m ³)	350	350	350	350	350	350	350
Water (kg/m ³)	150	150	150	150	150	150	150
Copper slag (kg/m ³)	240	240	240	240	240	240	240
Coarse aggregate (kg/m ³)	1130	1130	1130	1130	1130	1130	1130
Super plasticizer (percentage)	0.42	0.42	0.43	0.45	0.5	0.55	0.55

TABLE 2: Mix design properties.

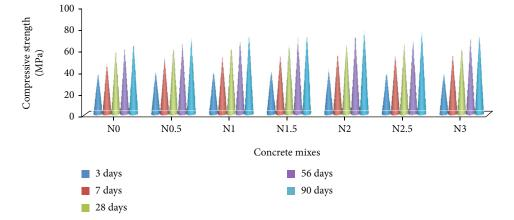


FIGURE 2: Impact of nanosilica on compressive strength properties of concrete containing copper slag.

breaking, and this can be by changing water and superplasticizer content [29–32]. Development in compressive strength by adding nanosilica came about because of both densification and filler impact of interfacial transition zone [33].

3.2. Impact of Nanosilica on Workability. Incorporating copper slag enhances workability because of its shiny surface, and less water absorption is shown in Figure 3. In any case, a higher level of copper slag incorporation brings bleeding due to the incorporation of nanosilica. Water particles are promptly drawn at nanosilica because of their elevated explicit surface region and larger reactivity. In this way, the consistency of the mix was expanded, bringing about a decline in usefulness upon the substitution of nanoparticles. To prevail over this problem, the quantity of superplasticizer was altered. Research on the impact of the substitution of nanosilica on cement concluded that incorporating nanomaterials to cementitious mixes decreases workability because of timely relations between the nanomaterials and cementitious matrix [34].

3.3. Impact of Nanosilica on Strength Properties of Concrete Containing Copper Slag. Results obtained from the samples are shown in Figures 4 and 5. Differences in compressive strength are noted because of the incorporation of nanosilica in slag concrete at 3, 7, 28, 56, and 90 days. The blends N0.5, N1, N1.5, N2, N2.5, and N3 improved compressive strength of 41.2, 57.5, 76.7, 90, 76.4, and 73.6 percentages corre-

spondingly as for the control mix. A similar pattern was seen on any remaining long periods. It was seen that the compressive strength upgraded up to two percentage of nanosilica substitution and afterwards declined to some extent. The more prominent utilization of calcium hydroxide is seen in the early ages because of the improved hydration. The outcome obtained is profitable for nanosilica substitution of two percentages by weight of cement. Hydration items fill the pores between the concrete in this manner, shortcutting the penetration of water to the unhydrated particles and bringing down the strength gain beyond two percentage substitution of nanosilica. It was found that the improvement in ninety-day compressive strength was 7.1, 12.8, 22.8, 27.9, 22.2, and 18.7 percentages for N0.5, N1, N1.5, N2, N2.5, and N3 mixes correspondingly compared to the control specimen. An increase in strength is recognized in the way that calcium hydroxide liberated during the process of hydration is used by nanosilica, bringing about higher strength at early ages. Additionally, the results of hydration fill the pores and make them denser. Mix N2 shows the greatest strength obtained at the entire period, and the proportion of addition in compressive strength concerning twenty-eight days was higher.

Figure 5 shows the difference of split tensile strength owing to the incorporation of nanosilica at entire ages. Samples of *N*0.5, *N*1, *N*1.5, *N*2, *N*2.5, and *N*3 increased 4.2, 9.9, 15.6, 17.8, 14.5, and 12.1 correspondingly by reference to the control sample at three days. Seven days, strength obtained

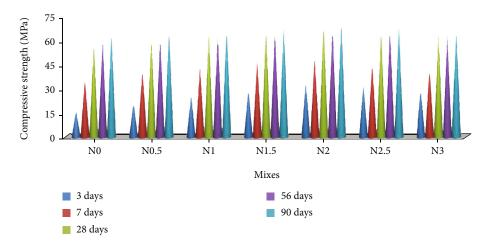


FIGURE 3: Impact of nanosilica on cement mortar strength.

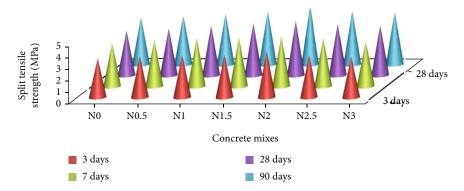


FIGURE 4: Impact of nanosilica on split tensile strength properties of concrete containing copper slag.

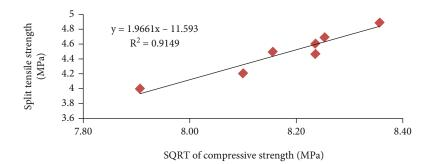


FIGURE 5: Relation between SQRT of compressive strength and splitting tensile strength.

was 4.8, 11.3, 17.3, 22.5, 19, and 15.4 percentages correspondingly for N0.5, N1, N1.5, N2, N2.5, and N3 compared with the control specimen. The improvement in strength was found to be 7.8 to 26.3 and 7.9 to 27.4 percentages for nanosilica mixes correspondingly than the control sample at twenty-eight and ninety days. This phenomenon is primarily due to a stronger attachment between the aggregate and cement matrix.

The reduction in mechanical properties with more prominent than two percentage of nanoparticle substitution is accredited to the explanation that the number of nanoparticles is larger. On this junction, nanosilica is a replacement material for cement utilized for filling the pores yet does not engage in the hydration cycle.

3.4. Impact of Nanosilica on Chloride Ion Penetration. The capacity of concrete to oppose the access of chloride particles is an important constraint in deciding the service life of steel in concrete in marine conditions. It is likewise critical to research the conduct of cement containing substitutions like copper slag concerning protection from chloride particle infiltration. The rapid chloride penetration results of

Parameters	Charge passed (Coulombs 28 days)	Chloride penetration	Charge passed (Coulombs 90 days)	Chloride penetration
<i>N</i> 0	1140	Low	1155	Low
N0.5	1138	Low	990	Extremely low
N1	1050	Low	920	Extremely low
N1.5	980	Extremely low	850	Extremely low
N2	820	Extremely low	702	Extremely low
N2.5	910	Extremely low	788	Extremely low
N3	955	Extremely low	824	Extremely low

TABLE 3: Impact of nanosilica on chloride penetration.

nanosilica with a forty percentage aggregate substitution by copper slag at twenty-eight and ninety days are shown in Table 3. It was noticed that every mix contained a small vulnerability towards chloride. Values of Coulombs were reduced by substituting nanosilica up to two percentages demonstrating that the concrete became denser-further addition of nanosilica results in small enhancement in Coulomb. The above perspective has been shown in the compressive strength result from which it very well may be presumed that concrete shows more protection from chloride ion penetration than different mixes. In this research, it was seen that concrete with nanosilica showed extremely low chloride particle penetration compared with other concretes. The decrease in chloride particle entrance might be because of the fuse of round particles like nanosilica and copper slag, which brought about the improvement of the molecule. Coulomb charges passed at ninety days are low compared to twenty-eight days due to dense microstructure.

3.5. Impact of Nanosilica on Sorptivity. The main strength of water suction is capillary pressure [35]. The sorptivity coefficient is a significant boundary to forecast the life of a structure [35]. Substitution of nanosilica quantity from zero to two percentages causes a reduction in the sorptivity esteem by 44.3 and 57.8 percentages at twenty-eight and ninety days correspondingly. Being extremely fine particles, nanomaterials fill up the pores in concrete, consequently decreasing the capillary pores.

4. Conclusions

Based on the experimental investigation on utilization of nanosilica in concrete with forty percentage of copper slag as fine aggregate substitutions, the following conclusions have arrived:

(i) As the quantity of nanosilica was raised to three percentages, the consistency was improved while the setting time was reduced because of the increased hydration rate. The nanosilica inclusion has increased the compressive strength of concrete containing forty percent copper slag as a weight fraction for fine aggregate compared to the control mix. The strength increment was observed up to two percent of nanosilica substitution, beyond which the strength decreases

- (ii) The highest strength properties were found in concrete containing copper slag in the samples containing two percentages of nanosilica. The above reaction brings about higher creation of calcium silicate hydrate gel. Further addition of nanosilica results in higher quantity than the amount of free lime and directly affects the pozzolanic activity. It very well may be acknowledged that the ideal nanosilica substitution is two percentage
- (iii) Rapid chloride penetration test containing nanosilica in concrete was exceptionally low at twentyeight and ninety days. The charges passed were not exactly aligned with the control specimens
- (iv) Sorptivity results of concrete containing nanosilica and copper slag decrease with an increment in nanosilica content because of the consolidated activity of pore filling impact. The highest decrease in sorptivity values was seen in mixes with two nanosilica percentages

Data Availability

The data used to support the findings of this study are included in the article.

Conflicts of Interest

The authors declare that there is no conflict of interest regarding the publication of this article.

References

- L. P. Singh, S. R. Karade, S. K. Bhattacharyya, M. M. Yousuf, and S. Ahalawat, "Beneficial role of nanosilica in cement based materials - a review," *Construction and Building Materials*, vol. 47, pp. 1069–1077, 2013.
- [2] M. H. Zhang and H. Li, "Pore structure and chloride permeability of concrete containing nano-particles for pavement," *Construction and Building Materials*, vol. 25, no. 2, pp. 608– 616, 2011.
- [3] S. Riahi and A. Nazari, "Compressive strength and abrasion resistance of concrete containing SiO2 and CuO nanoparticles

in different curing media," Science China Technological Sciences, vol. 54, no. 9, pp. 2349–2357, 2011.

- [4] H. Li, M. H. Zhang, and J. P. Ou, "Abrasion resistance of concrete containing nano-particles for pavement," *Wear*, vol. 260, no. 11-12, pp. 1262–1266, 2006.
- [5] A. Nazari and S. Riahi, "RETRACTED: The effects of SiO₂ nanoparticles on physical and mechanical properties of high strength compacting concrete," *Composites Part B:Engineering*, vol. 42, no. 3, pp. 570–578, 2011.
- [6] K. S. Ali, V. Mohanavel, M. Ravichandran, S. Arungalai Vendan, T. Sathish, and A. Karthick, "Microstructure and mechanical properties of friction stir welded SiC/TiB2 reinforced aluminum hybrid composites," *Silicon*, vol. 14, no. 7, pp. 3571–3581, 2022.
- [7] A. Nazari and S. Riahi, "RETRACTED: Splitting tensile strength of concrete using ground granulated blast furnace slag and SiO₂ nanoparticles as binder," *Energy and Buildings*, vol. 43, no. 4, pp. 864–872, 2011.
- [8] S. Kaliappan, R. Saravanakumar, A. Karthick et al., "Hourly and day ahead power prediction of building integrated semitransparent photovoltaic system," *International Journal* of *Photoenergy*, vol. 2021, Article ID 7894849, 8 pages, 2021.
- [9] M.-H. Zhang, J. Islam, and S. Peethamparan, "Use of nanosilica to increase early strength and reduce setting time of concretes with high volumes of slag," *Cement and Concrete Composites*, vol. 34, no. 5, pp. 650–662, 2012.
- [10] R. Naveenkumar, M. Ravichandran, V. Mohanavel et al., "Review on phase change materials for solar energy storage applications," *Environmental Science and Pollution Research*, pp. 1–42, 2021.
- [11] K. S. Elango, D. Vivek, G. Krishna Prakash, M. J. Paranidharan, S. Pradeep, and M. Prabhukesavaraj, "Strength and permeability studies on PPC binder pervious concrete using palm jaggery as an admixture," *Materials Today: Proceedings*, vol. 37, no. 2, pp. 2329–2333, 2021.
- [12] D. Vivek, K. S. Elango, R. Saravanakumar et al., "Effect of nano-silica in high performance concrete," *Materials Today: Proceedings*, vol. 37, no. 2, pp. 1226–1229, 2021.
- [13] A. Hmidet, U. Subramaniam, R. M. Elavarasan et al., "Design of efficient off-grid solar photovoltaic water pumping system based on improved fractional open circuit voltage MPPT technique," *International Journal of Photoenergy*, vol. 2021, Article ID 4925433, 18 pages, 2021.
- [14] M. Choolaei, A. M. Rashidi, M. Ardjmanda, A. Yadegari, and H. Soltanian, "The effect of nanosilica on the physical properties of oil well cement," *Materials Science and Engineering: A*, vol. 538, pp. 288–294, 2012.
- [15] V. Rajendran, H. Ramasubbu, K. Alagar, and V. K. Ramalingam, "Performance analysis of domestic solar air heating system using V-shaped baffles-an experimental study," *Proceedings of the Institution of Mechanical Engineers, Part E: Journal of Process Mechanical Engineering*, vol. 235, no. 5, pp. 1705–1717, 2021.
- [16] K. Sobolev, I. Flores, R. Hermosillo, and L. Torres-Martinez, "Nanomaterials andnanotechnology for high-performance cement composites," *Proceedings of ACI Session on Nanotechnology of Concrete: Recent Developments and Future Perspectives*, vol. 254, pp. 93–120, 2008.
- [17] L. Chen and D. Lin, "Applications of sewage sludge ash and nano-SiO₂ to manufacture tile as construction material," *Con-*

struction and Building Materials, vol. 23, no. 11, pp. 3312–3320, 2009.

- [18] F. Kontoleontos, P. E. Tsakiridis, A. Marinos, V. Kaloidas, and M. Katsioti, "Influence of colloidal nanosilica on ultrafine cement hydration: physicochemical and microstructural characterization," *Construction and Building Materials*, vol. 35, pp. 347–360, 2012.
- [19] Y. Qing, Z. Zenan, K. Deyu, and C. Rongshen, "Influence of nano-SiO₂ addition on properties of hardened cement paste as compared with silica fume," *Construction and Building Materials*, vol. 21, no. 3, pp. 539–545, 2007.
- [20] I. Campillo, J. S. Dolado, and A. Porro, High-performance nanostructured materials for construction, The Proceeding of the First International Symposium onNanotechnology in Construction (NICOM1), Scotland, UK, Paisley, 2007.
- [21] J. Sridhar and D. Vivek, "Influence of non-biodegradable wastes on mechanical properties of concrete – a neural network approach," in *IOP Conference Series: Materials Science and Engineering*, vol. 1025no. 1, p. 012007, Vizianagaram, India, November 2021.
- [22] K. S. Elango, R. Gopi, R. Saravanakumar, V. Rajeshkumar, D. Vivek, and S. V. Raman, "Properties of pervious concrete - a state of the art review," *Materials Today: Proceedings*, vol. 45, pp. 2422–2425, 2021.
- [23] F. Pacheco-Torgal and S. Jalali, "Nanotechnology: advantages and drawbacks in the field of construction and building materials," *Construction and Building Materials*, vol. 25, no. 2, pp. 582–590, 2011.
- [24] C. Shi and J. Qian, "High performance cementing materials from industrial slags – a review," *Resources, Conservation* and Recycling, vol. 29, no. 3, pp. 195–207, 2000.
- [25] P. Jaishankar and D. Vivek, "Behaviour of nano silica in tension zone of highperformance concrete beams," in *IOP Conference Series: Earth and Environmental Science*, vol. 80, p. 01202, Tirumalaisamudram, Thanjavur, India, March 2017.
- [26] S. Venkat Raman, S. Elavarasan, K. S. Elango et al., "Comparative study on axial compressive behaviour of CFST and externally wrapped CFRP columns," in *IOP Conference Series: Materials Science and Engineering*, vol. 1145no. 1, p. 012015, Coimbatore, India, March 2021.
- [27] C. Rajendra Prasath, D. Vivek, K. S. Elango, and R. Dharmaraj, "Experimental investigations on flexural behaviour of self compacting concrete beam with silica fume," in *IOP Conference Series: Materials Science and Engineering*, vol. 1145no. 1, p. 012101, Coimbatore, India, March 2021.
- [28] D. Vivek, J. Sridhar, K. S. Elango et al., "Axial compressive behaviour of concrete filled steel tubular column," in *IOP Conference Series: Materials Science and Engineering*, vol. 1145no. 1, p. 012017, Coimbatore, India, 2021.
- [29] C. Shi, C. Meyer, and A. Behnood, "Utilization of copper slag in cement and concrete," *Resources, Conservation and Recycling*, vol. 52, no. 10, pp. 1115–1120, 2008.
- [30] K. S. Elango, R. Gopi, C. Jayaguru, D. Vivek, R. Saravanakumar, and V. Rajeshkumar, "Experimental investigation on concrete beams reinforced with basalt fiber reinforced polymer bars," *Materials Today: Proceedings*, vol. 45, pp. 2426–2429, 2021.
- [31] K. S. Elango, P. R. Remya, D. Vivek, R. Gopi, V. Rajeshkumar, and R. Saravanakumar, "Strength and durability studies on ficus exasperata leaf ash concrete," *Materials Today: Proceedings*, vol. 37, no. 2, pp. 999–1002, 2021.

- [32] G. Miruthun, D. Vivek, P. R. Remya, K. S. Elango, R. Saravanakumar, and S. Venkatraman, "Experimental investigation on strengthening of reinforced concrete beams using GFRP laminates," *Materials Today: Proceedings*, vol. 37, no. 2, pp. 2744–2748, 2021.
- [33] K. S. Al-Jabri, M. Al-Jabri, S. K. Al-Oraimi, and A. H. Al-Saidy, "Copper slag as sand replacement for high performance concrete," *Cement and Concrete Composites*, vol. 31, no. 7, pp. 483–488, 2009.
- [34] S. Caliskan and A. Behnood, "Recycling copper slag as coarse aggregate: hardenedproperties of concrete," in *Proceedings of Seventh International Conference onConcrete Technology in Developing Countries*, pp. 91–98, Kuala Lumpur, Malaysia, 2004.
- [35] V. Rajeshkumar, K. S. Elango, D. Vivek, S. Anandaraj, C. Vinodhini, and P. Kamalakannan, "Experimental investigation of organic waste ash in concrete," in *IOP Conference Series: Materials Science and Engineering*, vol. 1145no. 1, p. 012018, Coimbatore, India, March 2021.