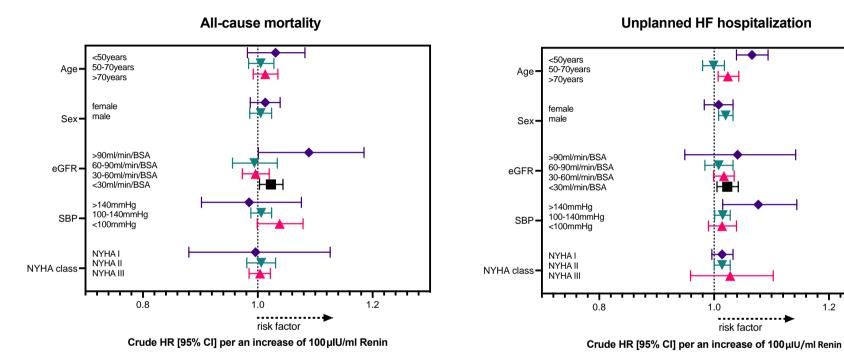
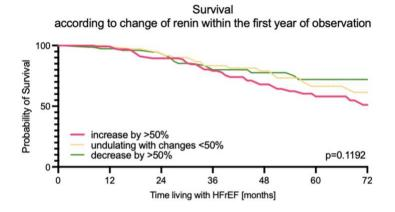
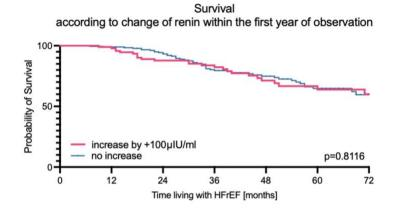
## **Supplemental Files:**

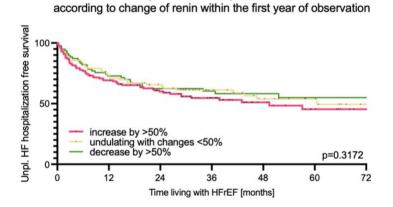
Supplementary Figure 1. Subgroup analysis of baseline renin with all-cause mortality and unplanned HF hospitalizations. Crude HR with 95% CI are presented for subgroups of age, sex, eGFR, systolic blood pressure (SBP) and NYHA functional class.



Supplementary Figure 2. Comparison of survival and unplanned HF hospitalization free survival of patients grouped by <50%, >50% and +-50% of change in renin concentration at 1-year compared to baseline and grouped by renin elevation of more than 100µIU/mI. The difference between groups was assessed by the log-rank test.







Unplanned HF hospitalizations

